ENTSO-E Overview of transmission tariffs in Europe: Synthesis 2011

May 2011



Reliable Sustainable Connected



This study was undertaken by the ENTSO-E Working Group Economic Framework:

Drafting team: Mauricio Remacha (Coordinator, Spain), Andrzej Bartosik (Poland), Oliver John (Germany).

Fonck Pascale (Convenor, Belgium), Bruno De Wachter (Secretary, Belgium), Pavel Šolc (Czech Republic), Nadja Ballauf (Germany), Peter Scheerer (Germany), Steffen Hofer (Germany), Jerome Dejaegher (France), Steffen Østermark (Denmark), Marilena Petraglia (Italy), Mirela Dutoiu (Romania), Maria José Clara (Portugal), Efthimia Chassioti (Greece), Zsuzsanna Hodi (Hungary), Mark Needham (Ireland), Roberts Hedd (Great Britain), Andreas Schreiber (Switzerland), Alexander Meinhart (Austria), Jukka Metsala (Finland), Vincenc Kozar (Slovenia), Anders Larsson (Sweden), Antons Kutjuns (Latvia), Giedrus Radvila (Lithuania), Peep Soone (Estonia), Steinar Aksnes (Norway), Oscar Tessensohn (Netherlands), Hristo Boyadzhiev (Bulgaria), Jan Orac (Slovak Republic), Roby Gengler (Luxemburg), Igor Jurisevic (Serbia), Aleksandar Milisa (Bosnia and Herzegovina), Izabela Netkova (FYROM), Kristina Mravak Knezić (Croatia), Mark Copley (ENTSO-E).

Important notice

This document is intended to provide a basic representation of electricity transmission tariffs in Europe. This representation is based on several selections and conventions, highlighted in the scope of this document, and on the information provided by the individual Transmission System Operators.

Acknowledging the fact that different schemes to set electricity transmission tariffs are applied in Europe, the reader is invited to refer to these differences when comparing the positions of transmission tariffs in different countries.

The report is based on publically available data. ENTSO-E provides this information to enhance understanding. If errors are brought to our attention, we will try to correct them. However, ENTSO-E, ENTSO-E members and ENTSO-E representatives accept no responsibility or liability whatsoever relating to the use of information presented in this report.



Table of contents

Background4
Methods and hypotheses chosen for ENTSO-E overview5
Main characteristics of the TSO tariffs in Europe6
Comparison of transmission tariffs: sum of generation and load fees7
Costs included in the comparison transmission tariffs9
Comparison of transmission tariffs: split between components related to TSO activities and other regulatory charges11
Energy-related components and power-related components in the transmission tariff
Range of G components paid in 2011 by producers across Europe13
Range of L components paid in 2011 by load across Europe14
Comparison of transmission tariffs G+ L: impact of utilisation time15
Comparison of transmission tariffs G+ L: impact of location16
Components of transmission tariffs17
Transmission tariffs evolution only TSO costs19
Transmission tariffs evolution including non TSO costs21
Appendices22
Appendix 1: Voltage level operated by TSO23
Appendix 2: Comparison of network losses24
Appendix 3: Comparison of system services25
Appendix 4: Definition of the tariff areas in countries with generation/consumption geographic zonal differentiation (i)
Appendix 5: Other regulatory charges not directly related to TSO activities
Appendix 6: First connection charges
Appendix 7: Special tariffs32
Appendix 8: Treatment Final Customers vs Distribution System Operators
Appendix 9: Reactive Energy37
Glossary of terms41



- □ Transmission tariffs are one of the key elements of the International Electricity Market. There is no single "right solution" for recovering costs. Different methods will have to work side-by-side for the time being. Experience will then determine the possible degree of harmonization of the underlining principles for setting transmission charges to be achieved in the future.
- This report contains a comparative overview of 2011 transmission tariffs for 32 European countries in order to understand the components of the transmission tariffs and other regulatory charges recovered or invoiced by TSOs, but not directly related to TSOs' activities.
- In order to be comparable, as far as possible, the tariffs taken into account cover all of the energy transmission charges, meaning that it includes not only components related to TSO activities but also other regulatory charges not directly related to transmission costs which are covered through different mechanisms in each country. The components taken into account are:
 - infrastructure charges (operation and capital),
 - loss compensation costs,
 - internal congestion costs (but no costs of auctions or market splitting),
 - costs of supply of system services,
 - costs of system balancing,
 - other regulatory charges e.g. stranded costs, incentives for renewable,... if any.
- It must be noted that only one aspect of the regulation (tariff) is covered and the ENTSO-E overview does not take into account the differences between countries in areas such as quality of service, main technical characteristics and environment of the networks are concerned (e.g. consumption density, generation location,..).



Methods and hypotheses chosen for ENTSO-E overview

- □ Taking into account the «whole» of the tariff: adding, if necessary, both the invoices applied to the load (L) and to the generation (G), assuming they produce and consume the energy they had in their programs (without individual deviations).
- □ Voltage levels :
 - voltage levels of the transmission networks vary across Europe, in particular the lowest voltage level which is classified as transmission network varies largely (see Appendix 1: Voltage level operated by TSO)
 - to deal with this circumstance, two main cases are taken:
 - the producer and consumer are both connected to the EHV (Extra High Voltage) network (400 kV- 220 kV)
 - because in some countries transmission tariffs are applied to the HV (High Voltage) voltage range 150-50 kV or because no load is connected to EHV network, tariffs for these voltages have been compared for these countries too.
 - □ For the comparison of transmission tariffs, the following **base case** is taken into account:
 - 5000 h utilization time that includes day hours of working days
 - the typical load considered is eligible and has a maximum power demand of 40 MW when it is connected at EHV and a maximum power demand of 10 MW when it is connected at HV
 - for countries with location signals, an average value has been taken.
- In addition to the base case, some examples are calculated in order to take into account the variation of tariffs according to:
 - the location of the generation and load (south or north of the country, same area / differentiated area)
 - the load's utilization time (the load is considered to first consume during day hours)
- □ There are some countries in which certain elements of the transmission tariffs are set and settled on an ex-post basis. In these cases it is not possible to provide exact ex ante figures for the 2011 charges. Hence, 2011 figures or best estimates are provided in such instances. The detailed notes in the text contain further explanations of the subject.



	Sharing of operator		Price	signal	Are losses included in the	Are system services
	Generation	Load	Seasonal / time-of-day (1)	Location	tariffs charged by TSO?	included in the tariffs charged by TSO?
Austria	15%	85%	-	-	Yes	Through a specific component to generators
Belgium	0%	100%	ххх	-	Not included for grid >=150 kV	Tariff for ancillary services
Bosnia and Herzegovina	0%	100%	-	-	No	No
Bulgaria	0%	100%	-	-	Yes	Yes
Croatia	0%	100%	x	-	Yes	Yes
Czech Republic	0%	100%	-	-	Yes	Yes
Denmark	4%	96%	-	-	Yes	Yes
Estonia	0%	100%	x	-	Yes	Yes
Finland	11%	89%	x	-	Yes	Yes
France	2%	98%	-	-	Yes	Yes
Germany	0%	100%	-	-	Yes	Yes
Great Britain	27% TNUoSTariff (2) 50% BSUoSTariff (2)	73% TNUo S Tariff 50% BSUo S Tariff	xx	TNUoS - locational; BSUoS - non-locational	No, recovered in the energy market	Included in BSUoS Tariff
Greece	0 % Use of system 0 % Uplift charges	100 % Use of system 100 % Uplift charges	x	-	No, recovered in the energy market	Included in Uplift charges
Hungary	0%	100%	-	-	Yes	Tariff for ancillary services
Ireland	25%	75%	-	Generation only	No, recovered in the energy market	Yes
Italy	0%	100%	-	-	No, recovered in the energy market	Yes
Latvia	0%	100%			Yes	Yes
Lithuania	0%	100%	-	-	Yes	Yes
Luxembourg	0%	100%	-	-	Yes	Yes
FYROM	0%	100%	-	-	Yes	Yes
Netherlands	0%	100%	-	-	Yes	Tariff for ancillary services
Northern Ireland	25%	75%	XXX	-	No	Tariff for ancillary services
Norway	35%	65%	XXX (via losses)	Location	Yes	Yes
Poland	0,60%	99.4%	-	-	Yes	Yes
Portugal	0%	100%	хх	-	No, included in energy price	No, included in energy price
Romania	20,69% use of system 0% system	79,31% use of system 100% systems	-	6 G zones =6 G tariffs values 8 L zones =8 L	Yes	Tariff for ancillary services
	services	services				
Serbia	0%	100%	х	-	Yes	Yes
Slovak Rep.	0%	100%	-	-	Through a specific fee	Through a specific fee
Slovenia	0%	100%	XX	-	Yes	Tariff for ancillary services
Spain	6%	94%	XXX	-	No, included in energy price	No, included in energy price
Sweden	25%	75%	-	Location	Yes	Yes
Switzerland	0%	100%	-	-	By a separate tariff for losses	By separate tariffs for ancillary services

Main characteristics of the TSO tariffs in Europe

Remarks:

(1) The "X" indicates time differentiation. With one "X", there is only one time differentiation ("daynight", "summer-winter" or another one). With two "X" (or more), there are two (or more) time differentiations.

(2) TNUoS: Transmission Network Use of System; BSUoS=Balancing Services Use of System



Euro per MWh 20 15 10 5 Croatia France Grecce Slovenia Great Britain Ireland Italy Latvia Poland Portugal Serbia Denmark Estonia Finland Germany Luxembourg Vorthern Ireland Norway Spain Bulgaria Czech Republic Hungary FYROM slovak Rep Austria **Belgium** and Herz. Lithuania Vetherlands Romania Sweden witzerland Bosnia 400-380 kV 220-150 kV 132-50 kV

Comparison of transmission tariffs: sum of generation and load fees

Remarks:

- In this chart three voltage ranges are taken (see Methods and hypotheses chosen for ENTSO-E overview on page 5).
- For those countries where more than one transmission tariff is applied for the different transmission voltage levels, one different bar for each tariff applied to the corresponding voltage level is represented.
- The example taken for this comparison is the base case (see Methods and hypotheses chosen for ENTSO-E overview on page 5).
- The charges taken into consideration for this comparison are included in the table on page 9.
- Other regulatory charges are included.
- Those countries for which certain elements of the 2011 transmission tariffs are estimations are marked in red colour.

- Austria: L includes the usage of the grid. G however includes secondary control these are quite different components which should be considered separately.
- Belgium: The cost of losses has been added, but is not included in the TSO-tariffs for users connected at EHV.
- Bosnia and Herzegovina: In Bosnia and Herzegovina there are two separate companies: NOS BiH (responsible for the system operation - ISO) and Elektroprenos BiH (owner of transmission grid - Transco). In this report synthetic tariff of TSO (just for comparison purpose) are sum of ISO and Transco tariff. System services and losses not purchased by the ISO and it is not included in synthetic TSO tariff. Cost for those services are part of end user price and suppliers pays it directly to the providers of ancillary services.
- Bulgaria: The Bulgarian TSO is not the owner of the grid and the transmission tariff is divided into two components: tariff 1 for "access to the grid" that has to be paid to ESO and tariff 2 for "transmission" that has to be paid to NEK in its capacity of Transmission Company and owner of the transmission assets. The service "Operation of the Transmission network" is performed by ESO on the basis of a service contract with NEK. The figures comprise both tariffs.
- Denmark: non-TSO part of the tariff in 2011 is estimation.
- Germany: weighted average of the TSOs operating in Germany, KWK-G surcharge (combined cycle co-generation) not included.
- Greece: The 2011 tariffs have been estimated because the System Services part has components (for example the cost recovery, reserves) that are calculated ex post. The estimation of these values was based on the 2010 values. Transmission losses are paid by



those who inject energy in the transmission system (generators and importers), however an estimated cost has been included here for comparison purposes. The purchasers pay just the adjustment for losses.

- France: Charge corresponding to the "220-150" voltage level (highest voltage level with statistically representative data). Provisional figures, subject to annual re-evaluation
- Ireland: transmission losses are accounted for in the market however purely for comparison purposes an estimated charge has been included in these figures.
- Italy: The unitary price of "System services" includes some pass through components (some of which are calculate ex post and other ones calculated ex ante) and the component to remunerate Terna for dispatching activities (DIS) as better explained in remarks to table "Components of transmission tariffs". For the year 2011 an estimated value of the pass through components calculated ex post has been provided.
- Latvia: for 330kV transmission network (Latvia does not have 400kV networks).
- Northern Ireland: transmission losses are accounted for in the market however purely for comparison purposes an estimate is included
- Norway: It is very difficult to give numbers of the Norwegian tariffs in advance. The tariff depend on both the actual price (vary on a daily basis) and the actual marginal loss rates (varies every week through the year), and of course on the volume produced/consumed and volume of import/export. For more information, please follow this link: www.statnett.no/en/. The numbers given are based on estimations and must be handled with care. The actual numbers will be different than the figures provided. The exchange rate used is the official rate of 31th of December 2010. Norwegian Main Grid tariffs are independent of voltage level and utilization time.
- Romania: For 2011 it is estimation for losses data and the rate of exchange.
- Spain: System services and losses are not included in the transmission tariff as they are recovered in the energy price in the market. They have been included only for comparison purposes. Data for system services and losses are the same as in 2010 because estimation is not available. The access tariff taken approved for the first three months of 2011.
- Sweden: for 2011 the following rough assumptions have been made:
 - Energy: Transmission, production, consumption and losses are 2010 figures.
 - All economic figures are based on forecasts.
 - Exchange rate of 2010-12-31.
- Switzerland:
 - 400-380 kV: Example of an end user with a flat power demand of 40 MW and one connection point; reactive energy within the tolerance range; including cost-covering feed-in remuneration fee
 - 220 -150 kV Example of an end user with a flat power demand of 10 MW and one connection point; reactive energy within the tolerance range; including cost-covering feed-in remuneration fee
 - The applied exchange rate is 1.2504 CHF/EUR (31.12.2010)



Costs included in the comparison transmission tariffs

	OPEX						System	services				CAP	EX	
	except													
	system-									Voltage				
	services,						Internal	Congestion		Control			Return on	
	losses	Losses	ITC	Primary	Secondary	Tertiary	Congestion	management on	Black	Reactive	System		capital	
	and ITC	cost	cost/revenue	reserve	reserve	reserve	management	interconnections	-Start	Power	Balancing		invested	Other
Austria	С	С	C/B	N	С	N	С	C/B	С	С	N	С	С	N
Belgium	С	С	C/B	С	C/B	C/B	С	C/B	С	С	N	С	С	Y
Bosnia & Herzegovina	С	С	C/B	С	С	С	N	C/B	С	С	N	С	С	N
Bulgaria	С	С	С	C (capacity	C (capacity)	C (capacity)	N	С	С	С	N	С	С	N
Croatia	С	С	N	С	С	С	С	С	С	С	C/B	С	С	С
Czech Rep.	С	С	C/B	С	С	С	С	С	С	С	N	С	С	С
Denmark	С	С	C/B	С	С	С	C/B	C/B	С	С	C/B	С	С	C/B
Estonia	С	С	С	N	N	С	С	С	С	С	N	С	С	N
Finland	С	С	С	N	N	С	С	С	С	С	N	С	С	С
France	С	С	С	С	С	N	С	N	С	С	N	С	С	С
Germany	С	С	C/B	С	С	С	С	C/B	С	С	N	С	С	С
Great Britain	С	N	N	С	С	С	С	С	С	С	С	С	С	N
Greece	С	С	N	С	С	N	N	С	N	N	N	С	С	С
Hungary	С	С	C/B	С	С	С	С	C/B	С	С	C/B	С	С	N
Ireland	С	N	N	С	С	С	N	N	С	С	N	С	С	N
Italy	С	С	С	С	С	С	С	N	С	С	С	С	С	N
Latvia	С	С	С	С	С	С	N	N	N	С	N	С	С	N
Lithuania	C/B	С	C/B	N	С	С	N	N	С	C/B	N	С	С	N
Luxembourg	С	С	C/B	С	С	С	С	С	С	С	С	С	С	N
FYROM	С	C/B	С	N	С	С	N	С	С	N	N	С	С	N
Netherlands	С	С	C/B	N	C/B	C/B	C/B	N	С	С	С	С	С	N
Northern Ireland	С	N	N	С	С	С	N	N	С	С	N	CAPEX	С	N
Norway	С	С	С	С	N	N	С	С	N	N	N	С	С	N
Poland	C	C	C	C	С	С	C	N	С	С	С	C	C	C*
Portugal	C	C	C/B	C/B	C/B	C/B	N	N	C/B	C/B	N	C	C	C
Romania	C	C	C/B	N	С	С	С	C/B	С	C	N	C	C	C
Serbia	С	С	C/B	С	С	С	C	C/B	C	C	С	C	C	N
Slovak Rep	C	C	C/B	C	C	C	N	N	c	C	N	C	c	N
Slovenia	C/B	C	C/B	N	c	c	C	C/B	c	C	N	C/B	C/B	C/B
Spain	C	C	C	С	c	C	c	C	č	C	C	C	C	C
Sweden	c	c	C/B	N	N	C (2/5)	c	C/B	c	C C	N	c	c	N
Switzerland	c	C/B	C	C/B	C/B	C/B	C/B	C/B	C/B	C/B	N	c	c	C ¹

Where:

- o C if costs are covered by the transmission invoice
- C/B if costs less benefits are covered by the transmission invoice (C/B indicates whether certain costs covered by the tariff are also compensated by revenues. Intuitive examples are ITC, congestion costs and balancing. For instance if congestion rents are deducted from congestion costs, then the residual amount to be covered by tariffs is obtained. In this case the corresponding entry in the matrix would be C/B and not only C)
- $_{\odot}$ N if the costs are not included in the transmission invoice

Remarks:

- This table contains an indication of different costs covered by charges that have been included in the calculation of the price used for the comparison. Some of these charges may not be included in the TSO transmission tariff.

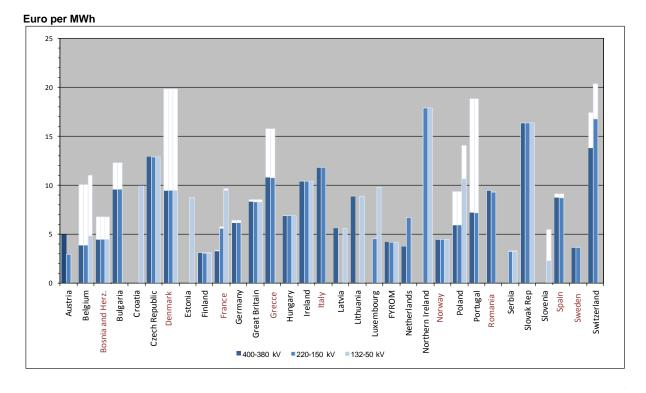
- Austria:
 - Primary Reserve: According to the Austrian legal framework every generator with a max. capacity > 5 MW has to provide primary reserve.
 - System Balancing and Tertiary Reserve: The difference between the two expressions "tertiary reserve" and "balancing energy" is specific to the Austrian system. The TSO has nothing to do with the settlement of the system balancing.
- Bosnia and Herzegovina: The synthetic price for transmission system operation includes: Transco tariff (cost related to the maintenance of transmission grid), ISO tariff (cost related to the ISO operation), system service cost (the end users pay directly to the providers of ancillary services), cover of energy of losses (the end users pay directly to the providers of ancillary services
- Bulgaria: Primary, Secondary and Tertiary reserves only include cost for capacity.
- Germany: Secondary reserve and Tertiary reserve cover costs for capacity only.



- Hungary:
 - Total congestion rents on inter-connections are taken into account by regulatory authorities when approving the methodology for calculating network tariffs for the OPEX of system operation - not system-services - similar to ITC. This revenue always reduces the next year's tariff.
 - The difference between the realized and planned (at the tariff determination) profit of the system balancing reduces/increases the next second year's tariff for ancillary services.
- Nordic countries: "Secondary reserve" does not exist in the Nordic countries, with the exception of Denmark West, which is connected to the continental system
- Poland: Stranded costs i.e. cost resulting from compensations paid to energy producers for dissolving (early termination) long term energy sales contracts concluded in the past with a single buyer company. The long term contracts obliged energy producers to modernize their production units, adjusting them to environmental standards. Those costs are recovered by a transitory charge in the Tariff.
- Portugal: Losses costs and system-services costs are not recovered by a regulated tariff they are recovered in the energy.
- Spain: System services and losses are not included in the transmission tariff as they are recovered in the energy price in the market. They have been included only for comparison purposes.
- Switzerland:
 - (1)Cost-covering feed-in remuneration fee



Comparison of transmission tariffs: split between components related to TSO activities and other regulatory charges



Costs related to TSO activities: infrastructure (capital and all operation charges), losses, system services, congestion.

Other regulatory charges not directly related to TSO activities: stranded costs, public interest contribution, renewable energy and other. Detailed in appendix 5.

Remarks:

- In this chart three voltage ranges are taken into consideration (see Methods and hypotheses chosen for ENTSO-E overview on page 5).
- For those countries where more than one transmission tariff is applied for the different transmission voltage levels, it results in one different bar for each tariff applied to the corresponding voltage level.
- The example taken for this comparison is the base case (see Methods and hypotheses chosen for ENTSO-E overview on page 5).
- Those countries for which certain elements of the 2011 transmission tariffs are estimations are marked in red color.



Energy-related components and power-related components in the transmission tariff

	Power part	Energy next		Power part
	16%	Energy part 84%		65%
Istria	10%	0478	Latvia	0378
	19%	81%		40%
elgium			Lithuania	
0	35%	65%		45%
osnia Erzegovina			Luxembourg	
-	0%	100%	-	0%
ulgaria			FYROM	
	23%	77%		70%
oatia			Netherlands	
	42%	58%		39%
ech Republic			Northern Ireland	
	0%	100%		62%
nmark			Norway	
	0%	100%		68%
onia			Poland	
	0%	100%		29%
land			Portugal	
	38%	62%		0%
nce			Romania	
	79%	21%	a	37%
rmany			Serbia	
	67%	33%	Olavala Damakila	30%
eat Britain	000/	070/	Slovak Republic	
ece	33%	67%	Slovenia	82%
eece	0%	100%	Slovenia	48%
00011	0%	100%	Spain	48%
ngary	31%	69%	Spain	23%
and	J170	03%	Switzerland	23%
	0%	100%	Switzenanu	59%
ly	J /0	10070	Sweden	0070
3			Oweden	

Remarks:

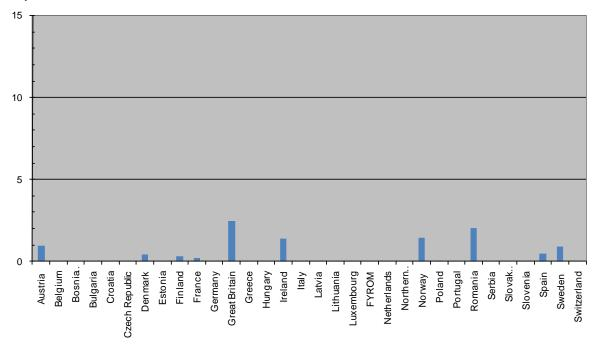
- The example taken for this comparison is the base case (see Methods and hypotheses chosen for ENTSO-E overview on page 5).
- For any transmission system user connected to the highest voltage level in each country.
- The values have been rounded.

- Bosnia and Herzegovina: The above ratio apply only for Transco tariff (cost related to the maintenance of transmission grid)
- Belgium: the cost of losses has been added, but is not included in the TSO-tariffs for users connected at EHV.
- Germany: weighted average, KWK-G surcharge (combined cycle co-generation) not included.
- Poland: Values given include other burdens, i.e. not only TSO related costs. The share without other burdens would be respectively 50,5 % (power) and 49.5% (energy).
- Spain: percentages corresponding only to access tariffs without losses and system services.
- Switzerland: The fix part of the tariff for this example with one connection point represents 6%.



Range of G components paid in 2011 by producers across Europe

Euro per MWh

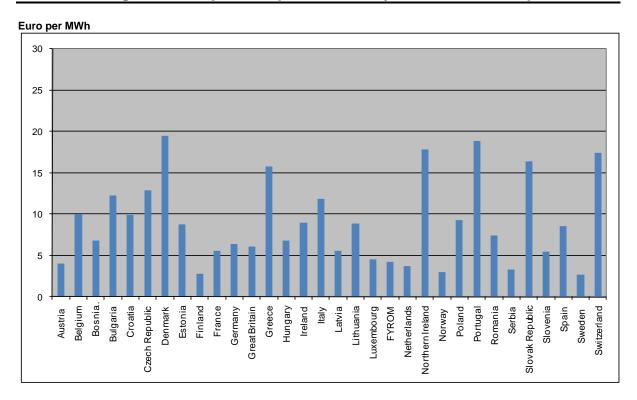


Remarks:

- The example taken for this comparison is the base case (see Methods and hypotheses chosen for ENTSO-E overview on page 5).
- For any transmission system user connected to the highest voltage level in each country.

- Great Britain: Generation tariffs range from 25.59 €/kW in West Scotland to -7.20 €/kW in Central London. The average weighted TNUoS generation tariff is around 4.56 €/kW. The contribution from BSUoS charges has not been included.
- Norway: based on estimations.
- Spain: a new G charge of 0,5 €/MWh has been established by the Regulator since 1st of January 2011.





Range of L components paid in 2011 by load across Europe

Remarks:

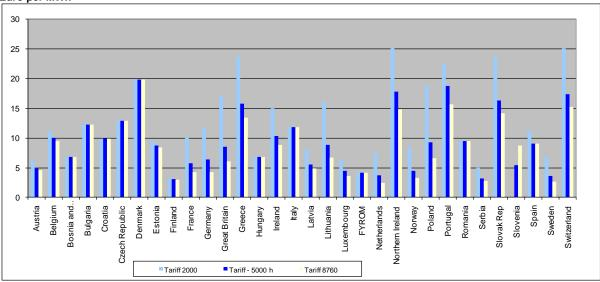
- The example taken for this comparison is the base case (see Methods and hypotheses chosen for ENTSO-E overview on page 5).
- For any transmission system user connected to the highest voltage level in each country.
- Other regulatory charges are included

- Great Britain: Demand tariffs range from 6.59 €/kW in the North Scotland to 30.05 €/kW in the Central London zone. The weighted average TNUoS demand tariff is around 23.50 €/kW. The contribution from BSUoS charges has not been included.
- France: Charges corresponding to the "220-150" voltage level (highest voltage level with statistically representative data).
- Greece: The 2011 tariffs have been estimated because the System Services part has components (for example the cost recovery, reserves) that are calculated ex post. The estimation of these values was based on the 2010 values. Transmission losses are paid by those who inject energy in the transmission system (generators and importers), however an estimated cost has been included here for comparison purposes.
- Italy: This figure includes the component to remunerate Terna for dispatching activities and an estimation for the year 2011 of the most relevant components of system services which are invoiced ex post as better explained in Country remarks at page 18.
- Norway: based on estimations.
- Spain: System services and losses are not included in the transmission tariff as they are recovered in the energy price in the market. They have been included only for comparison purposes. Data for system services and losses are the same as in 2010 because estimation is not available. The access tariff taken approved for the first three months of 2011.



Comparison of transmission tariffs G+ L: impact of utilisation time



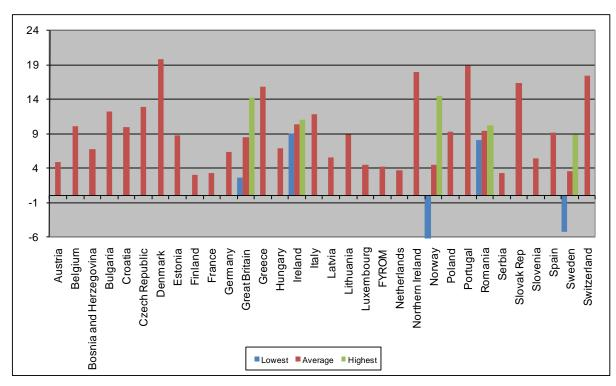


Remarks:

- The example taken for this comparison is the base case (see Methods and hypotheses chosen for ENTSO-E overview on page 5) but taking into account the effect of the utilization time.
- For any transmission system user connected to the highest voltage level in each country.
- Other regulatory charges are included.

- Estonia: Seasonal tariff only for 110 kV
- Greece: The 2011 tariffs have been estimated because the System Services part has components (for example the cost recovery, reserves) that are calculated ex post. The estimation of these values was based on the 2010 values.
- Italy: This figure includes the component to remunerate Terna for dispatching activities and an estimation for the year 2011 of the most relevant components of system services which are invoiced ex post as better explained in Country remarks at page 18.
- Norway: based on estimations.
- Spain: System services and losses are not included in the transmission tariff as they are recovered in the energy price in the market. They have been included only for comparison purposes. Data for system services and losses are the same as in 2010 because estimation is not available. The access tariff taken approved for the first three months of 2011.





Comparison of transmission tariffs G+ L: impact of location

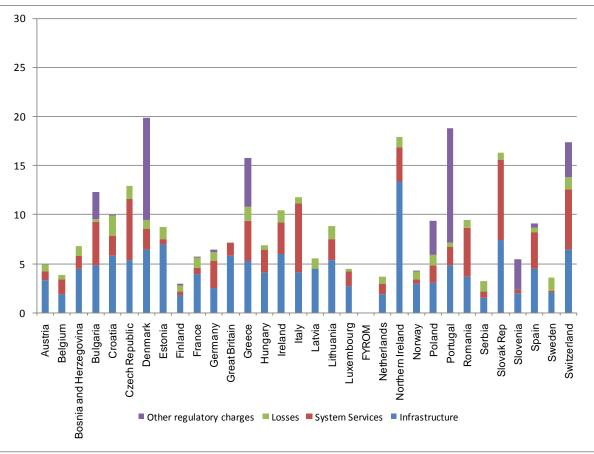
Euro per MWh

Remarks:

- The example taken for this comparison is the base case (see Methods and hypotheses chosen for ENTSO-E overview on page 5).
- For any transmission system user connected to the highest voltage level in each country.
- Other regulatory charges are included
- See also Appendix 4. Definition of the tariff areas in countries with generation/consumption geographic zonal differentiation.

- Greece: The 2011 tariffs have been estimated because the System Services part has components (for example the cost recovery, reserves) that are calculated ex post. The estimation of these values was based on the 2010 values.
- Italy: This figure includes the component to remunerate Terna for dispatching activities and an estimation for the year 2011 of the most relevant components of system services which are invoiced ex post as better explained in Country remarks at page 18.
- Norway: based on estimations.
- Spain: Data for system services and losses are the same as in 2010 because estimation is not available. The access tariff taken approved for the first three months of 2011.





Components of transmission tariffs

Euro per MWh

Remarks:

- The figures in the chart are estimates of the value of each final price component.
- The base case is taken (see Methods and hypotheses chosen for ENTSO-E overview on page 5).
- System services include system balancing where it applies.
- For any transmission system user connected to the highest voltage level in each country.

- Bosnia and Herzegovina: Infrastructure cost (Transco tariff), System services (ISO tariff and cost of system services), Losses (cost of losses)
- For Netherlands and Czech Rep., the price of losses is not public so the value taken is an average within the range in which it is included (see Appendix 2: Comparison of network losses)
- France: there is no specific allocation of system services or losses cost to any specific tariff, the values here are purely indicative.
- Great Britain: data for losses are not available.
- Greece: The 2011 tariffs have been estimated because the System Services part has components (for example the cost recovery, reserves) that are calculated ex post. The estimation of these values was based on the 2010 values. Transmission losses are paid by those who inject energy in the transmission system (generators and importers), however an estimated cost has been included here for comparison purposes.
- Hungary: Losses are part of transmission system operation tariff. It is set in the justified cost of losses by the Regulator in the yearly tariff.



- Netherlands: the cost of losses is part of the transmission tariff so the value of the chart is only estimation.
- Ireland: transmission losses are accounted for in the market however an estimated cost has been included here purely for comparison purposes.
- Italy:
 - A. "System Services" includes the following items that are pass-through components.
 - UPLIFT: charge for provision of dispatching service.
 - UESS: charge paid to must run Production Units
 - INT: charge paid to final clients which provide service of load interruption
 - CD: charge paid to Production Units for availability of production power.

Whereas

DIS is the component to remunerate Terna for dispatching activities equal to 0,308 €/MWh.

Note that items listed in points 1 and 2 are calculated ex post then an estimated value has been provided for the year 2011.

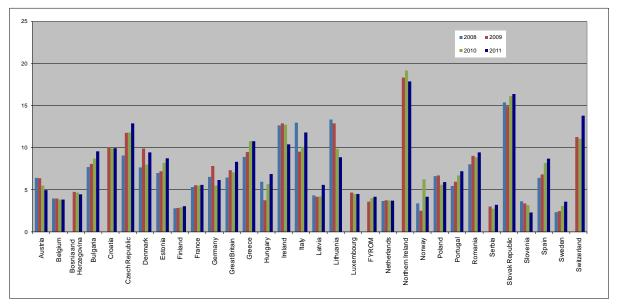
- B. Cost of losses for the year 2011 is estimated on the basis of the average electricity price of the first half of the year 2011
- FYROM: the splitting of the total invoice is not available.
- Spain: System services and losses are not included in the transmission tariff as they are recovered in the energy price in the market. They have been included only for comparison purposes. Data for system services and losses are the same as that in 2010 because any estimation is not available. The access tariff taken approved for the first three months of 2011.
- Slovenia: losses included in the transmission fee, no splitting available
- Switzerland:
 - System services: cover general ancillary services and part(without loss compensation) of individual ancillary services
 - o Other costs: Cost-covering feed-in remuneration fee



Transmission tariffs evolution only TSO costs

Euro per MWh

Constant Euros of 2010



Remarks:

- The base case is taken (see Methods and hypotheses chosen for ENTSO-E overview on page 5).

- Prices updated to € 2010 (31st December).
- CPI used for each country is the published in Eurostat.
- For countries not in the Euro zone the exchange rate to € in December 31st 2010 is used.
- For any transmission system user connected to the highest voltage level in each country.

Country remarks:

- Denmark:
 - Danish transmission tariffs are based on estimated (budget) costs and revenues.
 - As Energinet.dk's economy is based on a break.even priciple, under- or overabsorption due to differences between estimated costs and realized costs in earlier years, are to be calculated into the tariffs. In 2010 an overabsorption of 0,9 £/MWh was calculated into tariffs. In 2011 an overabsorption of 1,2 €/MWh is calculated into tariffs.
 - Congestion Rents and auction revenues are estimated 0,5 €/MWh higher than in 2010.
 - Losses are estimated 0,3 €/MWh higher.

- Greece: The 2011 tariffs have been estimated because the System Services part has components (for example the cost recovery, reserves) that are calculated ex post. The estimation of these values was based on the 2010 values. The decrease in costs not directly related to TSO activities is due to the decrease of the cost related to the compensation of RES for 2011.

- Hungary: The cause of changes in the tariff: the amount of items which reduces the transmission and system operation tariff are lower especially the Net Revenues from congestion management (CM) revenues on interconnections; unit price of reserved capacity increased and Regulator approved it in the yearly tariff; losses expenditures are approved by a predefined formula in the yearly tariff.

- Italy: increase in the system services component due to an increasing number of the essential units (for the system security) and to the incentive system related to the dispatching activities

- Latvia: Change regulatory period



- Romania: in 2011 the correction factors for 2010 and 2011 which are included in the regulated revenue for 2011 have taken into account the gap between the energy forecasted by the authority and the achieved quantity in 2010 and estimated to be achieved in 2011 and also the decrease in congestion rents for 2010 against the amount predicted by the regulator.

- Slovenia: reduction in the capacity charge.

- Spain: Increase due to new G-charge of 0.5 €/MWh since 1st January 2011. System services and losses are not included in the transmission tariff as they are recovered in the energy price in the market. They have been included only for comparison purposes. Data for system services and losses are the same as in 2010 because estimation is not available. The access tariff taken approved for the first three months of 2011.

- Sweden: High increase here. The increases from 2010 to 2011 are 19 % for power charge and 9 % for energy charge. An important factor is the rather extreme appreciation of the Swedish crown (SEK) compared to the Euro (€). Difference from 2009-12-31 to 2010-12-31 for 1 € = 10,35 SEK to 9,00 SEK.

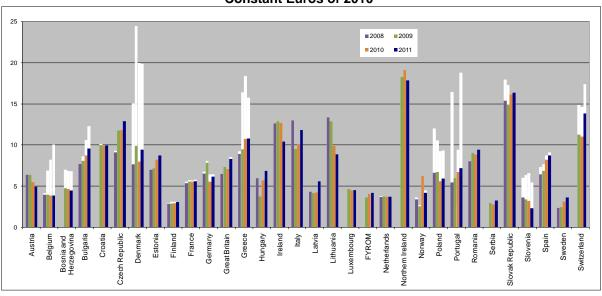
- Switzerland:

1. Following a ruling by the Swiss Federal Administrative Court (BVGer) the Swiss regulator ElCom almost doubled the general ancillary services tariff for grid operators and end consumers connected to the transmission system.

2. The exchange rate of the Swiss Franc to the Euro increased by almost 20% (31.12.2010 compared to 31.12.2009).



Transmission tariffs evolution including non TSO costs



Constant Euros of 2010

Costs related to TSO activities: infrastructure (capital and all operation charges), losses, system services, congestion.

Other regulatory charges not directly related to TSO activities: stranded costs, public interest contribution, renewable energy and other. Detailed in appendix 5.

Remarks:

- The base case is taken (see Methods and hypotheses chosen for ENTSO-E overview on page 5).

- Prices updated to € 2010 (31st December).
- CPI used for each country is the published in Eurostat.
- For countries not being in the Euro zone the exchange rate to ${\ensuremath{\in}}$ in December 31st 2010 is used.

- For any transmission system user connected to the highest voltage level in each country.

Country remarks:

- Portugal: The increase of other burdens not directly related to TSO activities are due to capacity payments to generators (a new item), and to the amount of the energy deviation. The energy deviation increase was due to the surplus costs of cogenerators (cost of the cogenerators above market prices) and to the reduction of the deviation of market prices from previous years.



- 1. Voltage level operated by TSO
- 2. Comparison of network losses: sum of producer and consumer fees connected at EHV, for a utilisation time of 5,000 h
- 3. Comparison of system services: sum of producer and consumer fees connected at EHV, for a utilisation time of 5,000 h
- 4. Definition of the tariff areas in countries with generation/consumption geographic zonal differentiation
- 5. Other regulatory charges not directly related to TSO activities
- 6. First connection charges
- 7. Special Tariffs
- 8. Treatment Final Customers vs Distribution System Operators
- 9. Reactive Energy



% km	400-380 kV	220 -150 kV	132-50 kV
Austria (Verbund)	32%	48%	20%
Belgium (Elia)	15%	47%	38%
Bosnia and Herzegovina	15%	26%	59%
Bulgaria (NEK)	16%	18%	65%
Croatia	17%	17%	66%
Czech Republic (CEPS)	64%	35%	1%
Denmark (Energinet.dk)	24%	48%	27%
Estonia (Elering OÜ)	30%	4%	67%
Finland (Fingrid)	30%	18%	52%
France (RTE)	21%	27%	52%
Germany	58%	42%	
Great Britain (NGT)	52%	27%	21%
Greece (HTSO)	28%	72%	
Hungary (Mavir)	58% (+ 6% - 750 kV)	31%	5%
Ireland (EirGrid)	7%	30%	63%
Italy (Terna)	18%	82	%
Latvia Augstsprieguma Tikls)	24%		76%
Lithuania (Lietuvos E.)	25%	0%	75%
Luxembourg	0%	30%	70%
FYROM	27%	6%	67%
Netherlands (TenneT)	32%	68%	
Northern Ireland (SONI)		31%	69%
Norway (Statnett)	73%	1%	26%
Poland (PSE Operator)	39% (+1% 750 kV)	59%	1%
Portugal (REN)	25%	75%	0%
Romania (Transelectrica)	27%	73%	
Serbia (EMS)	17%	21%	62%
Slovak Republic (SEPS)	65%	33%	2%
Slovenia (Eles)	20%	13%	67%
Spain (REE)	52%	48%	0%
Sweden (Svenska K.)	68%	28%	4%
Switzerland	27%	73%	

Remarks:

- Percentages calculated as the ratio between the kilometers of circuits for each voltage level and the total kilometers of circuits operated by each TSO.
- Values have been rounded.
- Denmark: About 6% of the total circuits under the operation of Energinet.dk are within the range 380-220kV.
- Latvia. Highest voltage level operated in Latvian TSO is 330kV.
- Sweden: the figure of the last column corresponds to HVDC not at 132-50 kV.



Losses (€/MWh)	COUNTRY
	Finland
	Austria
	Netherlands
	Portugal
	Great Britain
below 0.7	Luxembourg
	Belgium
	Italy
	Hungary
	Spain
	Bulgaria
	Denmark
	Germany
0.7<<1	Romania
	Slovak Rep
	Norway
	Estonia
	Latvia
	Slovenia
	France
	Serbia
	Bosnia and Herzegovina
	Lithuania
above 1	Poland
	Croatia
	Switzerland
	Greece
	Ireland
	Czech Republic
	Northern Ireland
	Sweden

Appendix 2: Comparison of network losses

Remarks:

- The base case is taken (see Methods and hypotheses chosen for ENTSO-E overview on page 5). Country remarks:

- Bosnia and Herzegovina: End users (through Balance responsible parties) pay to the providers of ancillary services energy for cover of network losses.
- France: there is no specific allocation of system services nor losses costs to any specific tariff, the values here are purely indicative.
- Greece: Transmission losses are paid by those who inject energy in the transmission system (generators and importers), however an estimated cost has been included here for comparison purposes.
- Netherlands: Losses are part of transmission tariff; the value given is only estimation.
- Norway: not available.
- Ireland: transmission losses are accounted for in the market however an estimated cost has been included here purely for comparison purposes.
- Spain: Data for system services and losses are the same as in 2010 because estimation is not available. The access tariff taken approved for the first three months of 2011.



System Services	COUNTRY			
(€/MWh)	COUNTRY			
	Finland			
	Latvia			
below 0.5	Norway			
	Slovenia			
	Sweden			
0,5<<1	France			
0,01 11	Serbia			
	Austria			
	Bosnia and Herzegovina			
	Netherlands			
	Portugal			
	Great Britain			
	Luxembourg			
	Croatia			
1<<3	Belgium			
	Lithuania Poland			
	Hungary			
	Spain			
	Switzerland			
	Denmark			
	Germany			
	Bulgaria			
	Romania			
	Italy			
above 3	Ireland			
	Greece			
	Czech Republic			
	Northern Ireland			
	Slovak Rep			

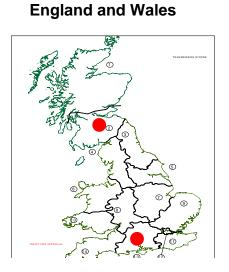
Appendix 3: Comparison of system services

Remarks:

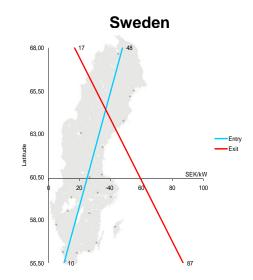
- The base case is taken (see Methods and hypotheses chosen for ENTSO-E overview on page 5).
- These figures cover the system services listed on the table Costs included in the comparison of transmission tariffs on page 9.

- Bosnia and Herzegovina: End users pay system services directly to the provider of ancillary services. System balancing are not included in the system services.
- France: there is no specific allocation of system services or losses cost to any specific tariff, the values here are purely indicative.
- Spain: Data for system services and losses are the same as in 2010 because estimation is not available. The access tariff taken approved for the first three months of 2011.





North area: Northern Scotland South area: South of England



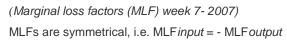
The annual entry fees decreases linearly with the latitude to SEK 10/kW in the south. For the exit fees the reversed principle applies.

Ireland

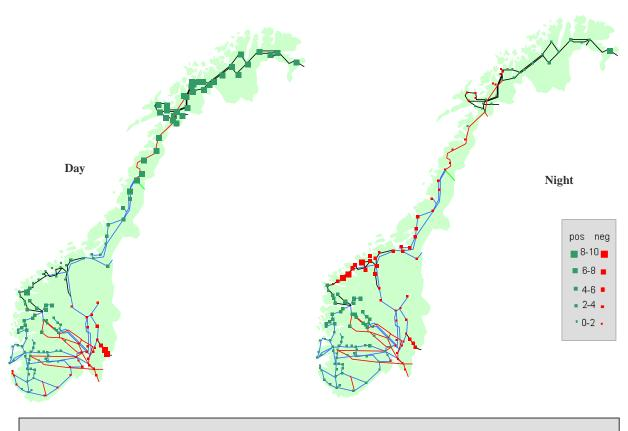
Highest case (A): G located in Dublin (surplus area) Lowest case (B): G located in Donegal (shortage area)



Norway

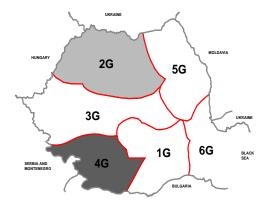




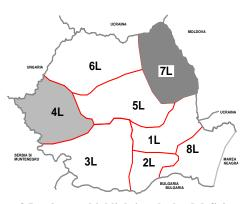


The energy element (ℓ /*MWh*) = *Marginal loss factors* (%) * *market price* (\in)





6 Generation zones highlighting the generation surplus area (4G) and generation deficit area (2G) 4G – highest G value 2G – lowest G value



8 Load zones highlighting the load deficit area (4L) and load surplus area (7L) 4L – lowest L value 7L – highest L value



Belgium: 6,19 €/MWh related to:

- Levy for federal contribution,
- Levy for financing connection of offshore wind turbine parks
- Levy for financing green certificates

Bosnia and Herzegovina:

Currently NOS BiH (Independent System Operator) and Elektroprenos BiH (Transco) are not responsible for the purchase of losses, secondary reserves, tertiary reserves... Respective costs are included in the price which consumers pay directly to service providers, but those cost included in syntehtic values of "TSO tariffs" in this report.

All licence holders (including Transco and ISO) are obliged to pay yearly fixed amounts to Regulatory Authorities which issued license to cover their administrations costs.

Bulgaria:

The fee (tariff) for green energy was introduced by the Regulator from 01.07.2009. The estimated value for 2011 is 2.7 EUR/MWh. The regulatory periods in Bulgaria are starting as from July each year.

Croatia:

Regulator's activities: 0,0059 EUR/MWh (percentage of revenues of the previous year)

Czech Republic:

Support of Renewable energy sources and Combinec the latitude to SEK 10/kW in the south. For the €/MWh).

The annual entry fees decreases linearly with exit fees the reversed principle applies.

Denmark:

- The PSO (Public Service Obligation) tariff is estimated to be 9,92 €/MWh on average in 2011 in Denmark:

- Direct subsidies to producers of environmentally friendly energy (79%).
- Indirect subsidies (9%)
- Research & development into environmentally friendly energy (7%). .
- Different public charges and other expenses (5%)

- Administration costs regarding the PSO are due to Danish legislation allocated to the System tariff (0.34 €/MWh).

- Payment to the Danish Energy Regulatory Authority and to the Danish Energy Agency to cover their administrations costs (0.16 €/MWh)

Finland:

Peak load power fee 0,12 €/MWh. Feed-in tariff for peat 0,03 €/MWh (data estimated).

France:

For the case base this is 0.17 €/MWh. In 2005, the pensions system of people working in the gas and electricity industry was globally reformed. For the transmission tariff, it implied the creation of what is called in French, CTA, Contribution Tarifaire Additionnelle (Additional Tariff Contribution). It is calculated on the fixed part of the tariff (power part of the transmission tariff). All the customers pay the "CTA" which does not cover any RTE cost.



Germany:

The level of this charge here is at least 0.25 Euro /MWh applied to all utilisation times and voltage levels. Extra charge for extra costs according to the German law "Gesetz für die Erhaltung, die Modernisierung und den Ausbau der Kraft-Wärme-Kopplung" (KWK-G), Modified Law for Combined Heat and Power Production Promotion.

Greece:

Total average charge is 4.98 €/MWh. It is a sum of Public Service Obligations (3.88 €/MWh) and costs related to the compensation of RES Units and the cost for the coverage of the Use of System charge for RES units. For the year 2011 the total cost for other requirements was 1.04 €/MWh which includes compensation of RES Units. The cost related to the Regulatory Authority is 0.06 €/MWh.

Poland:

Stranded costs i.e. cost resulting from compensations paid to energy producers for dissolving (early termination) long term energy sales contracts concluded in the past with a single buyer company. The long term contracts obliged energy producers to modernize their production units, adjusting them to environmental standards. Those costs are recovered by a transitory charge in the Tariff. The average value for the base case is 3,41 €/MWh.

Portugal:

11.64 €/MWh related to:

- Hydropower station land, 0.46 €/MWh
- Energy deviation (Surplus costs of cogenerators (cost of cogenerators above market prices) and compensation for the early termination of the Power Purchase Agreements (PPAs) are including) 6.68 €/MWh
- Islands' tariff convergence costs, 1.50 €/MWh
- Regulator costs, 0.13 €/MWh
- Interruptibility 0.86 €/MWh
- Capacity payments, 1.80 €/MWh
- Incentives related with consumption efficiency, 0.22 €/MWh

Serbia:

Payment for Regulator's activities: 0.0261 EUR/MWh

Slovenia:

3,145 €/MWh regarding:

- Power Market Operator's activities (0.13 €/MWh),
- Regulator's activities (0.17 €/MWh)
- Renewable energy (2,43 €/MWh)
- Domestic resources (0,41 €/MWh)

Spain:

They are included as a percentage of the access tariffs. For the base case it is 0.38 €/MWh. For the first sixth months of year 2011, these % are the following:

- Permanent costs = 5,6 %,
- Diversification and security of supply cost = 2,9 %.

Switzerland:

Surcharge on the transmission costs to cover the costs arising from cost-covering feed-in remuneration is equal 3,6 €/MWh.



First connection charges can be:

- Shallow: only for the connection line and other equipments belonging to the connection

- Deep: connection line and other equipments belonging to the connection plus the investment costs in the grid due to the connection that has to be borne by the TSO

First connection charges have an impact on the tariff for use of the system since in case of a "deep" approach the concerned costs in the grid are not to be socialized in the tariff.

Country	First connection charges are "Shallow" or "Deep"?
Austria	Deep.
	Grid user builds own connection line. If grid reinforcements are necessary the
	user has to pay for this
Belgium	Shallow
Bosnia and	Shallow
Herzegovina	
Bulgaria	Shallow
Croatia	Deep
Czech Republic	Shallow.
	Customer pays connection lines up to connecting point of TSO. New generation pay a lump sum connection fee of 19.952€/installed MW,
	New consumption pay a lump sum connection fee of 7.981€/installed MW,
Denmark	Shallow to partially Shallow (in some cases charges are calculated to a
Dominaria	fictitious point that can be closer than the physical connection point)
Estonia	Deep. All the equipment, belonging to the connection + all reinforcements,
	needed prior to the connection are included in the connection fee.
Finland	Shallow in most cases, but a possibility to Deep in exceptional cases.
France	Shallow . The first connection is made to the nearest substation where the
	adapted voltage level is available and where this connection is technically
	possible.
Germany	Deep (customers) shallow (power plants)
Great Britain	Shallow
Greece	Shallow
Hungary	Partially Deep
	Maximum of 70% of investment costs for customers and 100% for generators;
	or generators build own connection line. If the generator used at least 50 % of
	renewable energy for its production per year, it pays only 70 % of the
	investment costs, and if this value is at least 90 %, it pays only 50 % of the investment costs.
Ireland	Shallow to Partially Deep. The connection charge is based on the Least Cost
Ileianu	Chargeable shallow connection method. However the Least Cost Chargeable
	shallow connection method depends on the availability of appropriate
	transmission infrastructure in the area e.g. voltage level etc. Charges can also
	include station common costs or station extension costs (if higher).
	Demand customers pay only 50% of the charge, generators 100%.
Italy	Shallow.
	Grid user bears the cost of his own connection line. Enhancements of the grid
• . •	are socialized in tariff.
Latvia	Deep. Grid users builds own connection line. All connection equipment
	and reinforcement are included in the connection fee.
Lithuania	Deep (100% of investment costs for customers and 100% for
	Generators. Exceptions are for connection of renewable generators)
Luxembourg	Shallow
	Grid user has to pay for his own connection line and substation. General
EVDOM	reinforcements of the grid are socialized in tariff
FYROM	Shallow Grid user has to pay for the connection line other equipments belonging to the
	connection. General reinforcements of the grid are socialized in tariff.
Netherlands	Shallow
Northern Ireland	Shallow
Norway	Shallow
Poland	Shallow.
	The enterprise which is going to be connected finance all the expenditures to
	build the connection site which contains extension or rebuilding costs for the



	substation (if such necessary). The reinforcement and development of existing network is performed by TSO. Final customers pay 25%, RES and co-generation units of installed capacity
	<=5MW, generators and distribution companies 100% of investment
	expenditures for typical connection.
Portugal	Shallow
Romania	Deep
Serbia	 Shallow: Generators and distributors pay for connection lines aimed at meeting security criteria (the most frequent case is the building of 'in-out' connection toward an existing line) and for substation. Deep: Industrial customers, in addition to payment for connection lines and substations, have to pay connection fees aimed at supporting further network development. Connection fees are 43 € per approved power in MW. Note: Generally, in 110 kV network, grid users keep ownership over 110/x kV substations
Slovak Republic	Partially Deep. Distribution companies pay 40% charge, TSO pay 60 % charge. Direct customers connected on the TSO pay 100% charge.
Slovenia	Deep
Spain	Shallow.
	The generator builds own connection line. Enhancements of the grid that affect the rest of system are socialized in the tariff.
Sweden	Deep
Switzerland	The cornerstones for the first connection charges for consumers and power plants have to be clarified by the NRA.



Appendix 7: Special tariffs

Special tariffs conditions can exist in some countries e.g:

- Special tariff conditions for low utilization (auto production or own production units behind the connection site, second connection used for emergency situations, pumping stations,...) Special tariff conditions for high consumption (for instance over 100 GWh per year)
- ٠
- Special tariff conditions for users fulfilling defined technical criteria of its production/connection site
- Special tariff conditions for any group of users (eg. any public utilities, army
- ٠ etc

Country	Special Tariff Conditions
Austria	Special tariffs for 150-220 kV; special tariffs for hydro pump / storage energy producers
Belgium	Grid users with a local production unit (offtake and injection at the same access point) can introduce a special yearly subscription for maximum 75 MW that gives them 30% reduction on the price. This subscription will only be applied for maximum 1.000 hours a year. For the mobile charges of the railway company, the price for subscribed power is reduced with 7%.
Bosnia and	None
Herzegovina	
Bulgaria	None
Croatia	None
Czech Republic	None
Denmark	 For grid companies with autoproducers with net settlement, an adjusted settlement basis is applied that takes into account that the autoproducers shall not pay a grid tariff or a system tariff for the part of their consumption that they cover by their own production. Customers with their own 132 kV transformers with settlement on the 132 kV side pay a reduced grid tariff. A reduced PSO tariff is used for autoproducers for the part of their consumption that they cover by their own production. The reduction corresponds to the costs relating to subsidies for renewable energy and local CHP units. For customers with consumption of more than 100 GWh/year per place of consumption, a reduced PSO tariff is used for the part of their consumption that exceeds 100 GWh/year per place of consumption. The reduction corresponds to the
	costs relating to subsidies and balancing costs relating to renewable energy.
Estonia	None
Finland	None
France	Specific tariff for a second connection used for emergency situations. Specific tariff for multi-locations customers .This tariff considers a unique virtual site, summing all load of the concerned sites, and calculating an annual fee proportional of the necessary length of network to connect these sites
Germany	 Monthly power price: For final customers with a temporary high power consumption and an obvious lower or no power consumption in the remaining time, a monthly price instead of a yearly price for the power component is offered. Individual tariff: For final customers with a peak load occurring at a different time period than the maximal power in the grid, an individual tariff is offered. The same applies to energy intensive customers (typically heavy industry customers), if the energy consumption of a customer exceeds 7 000 hours per year and 10 GWh. The individual tariff must not be lower than 20 % of the published regular tariff. The agreement on an individual tariff requires the approval of the regulator.
Great Britain	 Small Generators' Discount: €0.145945/kW discount to generation tariff and €0.020083/MWh discount to energy charge for generators below 100MW. Assistance for areas with high electricity distribution costs special tariff recovers an assistance amount, which is passed to the Relevant Distributor in certain areas with high distribution costs: €0.187782/MWh. (estimated from 2010 figures - based on conversion of £1 : € 1.167 at 31/12/2010)
Greece	None
Hungary	None
Ireland	Autoproducers pay capacity based TUoS charges on the greater of either their contracted Maximum Import Capacity or contracted Maximum Export Capacity, not both
Italy	None
Latvia	None



Lithuania	None
Luxembourg	Distribution companies don't have the binominal tariff but a tariff respecting their simultaneity factor related to the power peak of the grid
FYROM	Only one user pays a special tariff – company of public interest i.e. FYROMn Public Railway Company.
Netherlands	A reduced tariff is used for a spare connection with a utilization time of less than 600 hours/year.
Northern Ireland	None
Norway	Interruptible load Special tariffs is offered for interrupt load according to agreements. The tariffs are from 5% to 75 % of the regular L-tariff level depending on the kind of agreement. Power intensive industry Load of 15 MW+ and utilization time of 7000+ hours receive a reduced load tariff. The reduction is about 50% compared to regular load. The special tariff is based on the so called k-factor model described in the Excel sheet. More information on: www.statnett.no/en/.
Poland	 A final consumer is entitled to pay 10% of the quality charge if in the preceding year he fulfilled the following technical and economic conditions: yearly consumption was not less than 400 GWh, utilization of the connection power was not less than 50%, overall costs related to electric energy (purchase and transportation) constitute not less than 15% of the total production costs A final consumer is entitled to pay 28% of the transitory charge (covering stranded costs) if in the preceding year he fulfilled the following technical and economic conditions: yearly consumption was not less than 500 GWh, utilization of the contractual capacity was not less than 60%, overall costs related to electric energy (purchase and transportation) constitute not less than 15% of the total value of their production.
Portugal	Social tariff for vulnerable costumers (domestic consumers with a contracted power less than 4,6 kVA, who benefit from social insertion income, invalidity and old age social pension). For 2011, the discount is 1% at the fixed term of the access tariffs
Romania	None
Serbia	All network users are charged for active energy, reactive energy and active power except the following special categories of network users: - auxiliary power for power plants are charged only for active energy, - pump plants are charged only for active and reactive energy, - reversible pumped storage power plants are not charged.
Slovak Republic	None
Slovenia	Special tariffs for Public Lighting and alarming systems
Spain	None
Sweden	None
Switzerland	None



Appendix 8: Treatment Final Customers vs Distribution System Operators

There might be different tariffs, charges calculation procedures or settlement rules for final customers and distribution system operators. Different treatment might be a result of the size of a load of a given network user, number of connection points to the transmission grid (simultaneous off take), network configuration conditions and co-operation of distribution network with transmission network (often DSOs' network is plays a role of sub transmission grid) ...

Country	Different treatment between final customer and distributor	Difference with the total charge applied to the case base (%)
Austria	No	
Belgium	For DSOs: -No subscriptions for the power component, - Formula for annual power. - No complementary power (annual/monthly).	+1.1% higher charge then for final customers under condition of optimal subscriptions by these customers (in practice: difference is lower)
Bosnia and	No	
Herzegovina		
Bulgaria	No	
Croatia	TSO charges only transmission fees for eligible customers directly on TSO network. For customers that are not directly connected to TSO network transmission fee is colected by DSO and transferred to the TSO.	
Czech Republic	No	
Denmark	The TSO does not charge the costumer directly. It is the DSO that charge the costumers.	N/A
Estonia	No	
Finland	No	
France	No	
Germany	No differentiation between final customers and distributors. Tariffs just for load, not for generation.	
Great Britain	No	
Greece	Presently HTSO does not charge final customers but distributors and producers. It is the distributor who charges final customers connected to the transmission network. In the case that a final customer will be charged by HTSO, the current legislation doesn't provide for different treatment.	
Hungary	The transmission system operation tariff is regulated by the type of costumers. Distributors pay a higher tariff to MAVIR. The TSO's income of the additional part is repaid in another sum – which is calculated with a predetermined percentage by "price degree" - for the distributors. Thus: Transmission system operation charge for eligible costumer: 4.56 €/MWh Transmission system operation	69.7 % on transmission system operation tariff, on both tariff elements 46.4 % before rebate



	Charge for ancillary services is the same for every company. Yes, final customers connected to	The DNCC charged to customers
Ireland	the transmission system and customers connected to the distribution system ¹ are treated in a slightly different manner. The Demand Network Capacity Charge (DNCC) charged to transmission connected customers is greater than the DNCC charged to	connected to the distribution system is approx 15% less than that charged to final customers connected to the transmission system. The actual difference in a TUoS bill would depend on the magnitude of other elements of the TUoS bill which are determined by
Italy	distribution connected customers Yes, in Italy distributors invoice to the final consumers the transmission component TRAS, differentiated according to the voltage level of the grid to take into account losses, and pay back to Terna the TRAS related to the voltage level of the grid higher than 220 kV. This figure in fact is equal to the amount of L component of the transmission tariff (HV and EHV over 220kV) ²	energy consumption
Latvia	No	
Lithuania	No	
Luxembourg	Distribution companies have a tariff respecting their simultaneity factor related to the power peak of the grid	
FYROM	No	
Netherlands	No	
Northern Ireland	No	
Norway	No	
Poland	There is no differentiation between final consumers and distributors but between kinds of points of delivery (PoD) the users have. There are	The charge (without stranded costs) for users connected in "final PoDs" amounts to 65% of the charge paid by DSO in "network

¹ The Distribution System Operator is not charged TUoS, customers connected to the distribution system are charged TUoS via their supplier ² Italy- TRAS component:

	TRAS (year 2011)
Type of clients	c€/KWh
LV Public Lighting	0,457
LV other than Public Lighting	0,457
MV Public Lighting	0,433
MV other than Public Lighting	0,433
HV and VHV under 220kV	0,424
HV and VHV over 220kV	0,416



	two different rates for access to the transmission network: one for so called "final" PoDs (to this group belong all PoDs of final consumers and some PoDs of DSOs) and the other so called "network" PoDs which are assigned to DSOs and are "connections" between transmission and meshed distribution network (110 kV).	PoDs".
Portugal	The TSO charges distribution by all the energy delivered and is the distributor who charge customers connected to the transmission network.	
Romania	No	
Serbia	There is no difference in treatment of distributors and final customers. The only difference is in the billing procedure. Eligible customers and distributors are charged directly by TSO, while tariff (captive) customers are charged by distributors as public retail suppliers.	
Slovak Republic	No	
Slovenia	No	
Spain	In Spain the TSO does not charge directly to the customers.	
Sweden	No	
Switzerland	No	



In some countries, a tariff is applicable on the measured reactive energy (based on MVarh) or a penalty is applicable for the part exceeding predefined conditions (also based on MVarh). These charges/penalties are not included in the tariff overview of this document.

Country	Reactive Tariff (Y/N)	Penalty (Y/N)	Quantity/Conditi	ons of application	
Austria	N	N			
			deliveries of reactive		
			Voltage level (kV)	Penalty (€/MVarh)	
			400-380	2,5	
			220-150	2,5	
Belgium	Ν	Y	Y	 does not exceed, or the valid subscription additional delivery of defined as the excent the 10% of the valid point. In the case of an offic capacitive reactive properties of the values. 	power doesn't exceed the
Bosnia and Herzegovina	Y	Ν	shall be paid by eligible the transmission network EUR/Mvarh. Excessive take-on of rea positive difference betwee power and reactive power the power factor $\cos \varphi = 0$ the reactive power excee which is taken over.	k. The tariff set on 5.11 active power shall be a een the measured reactive er which corresponds to 0, 95 inductivity, i.e. it is eding 33% of active power	
Bulgaria	N	Y	Penalty is imposed to us capacity \geq 100 kW The calculation of the qu for which the penalty is i formula: $Erp \bullet Erconsumed$ Where, Erp - Q-ty of reactive imposed	antity of reactive power	
			power by the user		



Image: Solution of the second secon				
Eaconsumed - Q-ty of consumed active power by the user Eaconsumed - Q-ty of consumed active power by the user The penalty for consumed reactive energy is 10% of the market wholesale price of the active energy of the market wholesale price of the active energy is paid monthly according to market on the active energy is paid monthly according to market on the size penalty charged to usones: connected to DSO. The penalty is charged by DEO. Denmark N N Finland N N/2 Finland N Y France N Y France N Y France N Y Y, partly Y, partly Y, partly Y, partly Y, partly Y, partly Y, partly Y, partly Y, partly Y, partly N N Hungary N				0.49 - coefficient, corresponding to cos
Germany Y, partly Y, part				·∕
Germany Y, partly Y, part				Eggenerative ad 0 to of consumed active
Image: Second				
Image: Constraint of the market wholesale price of the active energy is 100% of the market wholesale price of the active energy is 100% of the market wholesale price of the active energy is paid monthly according to metered consumption. Croatia Y N Croatia Y N Croatia Y N Czech Republic No for EHV No for EHV Denmark N N Marking the intervence on the intervence on the active energy is 0,0203 EUR/kwarh. Solo 2003 EUR/kwarh. Denmark N N Marking the intervence on th				power by the user
Image: Constraint of the market wholesale price of the active energy is 100% of the market wholesale price of the active energy is 100% of the market wholesale price of the active energy is paid monthly according to metered consumption. Croatia Y N Croatia Y N Croatia Y N Czech Republic No for EHV No for EHV Denmark N N Marking the intervence on the intervence on the active energy is 0,0203 EUR/kwarh. Solo 2003 EUR/kwarh. Denmark N N Marking the intervence on th				The penalty for consumed reactive energy is 10%
Image of the market wholesale price of the active energy is 100%: Croatia Y N Reactive energy is paid monthly according to metered consumption. Tariff for reactive energy is 0.023 EUR/warh. Croatia Y N Croatia Y N Croatia Y N Croatia Y N Creat Republic No for EHV No for EHV Denmark N N Finland N Y Finland N Y Finland N Y France N Y Y, partly				
of the market wholesale price of the active energy is paid monthly according to metered consumption. Croatia Y N Reactive energy is paid monthly according to metered consumption. Czech Republic No for EHV No for HV There is a penalty charged to customers connected to DSO. The penalty is charged by DSO. Denmark N N Na Finland N N N Finland N Y Agreed limits on use of reactive energy for each group of connection points. If the limits are exceeded, the penalties are used • 3000 cf/Ward for excess reactive power (monthly maximum) France N Y If reactive energy active energy of reach connection points. If the limits are exceeded, the penalties are used • 3000 cf/Ward for excess reactive power (monthly maximum) Germany Y, partly Y There is a penalty charged for table on working days and 6h-22h): Germany Y, partly Y, partly Y, partly Y There is a point from 0/11 to 31/03 (on working days and 6h-22h): Germany Y, partly Y, partly Y, partly Y, partly Y France N N N Y Germany Y,				
Croatia Y N Reactive energy is paid monthly according to metred consumption. Tariff for reactive energy is 0.0203 EUR/kwarh. Czech Republic No for EHV No for EHV There is a penalty charged to customers connected to DSO. The penalty is charged by DSO. Denmark N N 1.1 EUR/Mvarh for each Mvarh at 110kV only DSO. Finland N Y N 1.1 EUR/Mvarh for each Mvarh at 110kV only DSO. Finland N Y Agreed limits on use of reactive energy to reach group of connection points. If the limits are exceeded, the penalties are used • France N Y If reactive energy 30.4 for each connection point from 01/11 to 31/03 (on working days and 6h-2zh): *1.3 c6kwarh is invoiced for 122-05 kV customers France N Y *1.3 c6kwarh is invoiced for 122-05 kV customers Germany Y, partily Y, partily Power Plants are reimbursed for the provision of reactive power. Greade N N N Hungary N N Hungary N N Hungary N N Italy N N Hungary N				
Czech Republic No for EHV No for EHV There is a penalty charged to customers connected to DSO. The penalty is charged by DSO. Denmark N N n/a Estonia Y N 1,1 EUR/Mvarh for each Mvarh at 110kV only DSO. Finland N Y N 1,1 EUR/Mvarh for each Mvarh at 110kV only of connection points. If the limits are exceeded, the penalties are used Finland N Y Agreed limits on use of reactive energy to reach group of connection points. If the limits are exceeded, the penalties are used France N Y Source energy/active energy 5.0.4 for each connection point from 0/11 to 31/03 (on working days and 6h-22h): France N Y Source energy/active energy 5.0.4 for each connection point from 0/11 to 31/03 (on working days and 6h-22h): France N Y Source energy/active energy 5.0.4 for each connection point from 0/11 to 31/03 (on working days and 6h-22h): Germany Y, partly Y, partly Y, partly Germany Y, partly Y, partly Germany Y, partly Y, partly Hungary N N Hungary N N				
Czech Republic No for EHV No for EHV There is a penalty charged to customers connected to DSO. The penalty is charged by DSO. Denmark N N n/a Estonia Y N 1,1 EUR/Mvarh for each Mvarh at 110kV only group of connection points. If the limits are exceeded, the penalties are used - Finland N Y - Agreed limits on use of reactive energy for each group of connection points. If the limits are exceeded, the penalties are used - Finland N Y - <td< td=""><td>Croatia</td><td>Y</td><td>N</td><td></td></td<>	Croatia	Y	N	
Czech Republic No for EHV No for EHV Connected to DSO. The penalty is charged by DSO. Denmark N N n/a Estonia Y N 1,1 EUR/Mvarh for each Mvarh at 110kV only Agreed limits on use of reactive energy for each group of connection points. If the limits are exceeded, the penalties are used • 3000 <i>cfMvar</i> for excess reactive power (monthly maximum) Finland N Y • 3000 <i>cfMvar</i> for excess reactive power (monthly maximum) France N Y • 3000 <i>cfMvar</i> for excess reactive power (monthly maximum) France N Y • 1.3 <i>cfkvarh</i> is invoiced for 1400-380 kV customers France N Y • 1.3 <i>cfkvarh</i> is invoiced for 132-50 kV customers e - 1.55 <i>cfkvarh</i> is invoiced for 132-50 kV customers • 1.55 <i>cfkvarh</i> is invoiced for 1400-380 kV Germany Y, partly Y, partly Power Plants are reimbursed for the provision of reactive power usage (charge ranges between 2,3 and 9,2 <i>cfMvarh</i>). Great Britain N N N Hungary N N N Hungary N N N Italy N				
Denmark N N n/a Denmark N N n/a Estonia Y N 1,1 EUR/Mvarh for each Mvarh at 110kV only Agreed limits on use of reactive energy for each group of connection points. If the limits are energy for each group of connection points. If the limits are energy for each group of connection points. If the limits are energy for each group of connection points. If the limits are energy for each group of connection point from 01/11 to 31/03 (on working days and 6h-22h): France N Y "1.3 Ed/kvarh is invoiced for 400-380 kV customers * 1.39 ce/kvarh is invoiced for 132-50 kV customers * 1.55 ce/kvarh is invoiced for 132-50 kV customers * 1.55 ce/kvarh is invoiced for 132-50 kV customers * 1.55 ce/kvarh is invoiced for 132-50 kV customers * 1.55 ce/kvarh is invoiced for 132-50 kV customers * 1.55 ce/kvarh is invoiced for 132-50 kV customers * 1.55 ce/kvarh is invoiced for 132-50 kV customers * 1.55 ce/kvarh is invoiced for 132-50 kV customers * 1.55 ce/kvarh is invoiced for 132-50 kV customers * 1.55 ce/kvarh is invoiced for 132-50 kV customers * 1.55 ce/kvarh is invoiced for 132-50 kV customers * 1.55 ce/kvarh is invoiced for 132-50 kV customers * 1.57 ce/kvarh is invoiced for 132-50 kV customers * 1.57 ce/kvarh is invoiced for 132-50 kV customers * 1.57 ce/kvarh is invoiced for 132-50 kV customers * 1.57 ce/kvarh is invoiced for 132-50 kV customers * 1.57 ce/kvarh Germany Y, partly Y, partly N N Hungary N N N N N N				
Denmark N N/a Estonia Y N 1,1 EUR/Mvarh for each Mvarh at 110kV only Agreed limits on use of reactive energy for each group of connection points. If the limits are exceeded, the penalities are used • Finland N Y • Finland N Y • France N Y • Seckwarh is invoiced for 220-150 kV customers • • ·1.3 Ge/kvarh is invoiced for 122-05 kV customers • • ·1.3 Ge/kvarh is invoiced for 122-05 kV customers • • Germany Y, partly Y, partly P, partly Y, partly Y, partly Y, partly P, partly Y, partly Y, partly Y, partly P, partly Ireland N N N Great Britain N N </td <td>Czech Republic</td> <td>No for EHV</td> <td>No for EHV</td> <td></td>	Czech Republic	No for EHV	No for EHV	
Estonia Y N 1,1 EUR/Mvarh for each Mvarh at 110kV only Agreed limits on use of reactive energy for each group of connection points. If the limits are exceeded, the penalties are used • 3000 ef/Mar for excess reactive energy Finland N Y France N Y France N Y France N Y Germany Y, partly Y Y, partly Y * 3000 ef/Mar for excess reactive energy Germany Y, partly Y Y, partly Y, partly * 1.3 cE/kvarh is invoiced for 132-50 kV customers * 1.3 cE/kvarh is invoiced for 132-50 kV customers Great Britain N N Mungary N N Iteland N N Iteland N N Italy N N Italy N Y Acharge in cE/kvarh. Sec energy. CH/Marh). Power Plants are reimbursed for the provision of reactive power. Italy Italy N N System Operator does charge non-domestic customers al ow power factor surcharge active energy. Net cactive energy. The charges are: -Reactive energy. CH				
Finland N Y Agreed limits on use of reactive energy for each group of connection points. If the limits are exceeded, the penaltifies are used Finland N Y Agreed limits on use of reactive energy. Agreed limits on use of reactive energy. Finland N Y Agreed limits on use of reactive energy. Agreed limits on use of reactive energy. France N Y Freactive energy/active energy. Agreed limits on use of reactive energy. France N Y The active energy/active energy. Agreed for reactive energy. Agreed for reactive energy. France N Y The active power encode for 132-50 kV customers In particular circumstances customers are charged for reactive power usage (charge ranges between 2,3 and 9,2 €/Mvarh). Germany Y, partly Y, partly Y, partly Power Plants are reimbursed for the provision of reactive power. Greece N N N Acharge in cE/Kvarh is applied to the distributors/Terma for reactive energy. Iteland N N System Operator does charge non-domestic customers are in threshold of active energy. Acharge in cE/Kvarh. Prover factor sucharge Iteland N N System Operator does charge non-domestic customeres are: threshold o				
Finland N Y group of connection points. If the limits are exceeded, the penalties are used Finland N Y * 3000 €/Mvar for excess reactive power (monthly maximum) Image: Connection point from 01/11 to 31/03 (on working days and 6h-22h): * 1.3 c€/kvarh is invoiced for 400-380 kV France N Y * 1.3 c€/kvarh is invoiced for 132-50 kV Germany Y, partly Y, partly * 1.55 c€/kvarh is invoiced for 132-50 kV Germany Y, partly Y, partly Power Plants are reimbursed for the provision of reactive power. Great Britain N N Hungary N N Hungary N N Iteland N Y Iteland N Y Iteland N Y Iteland N Y Iteland </td <td>Estonia</td> <td>Y</td> <td>N</td> <td></td>	Estonia	Y	N	
Finland N Y exceeded, the penalties are used (monthly maximum) 10 €/Mvarh for excess reactive energy. 10 €/Mvarh for excess reactive energy. France N Y France N Y Germany Y, partly Y Y, partly Y, partly Y, partly Germany Y, partly Y, partly Gereat Britain N N Hungary N N Hungary N N Hungary N N Hungary N N Iteland N N Hungary N <td></td> <td></td> <td></td> <td></td>				
Findand N I • 3000 C/Mvar for excess reactive power monthly maximum) 10 E/Mvarh for excess reactive energy If reactive energy/active energy -0.4 for each connection point from 01/11 to 31/03 (on working days and 6h-22h): "1.3 cE/kvarh is invoiced for 400-380 kV customers "1.3 cE/kvarh is invoiced for 220-150 kV customers "1.3 cE/kvarh is invoiced for 132-50 kV customers "1.35 cE/kvarh is invoiced for 132-50 kV customers "1.55 cE/kvarh is invoiced for 132-50 kV customers "1.55 cE/kvarh is invoiced for 132-50 kV customers "1.55 cE/kvarh is invoiced for 142-50 kV customers "1.55 cE/kvarh is invoiced for 122-50 kV customers "1.10 cE/kvarh is applied to the provision of reactive power - customers a law power factor surcharge A charge in cE/kvarh is applied to the distribution grid excetive energy withdrawn from the transmission grid/distribution grid excetive power 15% of active energy: 0.86 cE/kvarh. The difference paid/received by Terna increases/decreases the anount of the ancillary services. The difference paid/received by the distribution grid exceeding a certain threshold of active energy.				
Image: Second State Sta	Finland	N	Y	
France N Y If reactive energy/active energy >0.4 for each connection point from 01/11 to 31/03 (on working days and 6h-22h): France N Y '1.3 cc/kvarh is invoiced for 400-380 kV customers '1.3 cc/kvarh is invoiced for 132-50 kV customers '1.3 cc/kvarh is invoiced for 132-50 kV customers Germany Y, partly Y, partly Y, partly Y, partly In particular circumstances customers are charged for reactive power usage (charge ranges between 2,3 and 9.2 c/Mvarh). Gereat Britain N N Great Britain N N Hungary N N Ireland N N Iteland N Y Iteland N </td <td></td> <td></td> <td></td> <td></td>				
FranceNYIf reactive energy/active energy/s0.4 for each connection point from 01/11 to 31/03 (on working days and 6h-22h): *1.3 ccf/kvarh is invoiced for 400-380 kV customers *1.39 ccf/kvarh is invoiced for 220-150 kV customers *1.39 ccf/kvarh is invoiced for 132-50 kV customers *1.55 ccf/kvarh is invoiced for 132-50 kV customers In particular circumstances customers are charged for reactive power usage (charge ranges between 2,3 and 9,2 cf/Mvarh).GermanyY, partlyY, partlyPower Plants are reimbursed for the provision of reactive power.GreeceNNHungaryNNHungaryNNIrelandNNIrelandNSystem Operator does charge non-domestic customers a low power factor surchargeItalyNYItalyNYItalyNYItalyNYReactive energy between 50% and 75% of active energy: 1,1 ccf/kvarh. The difference paid/received by Terna increases/decreases the amount of the ancillary services. There is also a charge issued by the distribution grid excreases the amount of the ancillary services. There is also a charge issued by the distribution grid excreases the amount of the ancillary services. There is also a charge issued by the distribution grid exceeding a certain threshold of active energy.ItativaYNReactive energy withdrawn from the distribution grid exceeding a certain threshold of active energy.				
FranceNYconnection point from 01/11 to 31/03 (on working days and 6h-22h): * 1.3 c6/kvarth is invoiced for 400-380 kV customers * 1.39 c6/kvarth is invoiced for 220-150 kV customersGermanyY, partlyY, partlyYY, partlyY, partlyY, partlyGermanyY, partlyY, partlyY, partlyY, partlyIn particular circumstances customers are charged for reactive power usage (charge ranges between 2,3 and 9,2 €/Mvarth). Power Plants are reimbursed for the provision of reactive power.Great BritainNNHungaryNNHungaryNNIrelandNNItalyNNItalyNYItalyNYAnarge in cE/Kvarth. - Reactive energy over than 75% of active energy. 1, 1 cE/Kvarh. The difference paid/cerceases the amount of the ancillary services. There is also a charge issued by the distribution grid exceeding a certain threshold of active energy withdrawn from the transmission distribution grid exceeding a certain threshold of active energy over than 75% of active energy over than 75% of active energy over than 75% of active energy issued by the distribution grid exceeding a certain threshold of active energy. There is also a charge issued by the distribution grid exceeding a certain threshold of active energy. There is also a charge issued by the distribution grid exceeding a certain threshold of active energy.			-	
FranceNYdays and 6h-22h): *1.3 cE/kvarh is invoiced for 400-380 kV customers *1.39 cE/kvarh is invoiced for 220-150 kV customers *1.55 cE/kvarh is invoiced for 132-50 kV customers *1.55 cE/kvarh is invoiced for 132-50 kV customers *1.55 cE/kvarh is invoiced for 132-50 kV customersGermanyY, partlyY, partlyY, partlyY, partlyY, partlyY, partlyPower Plants are reimbursed for the provision of reactive power.Great BritainNNNHungaryNHungaryNIrelandNNNIrelandNNYItalyNYYItalyNYYReactive energy 0.86 cE/kvarh.The difference paid/cereases the amount of the ancillary services. The difference paid/received by Terna The difference paid/received by Terna increases/decreases the amount of the ancillary services. There is also a charge issued by the distribution grid exceeding a certain threshold of active energy.ItalyNYReactive energy withdrawn from the distribution grid exceeding a certain threshold of active energy withdrawn from the distribution grid exceeding a certain threshold of active energy.ItalyNYYReactive energy over than 75% of active energy: 1,1 cE/kvarh. The difference paid/received by Terna increases/decreases the amount of the ancillary services. There is also a charge issued by the distribution grid exceeding a certain threshold of active energy.				
FranceNY'1.3 cf/kvarh is invoiced for 400-380 kV customers '1.39 cf/kvarh is invoiced for 220-150 kV customers '1.30 cf/kvarh is invoiced for 132-50 kV customersGermanyY, partlyY, partlyIn particular circumstances customers are charged for reactive power usage (charge ranges between 2,3 and 9,2 cf/Mvarh).Great BritainNNGreeceNNHungaryNNIrelandNNIrelandNNItalyNNItalyNYItalyNYACharge in cc/Kvarh. customers a low power factor surcharge customers a low core energy. withdrawn from the transmission grid/distribution grid exceeding a certain threshold of active energy. 0.86 cc/Kvarh. The difference paid/received by Terna increases/decreases the amount of the ancilary services. There is also a charge issued by the distribution grid exceeding a certain threshold of active energy.ItalyNYReactive energy.Reactive power tariffication between TSO <td></td> <td></td> <td></td> <td></td>				
France N Y customers '1.39 of/kvarh is invoiced for 220-150 kV customers *1.55 of/kvarh is invoiced for 132-50 kV customers Germany Y, partly Y, partly In particular circumstances customers are charged for reactive power usage (charge ranges between 2,3 and 9,2 €/Mvarh). Great Britain N N Greece N N Hungary N N Ireland N N Italy N N Italy N Y Italy N Y Italy N Y N Y Reactive energy over than 75% of active energy. Italy N Y Italy N Y Reactive energy withdrawn from the transmission active energy. 1,1 c€/Kvarh. - Reactive energy between 50% and 75% of active energy. 1,1 c€/Kvarh. - Reactive energy is vices. The difference paid/received by Terna increases/decreases the amount of the ancillary services. - Reactive energy. Italy N Y Reactive energy. Reactive energy. Reactive energy. Reactive power tariffication between TSO </td <td></td> <td></td> <td></td> <td></td>				
Italy N Y, partly Y, partly Y, partly In particular circumstances customers are charged for reactive power usage (charge ranges between 2,3 and 9,2 €/Mvarh). Power Plants are reimbursed for the provision of reactive power. Power Plants are reimbursed for the provision of reactive power. Great Britain N N Hungary N N Ireland N N Ireland N N Italy N Y Italy N Y Italy N Y Italy N Y Reactive energy withdrawn from the transmission of active energy. Reactive energy over than 75% of active energy. Italy N Y Particulary energy. Italy N Y Reactive energy withdrawn from the transmission of active energy. Italy N Y Reactive energy over than 75% of active energy. Italy N Y Reactive energy withdrawn from the distributors. Italy N Y Reactive energy. Reactive energy. Italy N Y Reactive energy. Reactive energy.	France	N	Y	
Germany Y, partly Y, partly Y, partly In particular circumstances customers are charged for reactive power usage (charge ranges between 2,3 and 9,2 €/Mvarh). Germany Y, partly Y, partly Power Plants are reimbursed for the provision of reactive power. Great Britain N N Greace N N Hungary N N Ireland N N Ireland N Y Italy N Y Reactive energy to the another of the another energy withdrawn from the transmission grid/distribution grid exceeding a certain threshold of active energy to the and 75% of active energy: 0,86 c€/Kvarh. Reactive energy to the and 75% of active energy: 0,86 c€/Kvarh. - Reactive energy over than 75% of active energy: 1,1 c€/Kvarh. Italy N Y Y N Y Y Prever and paid by the final consumer for reactive energy. Italy N Y Y Reactive energy over than 75% of active energy. - Reactive energy over than 75% o	Tranco		•	
GermanyY, partlyY, partlyIn particular circumstances customers are charged for reactive power usage (charge ranges between 2,3 and 9,2 €/Mvarh).Great BritainNNGreaceNNHungaryNNIrelandNNIrelandNNItalyNNItalyNYItalyNYAcharge in c€/Kvarh.Reactive energy. 0,86 c€/Kvarh.ItalyNYItalyNYAcharge in c€/Kvarh.The charges are: -Reactive energy. 0,86 c€/Kvarh.ItalyNYItalyNYReactive energy over than 75% of active energy: 1,1 c€/Kvarh.ItalyNYReactive energy withdrawn from the distributors and paid by the final consumer for reactive energy.ItalyNYReactive energy are are anount of the ancillary services.ItalyNYReactive energy.ItalyNNYReactive energy.ItalyNNYReactive energy.ItalyNNYReactive energy are is also a charge issued by the distributors and paid by the final consumer for reactive energy.ItalyNYReactive energy.ItalyNNYReactive energy are is also a charge issued by the distribution grid exceeding a certain threshold of active energy. <t< td=""><td></td><td></td><td></td><td></td></t<>				
Germany Y, partly Y, partly In particular circumstances customers are charged for reactive power usage (charge ranges between 2,3 and 9,2 €/Mvarh). Great Britain N N Power Plants are reimbursed for the provision of reactive power. Great Britain N N Power Plants are reimbursed for the provision of reactive power. Hungary N N N Hungary N N Ireland N N While not relevant to transmission, the Distribution System Operator does charge non-domestic customers a low power factor surcharge A charge in c€/Kvarh is applied to the distributors/Terna for reactive energy withdrawn from the transmission grid/distribution grid exceeding a certain threshold of active energy. The charges are: -Reactive energy between 50% and 75% of active energy: 1,1 c€/Kvarh. Italy N Y Italy N Y Reactive energy over than 75% of active energy: 1,1 c€/Kvarh. The difference paid/received by Terna increases/decreases the amount of the ancillary services. There is also a charge issued by the distributors and paid by the final consumer for reactive energy. There is also a charge issued by the distribution grid exceeding a certain threshold of active energy.				* 1.55 c€/kvarh is invoiced for 132-50 kV
GermanyY, partlyY, partlyCharged for reactive power usage (charge ranges between 2,3 and 9,2 €/Mvarh).Great BritainNNGreeceNNHungaryNNIrelandNNSystem Operator does charge non-domestic customers a low power factor surchargeA charge in cE/Kvarh is applied to the distributions/Terna for reactive energy withdrawn from the transmission grid/distribution grid exceeding a certain threshold of active energy: 0,86 cE/Kvarh.ItalyNYYYNYReactive energy withdrawn from the distributors/Terna for reactive by Terna increases/decreases the amount of the ancilary services. There is also a charge issued by the distributors and paid by the final consumer for reactive energy.ItalyNYNYReactive energy.Reactive energy.Reactive energy.				customers
Germany Y, partly Y, partly ranges between 2,3 and 9,2 €/Mvarh). Power Plants are reimbursed for the provision of reactive power. Power Plants are reimbursed for the provision of reactive power. Great Britain N N Greece N N Hungary N N Ireland N N Ireland N N Italy N N Italy N Y Italy N Y Italy N Y Reactive energy contents Reactive energy over than 75% of active energy 0.86 c€/Kvarh. - Reactive energy over than 75% of active energy 1,1 c€/Kvarh. - Reactive energy over than 75% of active energy: 1,1 c€/Kvarh. Italy N Y Y Reactive energy over than 75% of active energy. The difference paid/received by Terna increases/decreases the amount of the ancillary services. There is also a charge issued by the final consumer for reactive energy. There is also a charge issued by the final consumer for reactive energy. Italy X N Reactive power tariffication between TSO				In particular circumstances customers are
Germany Y, partly Y, partly ranges between 2,3 and 9,2 €/Mvarh). Power Plants are reimbursed for the provision of reactive power. Power Plants are reimbursed for the provision of reactive power. Great Britain N N Greece N N Hungary N N Ireland N N Ireland N N Italy N N Italy N Y Italy N Y Italy N Y Reactive energy contents Reactive energy over than 75% of active energy 0.86 c€/Kvarh. - Reactive energy over than 75% of active energy 1,1 c€/Kvarh. - Reactive energy over than 75% of active energy: 1,1 c€/Kvarh. Italy N Y Y Reactive energy over than 75% of active energy. The difference paid/received by Terna increases/decreases the amount of the ancillary services. There is also a charge issued by the final consumer for reactive energy. There is also a charge issued by the final consumer for reactive energy. Italy X N Reactive power tariffication between TSO				charged for reactive power usage (charge
Germany Y, partify Y, partify Power Plants are reimbursed for the provision of reactive power. Great Britain N N Greece N N Hungary N N Ireland N N System Operator does charge non-domestic customers a low power factor surcharge A charge in c€/Kvarh is applied to the distributors/Terna for reactive energy withdrawn from the transmission grid/distribution grid exceeding a certain threshold of active energy. The charges are: -Reactive energy between 50% and 75% of active energy: 0.86 c€/Kvarh. Italy N Y Italy N Y Acharge in c2/Kvarh. -Reactive energy over than 75% of active energy: 1,1 c2/Kvarh. The difference paid/received by Terna increases/decreases the amount of the ancillary services. There is also a charge issued by the distributors and paid by the final consumer for reactive energy. Itaty N Y Reactive energy withdrawn from the distributors and paid by the final consumer for reactive energy.	Correction	Variation	Verently	ranges between 2,3 and 9,2 €/Mvarh).
Great Britain N N Greece N N Hungary N N Ireland N N Ireland N N System Operator does charge non-domestic customers a low power factor surcharge A charge in c€/Kvarh is applied to the distributors/Terna for reactive energy withdrawn from the transmission grid/distribution grid exceeding a certain threshold of active energy. The charges are: -Reactive energy between 50% and 75% of active energy: 0,86 c€/Kvarh. Italy N Y Y Y The difference paid/received by Terna increases/decreases the amount of the ancillary services. There is also a charge issued by the distributors and paid by the final consumer for reactive energy. Italy N Y Reactive energy. Reactive energy. Italy N Y Reactive energy Stender the final consumer for reactive energy. Italy N Y Reactive energy. Reactive power tariffication between TSO	Germany	r, partiy	Y, partiy	3
Great Britain N N Greece N N Hungary N N Ireland N N Ireland N N System Operator does charge non-domestic customers a low power factor surcharge A charge in c€/Kvarh is applied to the distributors/Terna for reactive energy withdrawn from the transmission grid/distribution grid exceeding a certain threshold of active energy. The charges are: -Reactive energy between 50% and 75% of active energy: 0,86 c€/Kvarh. Italy N Y Y Y The difference paid/received by Terna increases/decreases the amount of the ancillary services. There is also a charge issued by the distributors and paid by the final consumer for reactive energy. Italy N Y Reactive energy. Reactive energy. Italy N Y Reactive energy Stender the final consumer for reactive energy. Italy N Y Reactive energy. Reactive power tariffication between TSO				Power Plants are reimbursed for the
Great Britain N N Greece N N Hungary N N Ireland N N While not relevant to transmission, the Distribution System Operator does charge non-domestic customers a low power factor surcharge A charge in c€/Kvarh is applied to the distributors/Terna for reactive energy withdrawn from the transmission grid/distribution grid exceeding a certain threshold of active energy. The charges are: -Reactive energy between 50% and 75% of active energy: 0,86 c€/Kvarh. Italy N Y Italy N Y Italy N Y Italy N Y Reactive energy over than 75% of active energy: 1,1 c€/Kvarh. - Reactive energy over than 75% of active energy: 1,1 c€/Kvarh. The difference paid/received by Terna increases/decreases the amount of the ancillary services. There is also a charge issued by the distributors and paid by the final consumer for reactive energy withdrawn from the distribution grid exceeding a certain threshold of active energy. I atvia Y N				
Greece N N Hungary N N Ireland N N While not relevant to transmission, the Distribution System Operator does charge non-domestic customers a low power factor surcharge A charge in c€/Kvarh is applied to the distributors/Terna for reactive energy withdrawn from the transmission grid/distribution grid exceeding a certain threshold of active energy. The charges are: -Reactive energy to the energy: 0,86 c€/Kvarh. Italy N Y Y Y The difference paid/received by Terna increases/decreases the amount of the ancillary services. There is also a charge issued by the distributors and paid by the final consumer for reactive energy. Hatria X	Great Britain	N	N	
Hungary N N Ireland N N While not relevant to transmission, the Distribution System Operator does charge non-domestic customers a low power factor surcharge A charge in c€/Kvarh is applied to the distributors/Terna for reactive energy withdrawn from the transmission grid/distribution grid exceeding a certain threshold of active energy. The charges are: -Reactive energy between 50% and 75% of active energy: 0,86 c€/Kvarh. Italy N Y Y Preactive energy over than 75% of active energy: 1,1 c€/Kvarh. The difference paid/received by Terna increases/decreases the amount of the ancillary services. There is also a charge issued by the distributors and paid by the final consumer for reactive energy. I tatvia Y N Reactive energy.	Greece	N		
Ireland N N While not relevant to transmission, the Distribution System Operator does charge non-domestic customers a low power factor surcharge A charge in c€/Kvarh is applied to the distributors/Terna for reactive energy withdrawn from the transmission grid/distribution grid exceeding a certain threshold of active energy. The charges are: -Reactive energy between 50% and 75% of active energy: 0,86 c€/Kvarh. Italy N Y Italy N Y Reactive energy over than 75% of active energy: 1,1 c€/Kvarh. The difference paid/received by Terna increases/decreases the amount of the ancillary services. There is also a charge issued by the distributors and paid by the final consumer for reactive energy. Itatia X				
IrelandNNSystem Operator does charge non-domestic customers a low power factor surchargeA charge in c€/Kvarh is applied to the distributors/Terna for reactive energy withdrawn from the transmission grid/distribution grid exceeding a certain threshold of active energy. The charges are: -Reactive energy between 50% and 75% of active energy: 0,86 c€/Kvarh. - Reactive energy over than 75% of active energy: 1,1 c€/Kvarh. The difference paid/received by Terna increases/decreases the amount of the ancillary services. There is also a charge issued by the distributors and paid by the final consumer for reactive energy.LatviaXNNXReactive power tariffication between TSO				While not relevant to transmission, the Distribution
Italy N Y N Y Reactive energy over than 75% of active energy withdrawn from the transmission grid/distribution grid exceeding a certain threshold of active energy. The charges are: - Reactive energy between 50% and 75% of active energy: 0,86 c€/Kvarh. - Reactive energy over than 75% of active energy: 1,1 c€/Kvarh. The difference paid/received by Terna increases/decreases the amount of the ancillary services. There is also a charge issued by the distributors and paid by the final consumer for reactive energy. Latvia X N	Ireland	N	Ν	
ItalyNYA charge in c€/Kvarh is applied to the distributors/Terna for reactive energy withdrawn from the transmission grid/distribution grid exceeding a certain threshold of active energy. The charges are: -Reactive energy between 50% and 75% of active energy: 0,86 c€/Kvarh. - Reactive energy over than 75% of active energy: 1,1 c€/Kvarh. The difference paid/received by Terna increases/decreases the amount of the ancillary services. There is also a charge issued by the distribution grid exceeding a certain threshold of active energy.LatviaYNReactive energy over than 75% energy: 1,1 c€/Kvarh. The difference paid/received by Terna increases/decreases the amount of the ancillary services. There is also a charge issued by the distributors and paid by the final consumer for reactive energy.				
ItalyNYReactive energy over than 75% of active energy: 1,1 c€/Kvarh. The difference paid/received by Terna increases/decreases the amount of the ancillary services.ItalyNYReactive energy over than 75% of active energy: 1,1 c€/Kvarh. The difference paid/received by Terna increases/decreases the amount of the ancillary services. There is also a charge issued by the distribution grid exceeding a certain threshold of active energy.				
ItalyNYNItalyNYItalyNYNReactive energy over than 75% of active energy: 1,1 c€/Kvarh. - Reactive energy: 1,1 c€/Kvarh. The difference paid/received by Terna increases/decreases the amount of the ancillary services. There is also a charge issued by the distributors and paid by the final consumer for reactive energy.ItatviaYNNYReactive energy over than 75% of active energy: 1,1 c€/Kvarh. The difference paid/received by Terna increases/decreases the amount of the ancillary services. There is also a charge issued by the distributors and paid by the final consumer for reactive energy.ItatviaYNNN				
ItalyNYReactive energy over than 75% of active energy: 1,1 c€/Kvarh. The difference paid/received by Terna increases/decreases the amount of the ancillary services. There is also a charge issued by the distribution grid exceeding a certain threshold of active energy.LatviaXNNYReactive energy over than 75% of active energy: 1,1 c€/Kvarh. The difference paid/received by Terna increases/decreases the amount of the ancillary services. There is also a charge issued by the distribution grid exceeding a certain threshold of active energy.				
Italy N Y Reactive energy between 50% and 75% of active energy: 0,86 c€/Kvarh. Italy N Y energy: 0,86 c€/Kvarh. Italy N Y energy: 1,1 c€/Kvarh. The difference paid/received by Terna increases/decreases the amount of the ancillary services. There is also a charge issued by the distributors and paid by the final consumer for reactive energy withdrawn from the distribution grid exceeding a certain threshold of active energy. Itatyia Y N				
Italy N Y -Reactive energy between 50% and 75% of active energy: 0,86 c€/Kvarh. Italy N Y energy: 1,1 c€/Kvarh. The difference paid/received by Terna increases/decreases the amount of the ancillary services. There is also a charge issued by the distributors and paid by the final consumer for reactive energy withdrawn from the distribution grid exceeding a certain threshold of active energy. Latvia Y N				
Italy N Y Reactive energy: 0,86 c€/Kvarh. Italy N Y energy: 1,1 c€/Kvarh. The difference paid/received by Terna increases/decreases the amount of the ancillary services. There is also a charge issued by the distributors and paid by the final consumer for reactive energy withdrawn from the distribution grid exceeding a certain threshold of active energy. Latvia Y N				
Italy N Y - Reactive energy over than 75% of active energy: 1,1 c€/Kvarh. The difference paid/received by Terna increases/decreases the amount of the ancillary services. There is also a charge issued by the distributors and paid by the final consumer for reactive energy withdrawn from the distribution grid exceeding a certain threshold of active energy. Latvia Y N				
Italy N Y energy: 1,1 c€/Kvarh. The difference paid/received by Terna increases/decreases the amount of the ancillary services. There is also a charge issued by the distributors and paid by the final consumer for reactive energy withdrawn from the distribution grid exceeding a certain threshold of active energy. Latvia Y N				
The difference paid/received by Terna increases/decreases the amount of the ancillary services. There is also a charge issued by the distributors and paid by the final consumer for reactive energy withdrawn from the distribution grid exceeding a certain threshold of active energy. Net the distribution between TSO	ltalv	N	V	
Increases/decreases the amount of the ancillary services. There is also a charge issued by the distributors and paid by the final consumer for reactive energy withdrawn from the distribution grid exceeding a certain threshold of active energy. Latvia Y N Reactive power tariffication between TSO	пату		'	
Image: service				
Latvia Y N There is also a charge issued by the distributors and paid by the final consumer for reactive energy withdrawn from the distribution grid exceeding a certain threshold of active energy. Latvia Y N Reactive power tariffication between TSO				
distributors and paid by the final consumer for reactive energy withdrawn from the distribution grid exceeding a certain threshold of active energy. N Reactive power tariffication between TSO				
Image: state stat				
distribution grid exceeding a certain threshold of active energy. Reactive power tariffication between TSO				
I atvia V N Reactive power tariffication between TSO				
Reactive power tariffication between TSO				•
Land DSO not applied in Latvia Popotivo	1 · · · · · · · · · · · · · · · · · · ·	1	1	Reactive power tarittication between TSO
and DSO not applied in Latvia. Reactive	Latvia	Y	N	



· · · · ·			
			power tariff exist only for consumers, in cases where phase factor $tg\phi$ is above 0,4: reactive power tariff for consuming is
			4,27€/MVArh (if tgφ≥0,4). Tariff for reactive power generation to the transmission network
			is 12,81€/MVArh.
Lithuania	Y	Ν	Tariff is paid by consumers above ≥30kV except households. Tariff is 0.516 €/MVarh for consumed 1 MVarh and 1.03 €/MVarh for generated 1 MVarh
Luxembourg	Ν	Y	A penalty of 11.16 €/MVarh is applied in case the average cos φ per ¼ hour is below 0.9
			Reactive energy penalties are applied for
FYROM	Ν	Y	every excessive consumption of reactive energy when it exceeded 33% of the active power. Penalties are not paid when the value of reactive power doesn't exceed 33% of Active power.
Netherlands	Ν	N	Cos fi has tot be between 0.8 and 1.0. Regulation doesn't apply to agreements between the TSO and customers/DSO about reactive energy. This subject is included in the connection contract.
Northern Ireland	Ν	N	Currently no direct charge for reactive energy
			Reactive tariffs are applied in connection
Norway	Y	N	points where reactive load creates a problem on the system. Tariff rate is 25 NOK (=3,2 €) /kVAr (rounded off to the nearest 20 MVAr)
			Since the 1 st January 2011 PSE Operator SA have applied in transmission tariff additional fees for excess take-off of passive energy by final consumers supplied from the high voltage network and passive energy fed into the transmission network by them. The charge is calculated for each MVahr of passive energy taken-off the HV network when phase factor tg ϕ is above 0,4 and for each MVahr of passive energy fed into the transmission network regardless the value of phase factor. The charge for excess take-off passive energy (above tg ϕ =0,4) is calculated according to the following formula:
Poland	Ν	Y	$O_b \bullet k \mathscr{S}_{Crk} \overset{\sim}{\longrightarrow} \frac{1 \mathscr{K} g^2}{1 \mathscr{K} g^2} \overset{\sim}{} \Re 1 \overset{\checkmark}{} A$
			where: k – coefficient equal 0.5, C_{rk} – unit price of active energy, determined in transmission tariff, tg ϕ – real phase factor, measured value in a period used for settlement of the charges for excess take-off of passive energy, tg ϕ_o – value of phase factor = 0,4 determined in a Agreement between PSE Operator SA and final consumer, A – amount of active energy taken-off the transmission network by final customer in a settlement period. The charge for passive energy fed into



T			1
			transmission network (capacity reactive
			energy) is calculated as a product of the
			amount of passive energy, the price of active
			energy C _{rk} and coefficient k=0.5.
			The reactive energy consumed outside the off-
Portugal	N	Y	peak hours, is charged as follows: 0,00 €/MVArh, if tgφ <0,4
ronugai	IN	•	$17,40 \notin MVArh$, if 0,4 < tg ϕ <0,5
			52,20 €/MVArh, if tgφ > 0,5
_	Ň		The difference of the quantity between
Romania	Y	N	cosφ=0.92 and cosφ=0.65
			All consumers of energy on HV grid except
			auxiliary power for power plants are charged for
			reactive energy. If consumed reactive energy
			exceeds level of $\cos\varphi=0.95$ the charge for the
Serbia	Y	Y	exceeding reactive energy is double.
			The base reactive energy tariff is
			1,08EUR/MVArh
			The reactive energy tariff for $\cos\varphi < 0.95$ is
			2,16EUR/MVArh
Slovak Republic	N	N	
Slovenia	Y	Y	If Cos fi < 0.95 a penalty is charged in
			amount of 6,26 €/MVarh A charge in €/MVArh is applied to the reactive
			energy consumption exceeding the 33% of active
			energy consumption. The charges are the
Spain	Ν	Y	following:
			From 1 st January 2010
			41, 554 €/MVArh 0.80 < cosφ<0,95
			62.332 €/MVArh cosφ<0,80
Sweden	N	N	Limits set per point of connection
			Swissgrid distinguishes active and passive
			participants. Depending on the behavior
			(compliance or non-compliance) the following
			tariffs resp. remuneration rates are applied:
			Active Passive
Switzerland	Y	N	$\begin{array}{c} non \\ compliant \\ compliant \end{array} \qquad \begin{array}{c} cos\phi < 0.9 \\ cos\phi > 0.9 \end{array}$
			Tariff 0.30* 0.61** 0.61**
			* Remuneration rate for active participants for reactive
			energy supplied according to requirements
			** Individual AS tariff for reactive energy



Black-Start

The ability of a generating unit to go from a shutdown condition to an operating condition and start delivering power without assistance from the electric system.

CAPEX

Capital cost.

Cross-border congestion

Congestion produced in the transmission network between countries or TSO control areas.

Energy-related components

Components of charges that are allocated according to the energy consumed, offtaken or injected (consumption and offtaken energy can be different in case that generation is connected to the same transmission access point).

First Connection charges

Charge for the party (producer or consumer) that wants to be connected to the transmission network.

G component

Transmission tariff component applied to generation (producers).

Internal congestion

Congestion produced in transmission network within a country or TSO control area.

ITC

Inter TSO Compensation, costs or revenues for Transmission System Operators (TSOs) as a result of inducing or hosting cross-border flows of electricity.

L component

Transmission tariff component applied to load (consumers).

Locational signals

Economic signals for efficient location of generation and consumption.

Losses

In this document the term losses refers to transmission losses which are the energy losses that occur in the transmission system as a result of the system operating conditions (MW and MVAr flows, Voltage levels, system topology...). Measured losses can be different, higher or lower than the real losses due to measurement errors and even accounting mistakes.

OPEX

Operational costs.

Power-related components

Components of charges that are allocated according to contracted power and/or peak power which is consumed, offtaken or injected.

Primary Reserve

Power available in the generators which is reserved to respond to frequency changes and which have a very fast response time. Keeping these reserves creates costs that are charged to the users one way or another.

Public Service Obligation

Public Service Obligations (PSOs) are compulsory services the Regulators apply to companies in the public interest.

The transmission system operator and grid owners are subject to a number of PSOs. Examples include:



- supply security;
- o payment of subsidies for environmentally-friendly electricity; and
- o research and development of environmentally-friendly production technology.

Stranded costs

Stranded costs have to do with the transition from a regulated to a more competitive market.

Seasonal/Time-of-day differentiation

Tariff rate differentiation related to season of year or time-of-day or type of day (working day/holiday).

Secondary reserve

Power available in the generators which is reserved to respond to frequency changes and which have a higher time of response than primary reserves. Keeping these reserves creates costs that are charged to the users one way or another.

System balancing

This system service which involves activating secondary and tertiary reserves, is used for correcting in real time, energy deviations from the values specified in contractual schedules of market participants.

System Services or Ancillary Services

Interconnected Operations Services identified as necessary to effect a transfer of electricity between purchasing and selling entities and which a provider of transmission services must include in an open access transmission tariff.

Tertiary reserve

Power available from generators which is reserved to respond to frequency changes which are manually activated. Keeping these reserves creates costs that are charged to the users one way or another.

Voltage Control and Reactive Power

The purpose of this system service is to maintain voltage in the power system within the allowed limits and to control flows of reactive power in the network. Voltage and reactive power control is carried out by producing reactive energy in power plants, by using compensation devices and by changing transformer transmission ratios.

Voltage levels

Voltage levels of the transmission networks vary across the Member States, in particular the lowest voltage level which is classified as transmission network varies largely. However, in all Member States the voltage levels of 220 kV and above are included as transmission network.

