ENTSO-E Overview of transmission tariffs in Europe: Synthesis 2010 (Updated version with final data)



This study was achieved by the ENTSO-E Working Group Economic Framework:

Drafting team: Mauricio Remacha (Coordinator, Spain), Andrzej Bartosik (Poland), Oliver John (Germany).

Fonck Pascale (Convenor, Belgium), Bruno De Wachter (Secretary, Belgium), Pavel Šolc (Czech Republic), Nadja Ballauf (Germany), Peter Scheerer (Germany), Steffen Hofer (Germany), Jerome Dejaegher (France), Steffen Østermark (Denmark), Daniela Dembech (Italy), Mirela Dutoiu (Romania), Maria José Clara (Portugal), Efthimia Chassioti (Greece), Zsuzsanna Hodi (Hungary), Mark Needham (Ireland), Roberts Hedd (Great Britain), Andreas Schreiber (Switzerland), Alexander Meinhart (Austria), Jukka Metsala (Finland), Vincenc Kozar (Slovenia), Anders Larsson (Sweden), Antons Kutjuns (Latvia), Giedrus Radvila (Lithuania), Peep Soone (Estonia), Steinar Aksnes (Norway), Oscar Tessensohn (Netherlands), Hristo Boyadzhiev (Bulgaria), Jan Orac (Slovak Republic), Roby Gengler (Luxemburg), Igor Jurisevic (Serbia), Aleksandar Milisa (Bosnia and Herzegovina), Izabela Netkova (FYROM), Kristina Mravak Knezić (Croatia), Mark Copley (ENTSO-E).

Important notice:

This document is intended to provide a basic representation of electricity transmission tariffs in Europe. This representation is based on several selections and conventions, highlighted in the scope of this document, and on the information provided by the individual Transmission System Operators.

Acknowledging the fact that different schemes to set electricity transmission tariffs are applied in Europe, the reader is invited to refer to these differences when comparing the positions of transmission tariffs in different countries.

The report is based on publically available data. ENTSO-E provides this information to enhance understanding. If errors are brought to our attention, we will try to correct them. However, ENTSO-E, ENTSO-E members and ENTSO-E representatives accept no responsibility or liability whatsoever relating to the use of information presented in this report.



Table of contents

Background	4
Methods and hypotheses chosen for ENTSO-E overview	5
Main characteristics of the TSO tariffs in Europe	6
Comparison of transmission tariffs: sum of generation and load fees	7
Costs included in the comparison transmission tariffs	9
Comparison of transmission tariffs: split between components related to activities and other regulatory charges	
Energy-related components and power-related components in the transmissio	
Range of G components paid in 2010 by producers across Europe	13
Range of L components paid in 2010 by load across Europe	14
Comparison of transmission tariffs G+ L: impact of utilisation time	15
Comparison of transmission tariffs G+ L: impact of location	16
Components of transmission tariffs	17
Transmission tariffs evolution only TSO costs	19
Transmission tariffs evolution including non TSO costs	20
Appendices	21
Appendix 1: Voltage level operated by TSO	22
Appendix 2: Comparison of network losses	
Appendix 3: Comparison of system services	
Appendix 4: Definition of the tariff areas in countries with generation/consugeographic zonal differentiation (i)	ımption
Appendix 5: Other regulatory charges not directly related to TSO activities	27
Appendix 6: First connection charges	29
Appendix 7: Special tariffs	31
Appendix 8: Treatment Final Customers vs Distribution System Operators	33
Appendix 9: Reactive Energy	36
Glossary of terms	39



Background

- ☐ Transmission tariffs are one of the key elements of the International Electricity Market. There is no single "right solution" for recovering costs. Different methods will have to work side-by-side for the time being. Experience will then determine the possible degree of harmonization of the underlining principles for setting transmission charges to be achieved in the future.
- ☐ This report contains a comparative overview of 2010 transmission tariffs for 32 European countries in order to understand the components of the transmission tariffs and other regulatory charges recovered or invoiced by TSOs, but not directly related to TSOs' activities.
- ☐ In order to be comparable, as far as possible, the tariffs taken into account cover all of the energy transmission charges, meaning that it includes not only components related to TSO activities but also other regulatory charges not directly related to transmission costs which are covered through different mechanisms in each country. The components taken into account are:
 - infrastructure charges (operation and capital),
 - loss compensation costs,
 - internal congestion costs (but no costs of auctions or market splitting),
 - costs of supply of system services,
 - costs of system balancing,
 - other regulatory charges e.g. stranded costs, incentives for renewable,... if any.
- □ It must be noted that only one aspect of the regulation (tariff) is covered and the ENTSO-E overview does not take into account the differences between countries in areas such as quality of service, main technical characteristics and environment of the networks are concerned (e.g. consumption density, generation location,..).



Methods and hypotheses chosen for ENTSO-E overview

Taking into account the «whole» of the tariff: adding, if necessary, both the invoices applied to the load (L) and to the generation (G), assuming they produce and consume the energy they had in their programs (without individual deviations).
Voltage levels :
 voltage levels of the transmission networks vary across Europe, in particular the lowest voltage level which is classified as transmission network varies largely (see Appendix 1: Voltage level operated by TSO)
to deal with this circumstance, two main cases are taken:
 the producer and consumer are both connected to the EHV (Extra High Voltage) network (400 kV- 220 kV)
 because in some countries transmission tariffs are applied to the HV (High Voltage) voltage range 150-50 kV or because no load is connected to EHV network, tariffs for these voltages have been compared for these countries too.
☐ For the comparison of transmission tariffs, the following base case is taken into account:
 5000 h utilization time that includes day hours of working days
the typical load considered is eligible and has a maximum power demand of 40 MW when it is connected at EHV and a maximum power demand of 10 MW when it is connected at HV
for countries with location signals, an average value has been taken.
In addition to the base case, some examples are calculated in order to take into account the variation of tariffs according to:
 the location of the generation and load (south or north of the country, same area / differentiated area)

- the load's utilization time (the load is considered to first consume during day hours)

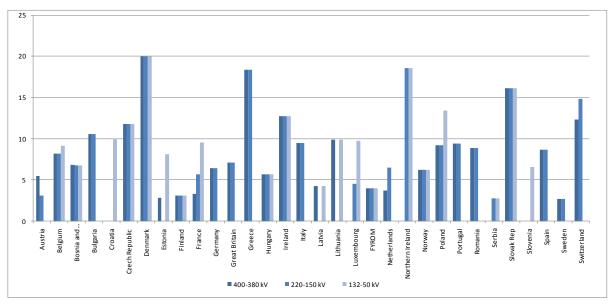


	Sharing of network operator charges		Price	signal	Are losses	Are system services
	Generation	Load	Seasonal / time-of-day (1)	Location	included in the tariffs charged by TSO?	included in the tariffs charged by TSO?
Austria	15%	85%	-	-	Yes	Through a specific component to generators
Belgium	0%	100%	xxx	-	Not included for grid >=150 kV	Tariff for ancillary services
Bosnia and Herzegovina	0%	100%	-	-	No	No
Bulgaria	0%	100%	-	-	Yes	Yes
Croatia	0%	100%	х	-	Yes	Yes
Czech Republic	0%	100%	-	-	Yes	Yes
Denmark	5%	95%	-	-	Yes	Yes
Estonia						
Finland	11%	89%	х	-	Yes	Yes
France	2%	98%	-	-	Yes	Yes
Germany	0%	100%	_	-	Yes	Yes
Great Britain	27% TNUoSTariff (2) 50% BSUoSTariff (2)	73% TNUoS Tariff 50% BSUoS Tariff	xx	TNUoS - locational; BSUoS - non-locational	No, recovered in the energy market	Included in BSUoS Tariff
Greece	0 % Use of system 0 % Uplift charges	100 % Use of system 100 % Uplift charges	х	-	No, recovered in the energy market	Included in Uplift charges
Hungary	0%	100%	-	-	Yes	Tariff for ancillary services
Ireland	20%	80%	-	Generation only	No, recovered in the energy market	Yes
Italy	0%	100%	-	-	No, recovered in the energy market	Yes
Latvia	0%	100%			Yes	Yes
Lithuania	0%	100%	-	-	Yes	Yes
Luxembourg	0%	100%	-	-	Yes	Yes
FYROM	0%	100%	-	-	Yes	Yes
Netherlands	0%	100%	-	-	Yes	Tariff for ancillary services
Northern Ireland	25%	75%	XXX	-	No	Tariff for ancillary services
Norway	25%	75%	XXX (via losses)	Location	Yes	Yes
Poland	0,60%	99.4%	-	-	Yes	Yes
Portugal	0%	100%	xx	-	No, included in energy price	No, included in energy price
Romania	20,69% use of system 0% system	79,31% use of system 100% systems	-	6 G zones =6 G tariffs values 8 L zones =8 L	Yes	Tariff for ancillary services
•	services	services			.,	.,
Serbia	0%	100%	Х	-	Yes	Yes
Slovak Rep.	0%	100%	-	-	Through a specific fee	Through a specific fee
Slovenia	0%	100%	XX	-	Yes	Tariff for ancillary services
Spain	0%	100%	xxx	-	No, included in energy price	No, included in energy price
Sweden	24%	76%	-	Location	Yes	Yes
Switzerland	0%	100%	-	-	By a separate tariff for losses	By separate tariffs for ancillary services

- (1) The "X" indicates time differentiation. With one "X", there is only one time differentiation ("day-night", "summer-winter" or another one). With two "X" (or more), there are two (or more) time differentiations.
- (2) TNUoS: Transmission Network Use of System; BSUoS=Balancing Services Use of System



Euro per MWh



Remarks:

- In this chart three voltage ranges are taken (see Methods and hypotheses chosen for ENTSO-E overview on page 5).
- For those countries where more than one transmission tariff is applied for the different transmission voltage levels, one different bar for each tariff applied to the corresponding voltage level is represented.
- The example taken for this comparison is the base case (see Methods and hypotheses chosen for ENTSO-E overview on page 5).
- The charges taken into consideration for this comparison are included in the table on page 9.
- Other regulatory charges are included.

- Austria: L includes the usage of the grid. G however includes secondary control these are quite different components which should be considered separately.
- Belgium: The cost of losses has been added, but is not included in the TSO-tariffs for users connected at EHV.
- Bosnia and Herzegovina: In Bosnia and Herzegovina there are two separate companies: NOS BiH (responsible for the system operation ISO) and Elektroprenos BiH (owner of transmission grid Transco). In this report synthetic tariff of TSO (just for comparison purpose) are sum of ISO and Transco tariff. System services and losses not purchased by the ISO and it is not included in synthetic TSO tariff. Cost for those services are part of end user price and suppliers pays it directly to the providers of ancillary services.
- Bulgaria: The Bulgarian TSO is not the owner of the grid and the transmission tariff is divided into two components: tariff 1 for "access to the grid" that has to be paid to ESO and tariff 2 for "transmission" that has to be paid to NEK in its capacity of Transmission Company and owner of the transmission assets. The service "Operation of the Transmission network" is performed by ESO on the basis of a service contract with NEK. The figures comprise both tariffs.
- Denmark: Weighted average between Denmark West and Denmark East.
- Germany: weighted average of the TSOs operating in Germany, KWK-G surcharge (combined cycle co-generation) not included.
- Greece: Transmission losses are paid by those who inject energy in the transmission system (generators and importers), however an estimated cost has been included here for comparison purposes. The purchasers pay just the adjustment for losses.



- France: Charge corresponding to the "220-150" voltage level (highest voltage level with statistically representative data).
- Ireland: transmission losses are accounted for in the market however purely for comparison purposes an estimated charge has been included in these figures.
- Italy: The unitary price of "System services" includes some pass through components (some of which are calculate ex post and other ones calculated ex ante) and the component to remunerate Terna for dispatching activities (DIS) as better explained in remarks to table "Components of transmission tariffs".
- Northern Ireland: transmission losses are accounted for in the market however purely for comparison purposes an estimate is included.
- Norway: Norwegain tariffs are independent of voltage level and utilization time.
- Spain: System services and losses are not included in the transmission tariff as they are recovered in the energy price in the market. They have been included only for comparison purposes.
- Switzerland: Transmission tariffs in Switzerland are the same on both voltage levels 400kV and 220kV. As the consumption of the end user connected to the 220kV grid is lower than the consumption of the end user connected to the 400kV grid, in this example, the fixed and the power components of the tariff have more weight.



	OPEX						System	rservices				CAPI	EX	
	except													
	system-									Voltage			_	
	services,		пс	D	0	T	Internal	Congestion	Divis	Control			Return on	
	losses and ITC	Losses	cost/revenue	Primary reserve	Secondary reserve	Tertiary reserve	Congestion management	management on interconnections	Black -Start	Reactive	System Balancing	Depreciation	capital invested	Other
Austria	C	C	C/B	N	C	N	management C	C/B	-Start	C	N	C	C	N
	C	C	C/B	C	C/B		C	C/B	C	C			C	Y
Belgium	C	C	C/B	C	C/B	C/B C	N	C/B	C	C	N	C	C	
Bosnia & Herzegovina		_		_		-					N			N
Bulgaria	С	С	С	C (capacity	C (capacity)	C (capacity)	N	С	С	С	N	С	С	N
Croatia	С	С	N	N	С	С	С	С	С	С	C/B	С	С	С
Czech Rep.	С	С	C/B	С	С	С	С	N	С	С	N	С	С	С
Denmark	С	С	C/B	С	С	С	C/B	C/B	С	С	C/B	С	С	C/B
Estonia	С	С	С	N	N	С	N	N	С	С	N	С	С	N
Finland	С	С	С	N	N	С	С	С	С	С	N	С	С	С
France	С	С	С	С	С	N	С	N	С	С	N	С	С	С
Germany	С	С	C/B	С	С	С	С	C/B	С	С	N	С	С	С
Great Britain	C	N	N	С	С	С	С	С	С	С	С	С	С	N
Greece	С	С	N	С	С	N	N	С	N	N	N	С	O	С
Hungary	С	С	C/B	С	С	С	С	C/B	С	С	C/B	С	С	N
Ireland	С	С	N	С	С	С	N	N	С	С	N	С	C	N
Italy	С	С	С	С	С	С	С	N	С	С	С	С	С	N
Latvia	С	С	С	С	С	С	N	N	N	С	N	С	С	N
Lithuania	С	С	С	N	С	С	N	N	С	С	N	С	С	N
Luxemboura	С	С	C/B	С	С	С	С	С	С	С	С	С	С	N
FYROM	С	C/B	С	N	С	С	N	С	С	N	N	С	С	N
Netherlands	С	С	C/B	N	C/B	C/B	C/B	N	С	С	С	С	С	N
Northern Ireland	С	С	N	С	С	С	N	N	С	С	N	CAPEX	C	N
Norway	С	С	С	С	N	N	С	С	N	N	N	С	С	N
Poland	С	C	С	C	С	С	С	N	С	С	С	С	C	C*
Portugal	C	Ċ	C/B	C/B	C/B	C/B	N	N	C/B	C/B	N	C	C	С
Romania	C	Ċ	C/B	N	С	С	С	C/B	С	С	N	C	C	C
Serbia	C	C	C/B	C	C	C	C	C/B	C	C	C	C	C	N
Slovak Rep	C	C	C/B	C	C	C	N	N	C	C	N	C	C	N
Slovenia	C/B	C	C/B	N	C	C	С	C/B	C	C	N	C/B	C/B	C/B
Spain	C	C	C	C	C	C	C	С	C	C	C	C	C	C
Sweden	C	C	C/B	N	N	C (2/5)	C	C/B	C	C	N	C	C	N
				C/B ¹	C/B ¹	C/B ¹	C/B ¹	C/B ¹	C/B ¹	C/B				C ²
Switzerland	С	C/B	С	C/B	C/B	C/B	C/B	C/B	C/B	C/B	N	С	С	C

- Where:

- o C if costs are covered by the transmission invoice
- C/B if costs less benefits are covered by the transmission invoice (C/B indicates whether certain costs covered by the tariff are also compensated by revenues. Intuitive examples are ITC, congestion costs and balancing. For instance if congestion rents are deducted from congestion costs, then the residual amount to be covered by tariffs is obtained. In this case the corresponding entry in the matrix would be C/B and not only C)
- o N if the costs are not included in the transmission invoice

Remarks:

 This table contains an indication of different costs covered by charges that have been included in the calculation of the price used for the comparison. Some of these charges may not be included in the TSO transmission tariff.

- Austria:
 - Primary Reserve: According to the Austrian legal framework every generator with a max. capacity > 5 MW has to provide primary reserve.
 - System Balancing and Tertiary Reserve: The difference between the two expressions "tertiary reserve" and "balancing energy" is specific to the Austrian system. The TSO has nothing to do with the settlement of the system balancing.
- Bosnia and Herzegovina: The synthetic price for transmission system operation includes:
 Transco tariff (cost related to the maintenance of transmission grid), ISO tariff (cost related to the ISO operation), system service cost (the end users pay directly to the providers of ancillary services), cover of energy of losses (the end users pay directly to the providers of ancillary services)
- Bulgaria: Primary, Secondary and Tertiary reserves only include cost for capacity.
- Germany: Secondary reserve and Tertiary reserve, cover costs for capacity only.



Hungary:

- Total congestion rents on inter-connections are taken into account by regulatory authorities when approving the methodology for calculating network tariffs for the OPEX of system operation - not system-services - similar to ITC. This revenue always reduces the next year's tariff.
- The difference between the realized and planned (at the tariff determination) profit of the system balancing reduces/increases the next second year's tariff for ancillary services.
- Latvia. Transmission tariffs in Latvia are the same on both high voltage levels 330kV and 110kV.
- Nordic countries: "Secondary reserve" does not exist in the Nordic countries, with the exception of Denmark West, which is connected to the continental system
- Poland: Stranded costs i.e. cost resulting from compensations paid to energy producers for dissolving (early termination) long term energy sales contracts concluded in the past with a single buyer company. The long term contracts obliged energy producers to modernize their production units, adjusting them to environmental standards. Those costs are recovered by a transitory charge in the Tariff..
- Portugal: Losses costs and system-services costs are not recovered by a regulated tariff they are recovered in the energy.
- Spain: System services and losses are not included in the transmission tariff as they are recovered in the energy price in the market. They have been included only for comparison purposes.

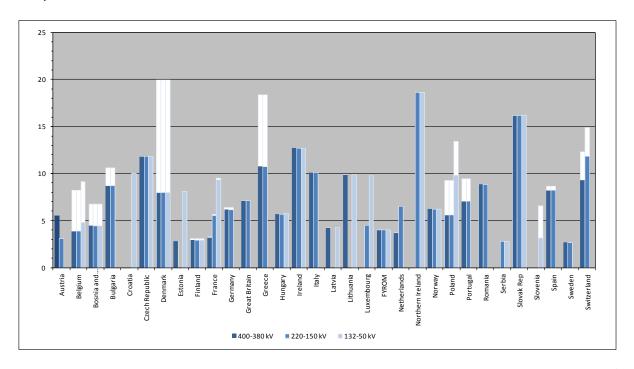
- Switzerland:

- O Partly recovered by power plants with a minimum of 50 MW In fact, the cost block general ancillary services (general AS) is charged to all distribution system operators with end consumers in their grids as well as to end consumers that are directly connected to the transmission system. The amount of the general AS costs charged to them is determined based on the tariff of 0.4 Rp./kWh as stipulated by ElCom. In accordance with this and an earlier ElCom ruling, Swissgrid charges power plants with an electricity output of at least 50 MW for the costs for general ancillary services which exceed the above mentioned 0.4 Rp./kWh, according to their share of gross energy production. ElCom ordered a billing rate of 0.42 Rp./kWh (on-account billing rate for power plants with an electricity output of at least 50 MW).
- o ² Cost-covering feed-in remuneration fee



Comparison of transmission tariffs: split between components related to TSO activities and other regulatory charges

Euro per MWh



- Costs related to TSO activities: infrastructure (capital and all operation charges), losses, system services, congestion.
- Other regulatory charges not directly related to TSO activities: stranded costs, public interest contribution, renewable energy and other. Detailed in appendix 5.

Remarks:

- In this chart three voltage ranges are taken into consideration (see Methods and hypotheses chosen for ENTSO-E overview on page 5).
- For those countries where more than one transmission tariff is applied for the different transmission voltage levels, it results in one different bar for each tariff applied to the corresponding voltage level.
- The example taken for this comparison is the base case (see Methods and hypotheses chosen for ENTSO-E overview on page 5).



Energy-related components and power-related components in the transmission tariff

	Power part	Energy part		Power part	Energy part
	18%	82%		65%	35%
Austria			Latvia		
	23%	77%		0%	100%
Belgium			Lithuania		
	35%	65%		45%	55%
Bosnia Erzegovina			Luxembourg		
	0%	100%		0%	100%
Bulgaria			FYROM		
	23%	77%		63%	37%
Croatia			Netherlands		
	39%	61%		39%	61%
Czech Republic			Northern Ireland		
	0%	100%		66%_	34%
Denmark			Norway		
	0%	100%		68%	32%
Estonia			Poland		
	0%	100%	_	56%	44%
Finland			Portugal		
_	38%	62%		0%	100%
France			Romania		
	83%	17%	•	37%	63%
Germany			Serbia		
0	60%	40%	011.511	27%	73%
Great Britain	222/	740/	Slovak Republic	= 00/	
0	29%	71%	Clavania	72%	28%
Greece	201	1000/	Slovenia	5.40/	400/
Циравти	0%	100%	Spain	54%	46%
Hungary	2.40/	000/	Spain	220/	500/
Ireland	34%	66%	Switzerland	33%	58%
II CIAIIU	0%	100%	Switzerialiu	59%	41%
Italy	070	100%	Sweden	J970	41%
italy			Sweuen		

Remarks:

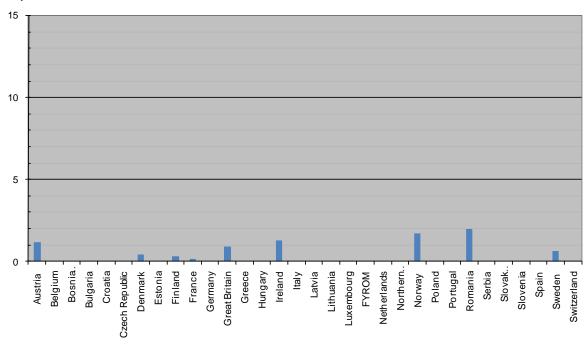
- The example taken for this comparison is the base case (see Methods and hypotheses chosen for ENTSO-E overview on page 5).
- For any transmission system user connected to the highest voltage level in each country.
- The values have been rounded.

- Belgium: the cost of losses has been added, but is not included in the TSO-tariffs for users connected at EHV.
- Bosnia and Herzegovina: The above ratio apply only for Transco tariff (cost related to the maintenance of transmission grid)
- Germany: weighted average, KWK-G surcharge (combined cycle co-generation) not included.
- Norway: not available.
- Poland: Values given include other burdens, i.e. not only TSO related costs. The share without other burdens would be respectively 47 % (power) and 53% (energy).
- Spain: percentages corresponding only to access tariffs without losses and system services.
- Switzerland: The fix part of the tariff for this example with one connection point represents 9%.



Range of G components paid in 2010 by producers across Europe

Euro per MWh



Remarks:

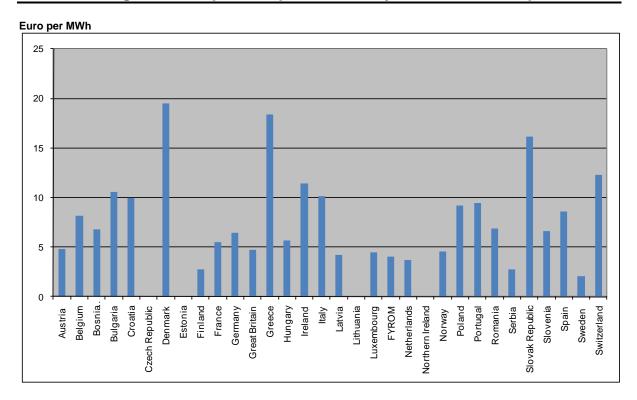
- The example taken for this comparison is the base case (see Methods and hypotheses chosen for ENTSO-E overview on page 5).
- For any transmission system user connected to the highest voltage level in each country.

Country remarks:

- Great Britain: Generation tariffs range from 25.59 €/kW in West Scotland to -7.20 €/kW in Central London. The average weighted TNUoS generation tariff is around 4.56 €/kW. The contribution from BSUoS charges has not been included.



Range of L components paid in 2010 by load across Europe



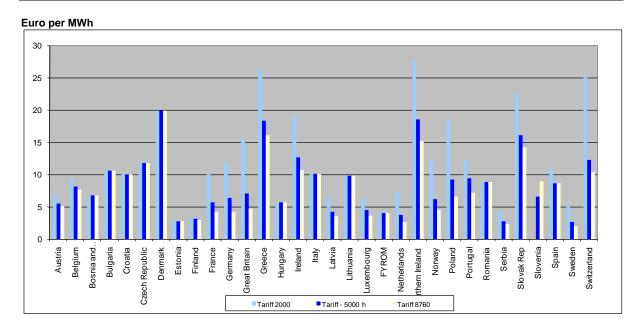
Remarks:

- The example taken for this comparison is the base case (see Methods and hypotheses chosen for ENTSO-E overview on page 5).
- For any transmission system user connected to the highest voltage level in each country.
- Other regulatory charges are included

- Great Britain: Demand tariffs range from 6.59 €/kW in the North Scotland to 30.05 €/kW in the Central London zone. The weighted average TNUoS demand tariff is around 23.50 €/kW. The contribution from BSUoS charges has not been included.
- France: Charges corresponding to the "220-150" voltage level (highest voltage level with statistically representative data)
- Greece: Transmission losses are paid by those who inject energy in the transmission system (generators and importers), however an estimated cost has been included here for comparison purposes
- Italy: This figure includes the component to remunerate Terna for dispatching activities...
- Spain: System services and losses are not included in the transmission tariff as they are recovered in the energy price in the market. They have been included only for comparison purposes.



Comparison of transmission tariffs G+ L: impact of utilisation time



Remarks:

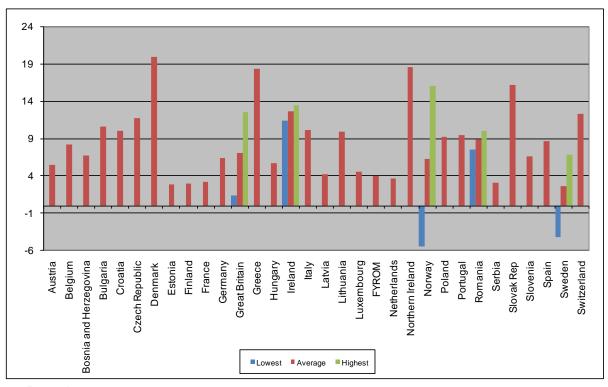
- The example taken for this comparison is the base case (see Methods and hypotheses chosen for ENTSO-E overview on page 5) but taking into account the effect of the utilization time.
- For any transmission system user connected to the highest voltage level in each country.
- Other regulatory charges are included.

Country Remarks:

- Estonia: Seasonal tariff only for 110 kV



Euro per MWh

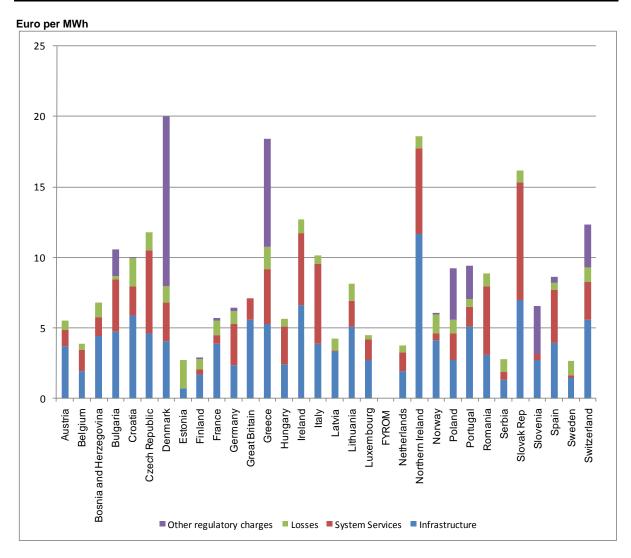


Remarks:

- The example taken for this comparison is the base case (see Methods and hypotheses chosen for ENTSO-E overview on page 5).
- For any transmission system user connected to the highest voltage level in each country.
- Other regulatory charges are included
- See also Appendix 4. Definition of the tariff areas in countries with generation/consumption geographic zonal differentiation.



Components of transmission tariffs



Remarks:

- The figures in the chart are estimates of the value of each final price component.
- The base case is taken (see Methods and hypotheses chosen for ENTSO-E overview on page 5).
- System services include system balancing where it applies.
- For any transmission system user connected to the highest voltage level in each country.

- Bosnia and Herzegovina: Infrastructure cost (Transco tariff), System services (ISO tariff and cost of system services), Losses (cost of losses)
- For Netherlands and Czech Rep., the price of losses is not public so the value taken is an average within the range in which it is included (see Appendix 2: Comparison of network losses)
- France: there is no specific allocation of system services or losses cost to any specific tariff, the values here are purely indicative.
- Great Britain: data for losses are not available.
- Greece: Transmission losses are paid by those who inject energy in the transmission system (generators and importers), however an estimated cost has been included here for comparison purposes.
- Hungary: Losses are part of transmission system operation tariff. It is set in the justified cost of losses by the Regulator in the yearly tariff.



- Netherlands: the cost of losses is part of the transmission tariff so the value of the chart is only estimation.
- Portugal: system services include cross border tariff.
- Ireland: transmission losses are accounted for in the market however an estimated cost has been included here purely for comparison purposes.
- Italy:

"System Services" includes the following items that are pass-through components.

- UPLIFT: charge for provision of dispatching service.
- UESS: charge paid to must run Production Units
- INT: charge paid to final clients which provide service of load interruption
- CD: charge paid to Production Units for availability of production power.

Whereas

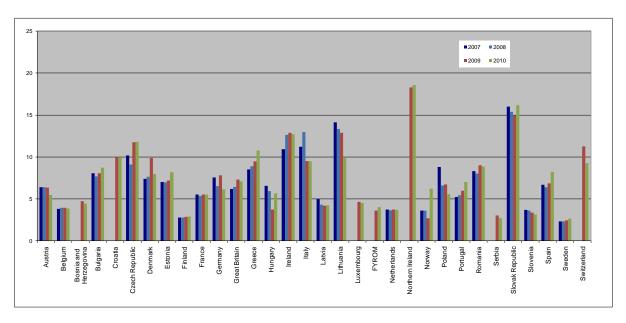
- DIS is the component to remunerate Terna for dispatching activities equal to 0,164 €/MWh.
- FYROM: the splitting of the total invoice is not available.
- Spain: System services and losses are not included in the transmission tariff as they are recovered in the energy price in the market. They have been included only for comparison purposes.
- Slovenia: losses included in the transmission fee, no splitting available
- Switzerland:
 - System services: cover general ancillary services and part(without loss compensation) of individual ancillary services
 - o Other costs: Cost-covering feed-in remuneration fee



Transmission tariffs evolution only TSO costs

Constant Euros of 2010

Euro per MWh



Remarks:

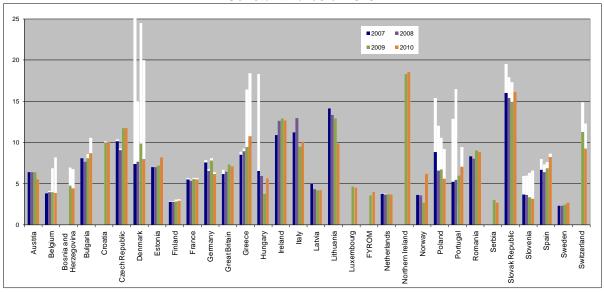
- The base case is taken (see Methods and hypotheses chosen for ENTSO-E overview on page 5).
- Prices updated to € 2010 (31st December).
- CPI used for each country is the published in Eurostat.
- For countries not in the Euro zone the exchange rate to € in December 31st 2010 is used.
- For any transmission system user connected to the highest voltage level in each country.

- Demark:
 - o Danish transmission tariffs are based on estimated (budget) costs and revenues.
 - As Energinet.dk's economy is based on a break.even priciple, under- or overabsorption due to differences between estimated costs and realized costs in earlier years, are to be calculated into the tariffs. In 2009 an underabsorption of 0,7 £/MWh was calculated into tariffs. In 2010 an overabsorption of 0,9 €/MWh is calculated into tariffs.
 - Congestion Rents and auction revenues are estimated 0,8 €/MWh lower than in 2009.
 - System services are estimed 0,8 €/MWh lower than in 2009 and losses are estimated a bit lower.
- Germany: Comment: Since 01st of January 2010 costs for balancing of renewables are excluded from the network tariff and charged by a separate
- Norway: The price change 2009-2010 is caused by higher infrastructure costs from investments; higher power cost (losses) and underestimated tariffs earlier year.
- Spain: higher costs of system services.
- Sweden: High increases both regarding power (25%) and energy (40%) charge. Higher costs for purchasing losses, system services, counter trade and various grid reinforcements (maintenance, new lines/cables etc) is the reason for this.



Transmission tariffs evolution including non TSO costs





- Costs related to TSO activities: infrastructure (capital and all operation charges), losses, system services, congestion.
- Other regulatory charges not directly related to TSO activities: stranded costs, public interest contribution, renewable energy and other. Detailed in appendix 5.

Remarks:

- The base case is taken (see Methods and hypotheses chosen for ENTSO-E overview on page 5).
- Prices updated to € 2010 (31st December).
- CPI used for each country is the published in Eurostat.
- For countries not being in the Euro zone the exchange rate to € in December 31st 2010 is used.
- For any transmission system user connected to the highest voltage level in each country.

Main changes compared to 2009:

- Greece: Transmission losses are paid by those who inject energy in the transmission system (generators and importers) however an estimated cost has been included here for comparison purposes. The increase in costs not directly related to TSO activities is due to the increase of the cost related to the compensation of RES during 2010. This increase of the cost related to the compensation of RES surpasses the decrease of Public Services Obligations tariff during 2010.
- Hungary:
 - Regulator approved the impact of the economic crisis at the injection (it means +3% in the tariff);
 - The number of items which reduce the transmission system operation tariff are lower;
 - The price of downward reserved capacity became too high and Regulator approved it in the yearly tariff;
- Estonia: Evolution for 110 kV.



Appendices

- 1. Voltage level operated by TSO
- 2. Comparison of network losses: sum of producer and consumer fees connected at EHV, for a utilisation time of 5,000 h
- 3. Comparison of system services: sum of producer and consumer fees connected at EHV, for a utilisation time of 5,000 h
- 4. Definition of the tariff areas in countries with generation/consumption geographic zonal differentiation
- 5. Other regulatory charges not directly related to TSO activities
- 6. First connection charges
- 7. Special Tariffs
- 8. Treatment Final Customers vs Distribution System Operators
- 9. Reactive Energy



% km	400-380 kV	220 -150 kV	132-50 kV
Austria (Verbund)	32	48	20
Belgium (Elia)	14	43	43
Bosnia and Herzegovina	15	26	59
Bulgaria (NEK)	16	18	65
Croatia	15	19	66
Czech Republic (CEPS)	63	35	2
Denmark (Energinet.dk)	25	48	27
Estonia (Elering OÜ)	29	4	67
Finland (Fingrid)	30	18	52
France (RTE)	21	27	52
Germany	100		0
Great Britain (NGT)	50	23	27
Greece (HTSO)	28	72	0
Hungary (Mavir)	57 (+ 6% - 750 kV)	31	5
Ireland (EirGrid)	7	30	63
Italy (Terna)	18	82	
Latvia Augstsprieguma Tikls	26	0 74	
Lithuania (Lietuvos E.)	25	0 75	
Luxembourg		30	70
Netherlands (TenneT)	30	70	0
Norway (Statnett)	73	1	26
Poland (PSE Operator)	39 (+1% 750 kV)	59	0
Portugal (REN)	21	79	
Romania (Transelectrica)	27	73	0
Serbia (EMS)	17	21	62
Slovak Republic (SEPS)	65	33	2
Slovenia (Eles)	20	13	67
Spain (REE)	52	48	0
Sweden (Svenska K.)	68	28	4
Switzerland	27	73	

- Percentages calculated as the ratio between the kilometers of circuits for each voltage level and the total kilometers of circuits operated by each TSO.
- Values have been rounded.
- Denmark: About 6% of the total circuits under the operation of Energinet.dk are within the range 380-220kV.
- Latvia. Highest voltage level operated in Latvian TSO is 330kV.
- Sweden: the figure of the last column corresponds to HVDC not at 132-50 kV.



Losses (€/MWh)	COUNTRY
	Luxembourg
	Bulgaria
	Belgium
	Netherlands
below 0.7	Spain
Delow 0.7	Portugal
	Hungary
	Italy
	Finland
	Austria
	Latvia
	Slovak Rep
	Norway
	Northern Ireland
	Germany
	Croatia
	Romania
	Poland
	Ireland
above 0.7	Switzerland
	France
	Bosnia and Herzegovina
	Greece
	Serbia
	Denmark
	Lithuania
	Czech Republic Sweden
	Estonia Sweden
	Estonia

- The base case is taken (see Methods and hypotheses chosen for ENTSO-E overview on page 5). Country remarks:
- Bosnia and Herzegovina: End users (through Balance responsible parties) pay to the providers of ancillary services energy for cover of network losses.
- France: there is no specific allocation of system services nor losses costs to any specific tariff, the values here are purely indicative.
- Greece: Transmission losses are paid by those who inject energy in the transmission system (generators and importers), however an estimated cost has been included here for comparison purposes.
- Great Britain: not available.
- Ireland: transmission losses are accounted for in the market however an estimated cost has been included here purely for comparison purposes.
- Netherlands: Losses are part of transmission tariff, the value given is only estimation.
- Norway: not available.
- Spain: losses are not included in the transmission tariff as they are recovered in the energy price in the market. They have been included only for comparison purposes.



System Services (€/MWh)	COUNTRY
	Latvia
	Slovenia
below 0.5	Norway
	Sweden
	Finland
0,5<<1	France
0,00	Serbia
	Austria
	Bosnia and Herzegovina
	Netherlands
	Portugal
	Great Britain
	Luxembourg
	Croatia
1<<3	Belgium
	Lithuania
	Poland
	Hungary
	Spain
	Switzerland
	Denmark
	Germany
	Bulgaria
	Romania
	Italy
above 3	Ireland
	Greece
	Czech Republic
	Northern Ireland
	Slovak Rep

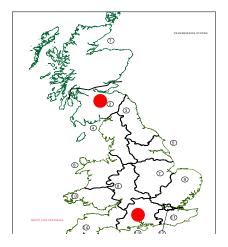
- The base case is taken (see Methods and hypotheses chosen for ENTSO-E overview on page 5).
- These figures cover the system services listed on the table Costs included in the comparison of transmission tariffs on page 9.

- Bosnia and Herzegovina: End users pay system services directly to the provider of ancillary services. System balancing are not included in the system services.
- France: there is no specific allocation of system services or losses cost to any specific tariff, the values here are purely indicative.
- Norway: not available.
- Spain: System services are not included in the transmission tariff as they are recovered in the energy price in the market. They have been included only for comparison purposes.



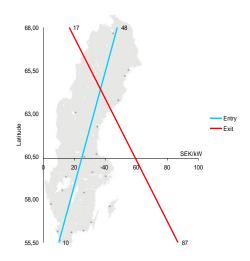
Appendix 4: Definition of the tariff areas in countries with generation/consumption geographic zonal differentiation (i)

England and Wales



North area: Northern Scotland South area: South of England

Sweden



The annual entry fees decreases linearly with the latitude to SEK 10/kW in the south. For the exit fees the reversed principle applies.

Ireland



Highest case (A): G located in Dublin (surplus area) Lowest case (B): G located in Donegal (shortage area)

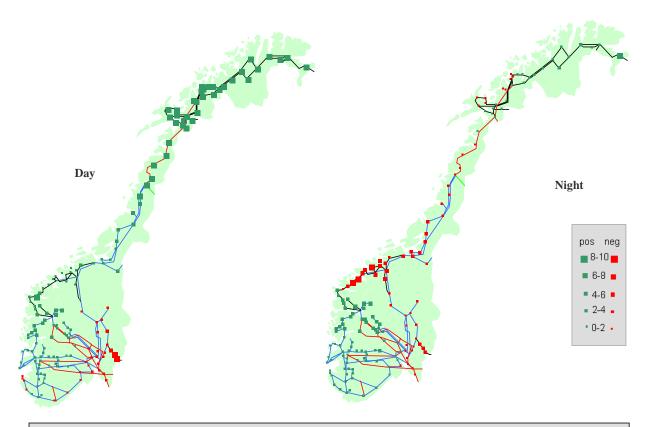


Norway

(Marginal loss factors (MLF) week 7- 2007)

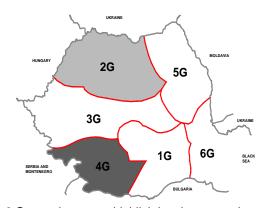
MLFs are symmetrical, i.e. MLFinput = - MLFoutput

The MLFs below represent MLFinput



The energy element (€/MWh) = Marginal loss factors (%) * market price (€)

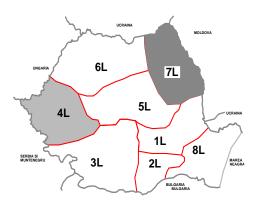
Romania



6 Generation zones highlighting the generation surplus area (4G) and generation deficit area (2G)

4G - highest G value

2G - lowest G value



8 Load zones highlighting the load deficit area (4L) and load surplus area (7L)

4L – lowest L value

7L - highest L value



Appendix 5: Other regulatory charges not directly related to TSO activities

Belgium: 4,34 €/MWh related to:

- Levy for federal contribution,
- Levy for financing connection of offshore wind turbine farms
- Levy for financing green certificates

Bosnia and Herzegovina:

Currently NOS BiH (Independent System Operator) and Elektroprenos BiH (Transco) are not responsible for the purchase of losses, secondary reserves, tertiary reserves... Respective costs are included in the price which consumers pay directly to service providers, but those cost included in syntehtic values of "TSO tariffs" in this report.

All licence holders (including Transco and ISO) are obliged to pay yearly fixed amounts to Regulatory Authorities which issued license to cover their administrations costs.

Bulgaria:

The fee (tariff) for green energy was introduced by the Regulator from 01.07.2009. The fee has to be paid by all end users, irrespective of the voltage level. The value for 2010 is 1.88 EUR/MWh. The regulatory periods in Bulgaria are starting as from July each year.

Croatia:

Regulator's activities: 0,0048 EUR/MWh (percentage of revenues of the previous year)

Denmark:

- The PSO (Public Service Obligation) tariff was 11,55 €/MWh on average in 2010 in Denmark:
 - The cost of the guarantee of generation reserves required to secure the supply in the area (6%).
 - Direct subsidies to producers of environmentally friendly energy (76%).
 - Indirect subsidies (6%)
 - Research & development into environmentally friendly energy (7%).
 - Different public charges and other expenses (5%)
- Administration costs regarding the PSO are due to Danish legislation allocated to the System tariff (0.33 €/MWh).
- Payment to the Danish Energy Regulatory Authority and to the Danish Energy Agency to cover their administrations costs (0.12 €/MWh)

Finland:

Peak load power fee 0,17 €/MWh. Feed-in tariff for peat 0,01 €/MWh (data estimated).

France:

For the case base this is 0.17 €/MWh. In 2005, the pensions system of people working in the gas and electricity industry was globally reformed. For the transmission tariff, it implied the creation of what is called in French, CTA, Contribution Tarifaire Additionnelle (Additional Tariff Contribution). It is calculated on the fixed part of the tariff (power part of the transmission tariff). All the customers pay the "CTA" which does not cover any RTE cost.

Germany:

The level of this charge here is at least 0.25 Euro /MWh applied to all utilisation times and voltage levels. Extra charge for extra costs according to the German law "Gesetz für die Erhaltung, die Modernisierung und den Ausbau der Kraft-Wärme-Kopplung" (KWK-G), Modified Law for Combined Heat and Power Production Promotion.



Greece:

Total average charge is 7.64 €/MWh. It is a sum of Public Service Obligations (4,21 €/MWh) and costs related to the compensation of RES Units and the cost for the coverage of the Use of System charge for RES units. For the year 2010 the total cost for other requirements was 3.37 €/MWh which includes compensation of RES Units. The cost related to the Regulatory Authority is 0.06 €/MWh.

Poland:

Stranded costs i.e. cost resulting from compensations paid to energy producers for dissolving (early termination) long term energy sales contracts concluded in the past with a single buyer company. The long term contracts obliged energy producers to modernize their production units, adjusting them to environmental standards. Those costs are recovered by a transitory charge in the Tariff. The average value for the base case is 3,65 €/MWh.

Portugal:

2.40 €/MWh related to:

- Hydropower station land, 0.19 €/MWh
- Islands' tariff convergence costs 2.28 €/MWh
- Regulator costs 0.11 €/MWh
- Interruptibility 1.55 €/MWh
- Incentives related with consumption efficiency, 0.16 €/MWh
- Energy deviation (Surplus costs arisen by cogenerators included) -1.91 €/MWh

Serbia:

Payment for Regulator's activities: 0.0139 EUR/MWh

Slovenia:

3,41 €/MWh regarding:

- Power Market Operator's activities (0.13 €/MWh),
- Regulator's activities (0.17 €/MWh)
- Preferential dispatching (2,82 €/MWh)
- Domestic resources (0,29 €/MWh)

Spain:

They are included as a percentage of the access tariffs. For the base case it is 0.42 €/MWh. For the first sixth months of year 2010, these % are the following:

- Permanent costs = 7,4 %,
- Diversification and security of supply cost = 3,2 %.

Switzerland:

To cover the costs arising from cost-covering feed-in remuneration (CRF), each year the Swiss Federal Office of Energy (SFOE) defines the surcharge on the transmission costs of the high-voltage grids in advance. On 24 August 2009 the Swiss Federal Office of Energy (SFOE) decided that the surcharge for 2010 will remain at 0.45 Rp./kWh.



Appendix 6: First connection charges

First connection charges can be:

- Shallow: only for the connection line and other equipments belonging to the connection
- Deep: connection line and other equipments belonging to the connection plus the investment costs in the grid due to the connection that has to be borne by the TSO

First connection charges have an impact on the tariff for use of the system since in case of a "deep" approach the concerned costs in the grid are not to be socialized in the tariff.

Country	First connection charges are "Shallow" or "Deep"?
Austria	Deep.
	Grid user builds own connection line. If grid reinforcements are necessary the
	user has to pay for this
Belgium	Shallow
Bosnia and	Shallow
Herzegovina	
Bulgaria	Shallow
Croatia	Deep
Czech Republic	Shallow.
	Customer pays connection lines up to connecting point of TSO.
	New generation pay a lump sum connection fee of 18.900€/installed MW,
	New consumption pay a lump sum connection fee of 7.560€/installed MW
Denmark	Shallow to partially Shallow (in some cases charges are calculated to a
	fictitious point that can be closer than the physical connection point)
Estonia	Deep. All the equipment, belonging to the connection + all reinforcements,
	needed prior to the connection are included in the connection fee.
Finland	Shallow in most cases, but a possibility to Deep in exceptional cases.
France	Shallow . The first connection is made to the nearest substation where the
	adapted voltage level is available and where this connection is technically
0	possible.
Germany	Deep (customers) shallow (power plants)
Great Britain	Shallow
Greece	Shallow
Hungary	Partially Deep
	Maximum of 70% of investment costs for customers and 100% for
	generators; or generators build own connection line. If the generator
	used at least 50 % of renewable energy for its production per year, it
	pays only 70 % of the investment costs, and if this value is at least 90
	%, it pays only 50 % of the investment costs.
Ireland	Shallow to Partially Deep. The connection charge is based on the Least Cost
	Technically Acceptable shallow connection method. However the Least Cost
	Technically Acceptable shallow connection method depends on the availability
	of appropriate transmission infrastructure in the area e.g. voltage level etc.
	Charges can also include station common costs or station extension costs (if
	higher).
	higher). Demand customers pay only 50% of the charge, generators 100%.
Italy	higher). Demand customers pay only 50% of the charge, generators 100%. Shallow.
Italy	higher). Demand customers pay only 50% of the charge, generators 100%. Shallow. Grid user bears the cost of his own connection line. Enhancements of the grid
	higher). Demand customers pay only 50% of the charge, generators 100%. Shallow. Grid user bears the cost of his own connection line. Enhancements of the grid are socialized in tariff.
Italy Latvia	higher). Demand customers pay only 50% of the charge, generators 100%. Shallow. Grid user bears the cost of his own connection line. Enhancements of the grid are socialized in tariff. Deep. Grid users builds own connection line. All connection equipment and
Latvia	higher). Demand customers pay only 50% of the charge, generators 100%. Shallow. Grid user bears the cost of his own connection line. Enhancements of the grid are socialized in tariff. Deep. Grid users builds own connection line. All connection equipment and reinforcement are included in the connection fee.
	higher). Demand customers pay only 50% of the charge, generators 100%. Shallow. Grid user bears the cost of his own connection line. Enhancements of the grid are socialized in tariff. Deep. Grid users builds own connection line. All connection equipment and reinforcement are included in the connection fee. Partially Deep (20% of investment costs for customers and 100% for
Latvia Lithuania	higher). Demand customers pay only 50% of the charge, generators 100%. Shallow. Grid user bears the cost of his own connection line. Enhancements of the grid are socialized in tariff. Deep. Grid users builds own connection line. All connection equipment and reinforcement are included in the connection fee. Partially Deep (20% of investment costs for customers and 100% for generators)
Latvia	higher). Demand customers pay only 50% of the charge, generators 100%. Shallow. Grid user bears the cost of his own connection line. Enhancements of the grid are socialized in tariff. Deep. Grid users builds own connection line. All connection equipment and reinforcement are included in the connection fee. Partially Deep (20% of investment costs for customers and 100% for generators) Shallow
Latvia Lithuania	higher). Demand customers pay only 50% of the charge, generators 100%. Shallow. Grid user bears the cost of his own connection line. Enhancements of the grid are socialized in tariff. Deep. Grid users builds own connection line. All connection equipment and reinforcement are included in the connection fee. Partially Deep (20% of investment costs for customers and 100% for generators) Shallow Grid user has to pay for his own connection line and substation. General
Latvia Lithuania Luxembourg	higher). Demand customers pay only 50% of the charge, generators 100%. Shallow. Grid user bears the cost of his own connection line. Enhancements of the grid are socialized in tariff. Deep. Grid users builds own connection line. All connection equipment and reinforcement are included in the connection fee. Partially Deep (20% of investment costs for customers and 100% for generators) Shallow Grid user has to pay for his own connection line and substation. General reinforcements of the grid are socialized in tariff
Latvia Lithuania	higher). Demand customers pay only 50% of the charge, generators 100%. Shallow. Grid user bears the cost of his own connection line. Enhancements of the grid are socialized in tariff. Deep. Grid users builds own connection line. All connection equipment and reinforcement are included in the connection fee. Partially Deep (20% of investment costs for customers and 100% for generators) Shallow Grid user has to pay for his own connection line and substation. General reinforcements of the grid are socialized in tariff Shallow
Latvia Lithuania Luxembourg	higher). Demand customers pay only 50% of the charge, generators 100%. Shallow. Grid user bears the cost of his own connection line. Enhancements of the grid are socialized in tariff. Deep. Grid users builds own connection line. All connection equipment and reinforcement are included in the connection fee. Partially Deep (20% of investment costs for customers and 100% for generators) Shallow Grid user has to pay for his own connection line and substation. General reinforcements of the grid are socialized in tariff Shallow Grid user has to pay for the connection line other equipments belonging to the
Latvia Lithuania Luxembourg FYROM	higher). Demand customers pay only 50% of the charge, generators 100%. Shallow. Grid user bears the cost of his own connection line. Enhancements of the grid are socialized in tariff. Deep. Grid users builds own connection line. All connection equipment and reinforcement are included in the connection fee. Partially Deep (20% of investment costs for customers and 100% for generators) Shallow Grid user has to pay for his own connection line and substation. General reinforcements of the grid are socialized in tariff Shallow Grid user has to pay for the connection line other equipments belonging to the connection. General reinforcements of the grid are socialized in tariff.
Latvia Lithuania Luxembourg FYROM Netherlands	higher). Demand customers pay only 50% of the charge, generators 100%. Shallow. Grid user bears the cost of his own connection line. Enhancements of the grid are socialized in tariff. Deep. Grid users builds own connection line. All connection equipment and reinforcement are included in the connection fee. Partially Deep (20% of investment costs for customers and 100% for generators) Shallow Grid user has to pay for his own connection line and substation. General reinforcements of the grid are socialized in tariff Shallow Grid user has to pay for the connection line other equipments belonging to the connection. General reinforcements of the grid are socialized in tariff. Shallow
Latvia Lithuania Luxembourg FYROM Netherlands Northern Ireland	higher). Demand customers pay only 50% of the charge, generators 100%. Shallow. Grid user bears the cost of his own connection line. Enhancements of the grid are socialized in tariff. Deep. Grid users builds own connection line. All connection equipment and reinforcement are included in the connection fee. Partially Deep (20% of investment costs for customers and 100% for generators) Shallow Grid user has to pay for his own connection line and substation. General reinforcements of the grid are socialized in tariff Shallow Grid user has to pay for the connection line other equipments belonging to the connection. General reinforcements of the grid are socialized in tariff. Shallow Shallow Shallow
Latvia Lithuania Luxembourg FYROM Netherlands Northern Ireland Norway	higher). Demand customers pay only 50% of the charge, generators 100%. Shallow. Grid user bears the cost of his own connection line. Enhancements of the grid are socialized in tariff. Deep. Grid users builds own connection line. All connection equipment and reinforcement are included in the connection fee. Partially Deep (20% of investment costs for customers and 100% for generators) Shallow Grid user has to pay for his own connection line and substation. General reinforcements of the grid are socialized in tariff Shallow Grid user has to pay for the connection line other equipments belonging to the connection. General reinforcements of the grid are socialized in tariff. Shallow Shallow Shallow Shallow
Latvia Lithuania Luxembourg FYROM Netherlands Northern Ireland	higher). Demand customers pay only 50% of the charge, generators 100%. Shallow. Grid user bears the cost of his own connection line. Enhancements of the grid are socialized in tariff. Deep. Grid users builds own connection line. All connection equipment and reinforcement are included in the connection fee. Partially Deep (20% of investment costs for customers and 100% for generators) Shallow Grid user has to pay for his own connection line and substation. General reinforcements of the grid are socialized in tariff Shallow Grid user has to pay for the connection line other equipments belonging to the connection. General reinforcements of the grid are socialized in tariff. Shallow Shallow Shallow Shallow Shallow Shallow
Latvia Lithuania Luxembourg FYROM Netherlands Northern Ireland Norway	higher). Demand customers pay only 50% of the charge, generators 100%. Shallow. Grid user bears the cost of his own connection line. Enhancements of the grid are socialized in tariff. Deep. Grid users builds own connection line. All connection equipment and reinforcement are included in the connection fee. Partially Deep (20% of investment costs for customers and 100% for generators) Shallow Grid user has to pay for his own connection line and substation. General reinforcements of the grid are socialized in tariff Shallow Grid user has to pay for the connection line other equipments belonging to the connection. General reinforcements of the grid are socialized in tariff. Shallow Shallow Shallow Shallow



	authoration (if such passes on). The printers and development of distinct
	substation (if such necessary). The reinforcement and development of existing network is performed by TSO.
	Final customers pay 25%, RES 50%, generators and distribution companies
	100% of investment expenditures for typical connection.
Destroyel	
Portugal	Shallow
Romania	Deep
Serbia	Shallow: Generators and distributors pay for connection lines aimed at meeting security criteria (the most frequent case is the building of 'in-out' connection toward an existing line) and for substation. Deep: Industrial customers, in addition to payment for connection lines and
	substations, have to pay connection fees aimed at supporting further network development. Connection fees are 43 € per approved power in MW. Note: Generally, in 110 kV network, grid users keep ownership over 110/x kV substations
Slovak Republic	Partially Deep.
_	Distribution companies pay 40% charge, TSO pay 60 % charge.
	Direct customers connected on the TSO pay 100% charge.
Slovenia	Deep
Spain	Shallow.
<u> </u>	The generator builds own connection line. Enhancements of the grid that
	affect the rest of system are socialized in the tariff.
Sweden	Deep
Switzerland	The cornerstones for the first connection charges for consumers and power plants have to be clarified by the NRA.



Appendix 7: Special tariffs

Special tariffs conditions can exist in some countries e.g:

- Special tariff conditions for low utilization (auto production or own production units behind the connection site, second connection used for emergency situations, pumping stations,...)
 Special tariff conditions for high consumption (for instance over 100 GWh per year)
- Special tariff conditions for users fulfilling defined technical criteria of its production/connection site
- Special tariff conditions for any group of users (eg. any public utilities, army
- etc

Country	Special Tariff Conditions
Austria	Special Tariff Conditions Special tariffs for 150-220 kV: special tariffs for hydro nump / storage energy producers
Belgium	Special tariffs for 150-220 kV; special tariffs for hydro pump / storage energy producers Grid users with a local production unit (offtake and injection at the same access point)
Beigiuiii	can introduce a special yearly subscription for maximum 75 MW that gives them 30%
	reduction on the price. This subscription will only be applied for maximum 1.000 hours a
	· · · · · · · · · · · · · · · · · · ·
	year. For the mobile charges of the railway company, the price for subscribed power is
Bosnia and	reduced with 7%.
	None
Herzegovina	Nana
Bulgaria	None
Croatia	None
Czech Republic	Special tariff for system services 2,22€/MWh for the local consumption of producer (installed capacity above 30 kW)
Denmark	1) For grid companies with autoproducers with net settlement, an adjusted settlement
	basis is applied that takes into account that the autoproducers shall not pay a grid tariff
	or a system tariff for the part of their consumption that they cover by their own
	production.
	2) Customers with their own 132 kV transformers with settlement on the 132 kV side
	pay a reduced grid tariff.
	3) A reduced PSO tariff is used for autoproducers for the part of their consumption that
	they cover by their own production. The reduction corresponds to the costs relating to
	subsidies for renewable energy and local CHP units.
	4) For customers with consumption of more than 100 GWh/year per place of
	consumption, a reduced PSO tariff is used for the part of their consumption that
	exceeds 100 GWh/year per place of consumption. The reduction corresponds to the
	costs relating to subsidies and balancing costs relating to renewable energy.
Estonia	None
Finland	None None
	None None Specific tariff for multi-locations customers .This tariff considers a unique virtual site,
Finland	None None Specific tariff for multi-locations customers .This tariff considers a unique virtual site, summing all load of the concerned sites, and calculating an annual fee proportional of
Finland	None None Specific tariff for multi-locations customers .This tariff considers a unique virtual site, summing all load of the concerned sites, and calculating an annual fee proportional of the necessary length of network to connect these sites.
Finland France	None Specific tariff for multi-locations customers .This tariff considers a unique virtual site, summing all load of the concerned sites, and calculating an annual fee proportional of the necessary length of network to connect these sites. Specific tariff for a second connection used for emergency situations.
Finland	None Specific tariff for multi-locations customers .This tariff considers a unique virtual site, summing all load of the concerned sites, and calculating an annual fee proportional of the necessary length of network to connect these sites. Specific tariff for a second connection used for emergency situations. - Monthly power price: For final customers with a temporary high power consumption
Finland France	None Specific tariff for multi-locations customers .This tariff considers a unique virtual site, summing all load of the concerned sites, and calculating an annual fee proportional of the necessary length of network to connect these sites. Specific tariff for a second connection used for emergency situations. - Monthly power price: For final customers with a temporary high power consumption and an obvious lower or no power consumption in the remaining time, a monthly price
Finland France	None Specific tariff for multi-locations customers .This tariff considers a unique virtual site, summing all load of the concerned sites, and calculating an annual fee proportional of the necessary length of network to connect these sites. Specific tariff for a second connection used for emergency situations. - Monthly power price: For final customers with a temporary high power consumption and an obvious lower or no power consumption in the remaining time, a monthly price instead of a yearly price for the power component is offered.
Finland France	None Specific tariff for multi-locations customers .This tariff considers a unique virtual site, summing all load of the concerned sites, and calculating an annual fee proportional of the necessary length of network to connect these sites. Specific tariff for a second connection used for emergency situations. - Monthly power price: For final customers with a temporary high power consumption and an obvious lower or no power consumption in the remaining time, a monthly price instead of a yearly price for the power component is offered. - Individual tariff: For final customers with a peak load occurring at a different time
Finland France	None Specific tariff for multi-locations customers .This tariff considers a unique virtual site, summing all load of the concerned sites, and calculating an annual fee proportional of the necessary length of network to connect these sites. Specific tariff for a second connection used for emergency situations. - Monthly power price: For final customers with a temporary high power consumption and an obvious lower or no power consumption in the remaining time, a monthly price instead of a yearly price for the power component is offered. - Individual tariff: For final customers with a peak load occurring at a different time period than the maximal power in the grid, an individual tariff is offered. The same
Finland France	None Specific tariff for multi-locations customers .This tariff considers a unique virtual site, summing all load of the concerned sites, and calculating an annual fee proportional of the necessary length of network to connect these sites. Specific tariff for a second connection used for emergency situations. - Monthly power price: For final customers with a temporary high power consumption and an obvious lower or no power consumption in the remaining time, a monthly price instead of a yearly price for the power component is offered. - Individual tariff: For final customers with a peak load occurring at a different time period than the maximal power in the grid, an individual tariff is offered. The same applies to energy intensive customers (typically heavy industry customers), if the
Finland France	None Specific tariff for multi-locations customers .This tariff considers a unique virtual site, summing all load of the concerned sites, and calculating an annual fee proportional of the necessary length of network to connect these sites. Specific tariff for a second connection used for emergency situations. - Monthly power price: For final customers with a temporary high power consumption and an obvious lower or no power consumption in the remaining time, a monthly price instead of a yearly price for the power component is offered. - Individual tariff: For final customers with a peak load occurring at a different time period than the maximal power in the grid, an individual tariff is offered. The same applies to energy intensive customers (typically heavy industry customers), if the energy consumption of a customer exceeds 7 500 hours per year and 10 GWh. The
Finland France	None Specific tariff for multi-locations customers .This tariff considers a unique virtual site, summing all load of the concerned sites, and calculating an annual fee proportional of the necessary length of network to connect these sites. Specific tariff for a second connection used for emergency situations. - Monthly power price: For final customers with a temporary high power consumption and an obvious lower or no power consumption in the remaining time, a monthly price instead of a yearly price for the power component is offered. - Individual tariff: For final customers with a peak load occurring at a different time period than the maximal power in the grid, an individual tariff is offered. The same applies to energy intensive customers (typically heavy industry customers), if the energy consumption of a customer exceeds 7 500 hours per year and 10 GWh. The individual tariff must not be lower than 20 % of the published regular tariff. The
Finland France	None Specific tariff for multi-locations customers .This tariff considers a unique virtual site, summing all load of the concerned sites, and calculating an annual fee proportional of the necessary length of network to connect these sites. Specific tariff for a second connection used for emergency situations. - Monthly power price: For final customers with a temporary high power consumption and an obvious lower or no power consumption in the remaining time, a monthly price instead of a yearly price for the power component is offered. - Individual tariff: For final customers with a peak load occurring at a different time period than the maximal power in the grid, an individual tariff is offered. The same applies to energy intensive customers (typically heavy industry customers), if the energy consumption of a customer exceeds 7 500 hours per year and 10 GWh. The individual tariff must not be lower than 20 % of the published regular tariff. The agreement on an individual tariff requires the approval of the regulator. If such an
Finland France	None Specific tariff for multi-locations customers .This tariff considers a unique virtual site, summing all load of the concerned sites, and calculating an annual fee proportional of the necessary length of network to connect these sites. Specific tariff for a second connection used for emergency situations. - Monthly power price: For final customers with a temporary high power consumption and an obvious lower or no power consumption in the remaining time, a monthly price instead of a yearly price for the power component is offered. - Individual tariff: For final customers with a peak load occurring at a different time period than the maximal power in the grid, an individual tariff is offered. The same applies to energy intensive customers (typically heavy industry customers), if the energy consumption of a customer exceeds 7 500 hours per year and 10 GWh. The individual tariff must not be lower than 20 % of the published regular tariff. The agreement on an individual tariff requires the approval of the regulator. If such an approval has been given in 2008 the fulfilment of the preconditions outlined above does
Finland France Germany	None Specific tariff for multi-locations customers .This tariff considers a unique virtual site, summing all load of the concerned sites, and calculating an annual fee proportional of the necessary length of network to connect these sites. Specific tariff for a second connection used for emergency situations. - Monthly power price: For final customers with a temporary high power consumption and an obvious lower or no power consumption in the remaining time, a monthly price instead of a yearly price for the power component is offered. - Individual tariff: For final customers with a peak load occurring at a different time period than the maximal power in the grid, an individual tariff is offered. The same applies to energy intensive customers (typically heavy industry customers), if the energy consumption of a customer exceeds 7 500 hours per year and 10 GWh. The individual tariff must not be lower than 20 % of the published regular tariff. The agreement on an individual tariff requires the approval of the regulator. If such an approval has been given in 2008 the fulfilment of the preconditions outlined above does not have to be proven again.
Finland France	None Specific tariff for multi-locations customers .This tariff considers a unique virtual site, summing all load of the concerned sites, and calculating an annual fee proportional of the necessary length of network to connect these sites. Specific tariff for a second connection used for emergency situations. - Monthly power price: For final customers with a temporary high power consumption and an obvious lower or no power consumption in the remaining time, a monthly price instead of a yearly price for the power component is offered. - Individual tariff: For final customers with a peak load occurring at a different time period than the maximal power in the grid, an individual tariff is offered. The same applies to energy intensive customers (typically heavy industry customers), if the energy consumption of a customer exceeds 7 500 hours per year and 10 GWh. The individual tariff must not be lower than 20 % of the published regular tariff. The agreement on an individual tariff requires the approval of the regulator. If such an approval has been given in 2008 the fulfilment of the preconditions outlined above does not have to be proven again. Small Generators' Discount (estimated from 2009 figures): €0.1002839/kW discount to
Finland France Germany	None Specific tariff for multi-locations customers .This tariff considers a unique virtual site, summing all load of the concerned sites, and calculating an annual fee proportional of the necessary length of network to connect these sites. Specific tariff for a second connection used for emergency situations. - Monthly power price: For final customers with a temporary high power consumption and an obvious lower or no power consumption in the remaining time, a monthly price instead of a yearly price for the power component is offered. - Individual tariff: For final customers with a peak load occurring at a different time period than the maximal power in the grid, an individual tariff is offered. The same applies to energy intensive customers (typically heavy industry customers), if the energy consumption of a customer exceeds 7 500 hours per year and 10 GWh. The individual tariff must not be lower than 20 % of the published regular tariff. The agreement on an individual tariff requires the approval of the regulator. If such an approval has been given in 2008 the fulfilment of the preconditions outlined above does not have to be proven again. Small Generators' Discount (estimated from 2009 figures): €0.1002839/kW discount to generation tariff and €0.0126944/kWh discount to energy charge for generators below
Finland France Germany Great Britain	None Specific tariff for multi-locations customers .This tariff considers a unique virtual site, summing all load of the concerned sites, and calculating an annual fee proportional of the necessary length of network to connect these sites. Specific tariff for a second connection used for emergency situations. - Monthly power price: For final customers with a temporary high power consumption and an obvious lower or no power consumption in the remaining time, a monthly price instead of a yearly price for the power component is offered. - Individual tariff: For final customers with a peak load occurring at a different time period than the maximal power in the grid, an individual tariff is offered. The same applies to energy intensive customers (typically heavy industry customers), if the energy consumption of a customer exceeds 7 500 hours per year and 10 GWh. The individual tariff must not be lower than 20 % of the published regular tariff. The agreement on an individual tariff requires the approval of the regulator. If such an approval has been given in 2008 the fulfilment of the preconditions outlined above does not have to be proven again. Small Generators' Discount (estimated from 2009 figures): €0.1002839/kW discount to generation tariff and €0.0126944/kWh discount to energy charge for generators below 100MW in Scotland (based on conversion of £1 : €1.123 at 31/1/2009)
Finland France Germany Great Britain Greece	None Specific tariff for multi-locations customers .This tariff considers a unique virtual site, summing all load of the concerned sites, and calculating an annual fee proportional of the necessary length of network to connect these sites. Specific tariff for a second connection used for emergency situations. - Monthly power price: For final customers with a temporary high power consumption and an obvious lower or no power consumption in the remaining time, a monthly price instead of a yearly price for the power component is offered. - Individual tariff: For final customers with a peak load occurring at a different time period than the maximal power in the grid, an individual tariff is offered. The same applies to energy intensive customers (typically heavy industry customers), if the energy consumption of a customer exceeds 7 500 hours per year and 10 GWh. The individual tariff must not be lower than 20 % of the published regular tariff. The agreement on an individual tariff requires the approval of the regulator. If such an approval has been given in 2008 the fulfilment of the preconditions outlined above does not have to be proven again. Small Generators' Discount (estimated from 2009 figures): €0.1002839/kW discount to generation tariff and €0.0126944/kWh discount to energy charge for generators below 100MW in Scotland (based on conversion of £1 : €1.123 at 31/1/2009)
Finland France Germany Great Britain Greece Hungary	None Specific tariff for multi-locations customers .This tariff considers a unique virtual site, summing all load of the concerned sites, and calculating an annual fee proportional of the necessary length of network to connect these sites. Specific tariff for a second connection used for emergency situations. - Monthly power price: For final customers with a temporary high power consumption and an obvious lower or no power consumption in the remaining time, a monthly price instead of a yearly price for the power component is offered. - Individual tariff: For final customers with a peak load occurring at a different time period than the maximal power in the grid, an individual tariff is offered. The same applies to energy intensive customers (typically heavy industry customers), if the energy consumption of a customer exceeds 7 500 hours per year and 10 GWh. The individual tariff must not be lower than 20 % of the published regular tariff. The agreement on an individual tariff requires the approval of the regulator. If such an approval has been given in 2008 the fulfilment of the preconditions outlined above does not have to be proven again. Small Generators' Discount (estimated from 2009 figures): €0.1002839/kW discount to generation tariff and €0.0126944/kWh discount to energy charge for generators below 100MW in Scotland (based on conversion of £1 : €1.123 at 31/1/2009) None
Finland France Germany Great Britain Greece	None Specific tariff for multi-locations customers .This tariff considers a unique virtual site, summing all load of the concerned sites, and calculating an annual fee proportional of the necessary length of network to connect these sites. Specific tariff for a second connection used for emergency situations. - Monthly power price: For final customers with a temporary high power consumption and an obvious lower or no power consumption in the remaining time, a monthly price instead of a yearly price for the power component is offered. - Individual tariff: For final customers with a peak load occurring at a different time period than the maximal power in the grid, an individual tariff is offered. The same applies to energy intensive customers (typically heavy industry customers), if the energy consumption of a customer exceeds 7 500 hours per year and 10 GWh. The individual tariff must not be lower than 20 % of the published regular tariff. The agreement on an individual tariff requires the approval of the regulator. If such an approval has been given in 2008 the fulfilment of the preconditions outlined above does not have to be proven again. Small Generators' Discount (estimated from 2009 figures): €0.1002839/kW discount to generation tariff and €0.0126944/kWh discount to energy charge for generators below 100MW in Scotland (based on conversion of £1 : €1.123 at 31/1/2009) None Autoproducers pay capacity based TUoS charges on the greater of either their
Finland France Germany Great Britain Greece Hungary Ireland	None Specific tariff for multi-locations customers .This tariff considers a unique virtual site, summing all load of the concerned sites, and calculating an annual fee proportional of the necessary length of network to connect these sites. Specific tariff for a second connection used for emergency situations. - Monthly power price: For final customers with a temporary high power consumption and an obvious lower or no power consumption in the remaining time, a monthly price instead of a yearly price for the power component is offered. - Individual tariff: For final customers with a peak load occurring at a different time period than the maximal power in the grid, an individual tariff is offered. The same applies to energy intensive customers (typically heavy industry customers), if the energy consumption of a customer exceeds 7 500 hours per year and 10 GWh. The individual tariff must not be lower than 20 % of the published regular tariff. The agreement on an individual tariff requires the approval of the regulator. If such an approval has been given in 2008 the fulfilment of the preconditions outlined above does not have to be proven again. Small Generators' Discount (estimated from 2009 figures): €0.1002839/kW discount to generation tariff and €0.0126944/kWh discount to energy charge for generators below 100MW in Scotland (based on conversion of £1 : €1.123 at 31/1/2009) None None Autoproducers pay capacity based TUoS charges on the greater of either their contracted Maximum Import Capacity or contracted Maximum Export Capacity, not both
Finland France Germany Great Britain Greece Hungary Ireland Italy	None Specific tariff for multi-locations customers .This tariff considers a unique virtual site, summing all load of the concerned sites, and calculating an annual fee proportional of the necessary length of network to connect these sites. Specific tariff for a second connection used for emergency situations. - Monthly power price: For final customers with a temporary high power consumption and an obvious lower or no power consumption in the remaining time, a monthly price instead of a yearly price for the power component is offered. - Individual tariff: For final customers with a peak load occurring at a different time period than the maximal power in the grid, an individual tariff is offered. The same applies to energy intensive customers (typically heavy industry customers), if the energy consumption of a customer exceeds 7 500 hours per year and 10 GWh. The individual tariff must not be lower than 20 % of the published regular tariff. The agreement on an individual tariff requires the approval of the regulator. If such an approval has been given in 2008 the fulfilment of the preconditions outlined above does not have to be proven again. Small Generators' Discount (estimated from 2009 figures): €0.1002839/kW discount to generation tariff and €0.0126944/kWh discount to energy charge for generators below 100MW in Scotland (based on conversion of £1 : €1.123 at 31/1/2009) None Autoproducers pay capacity based TUoS charges on the greater of either their contracted Maximum Import Capacity or contracted Maximum Export Capacity, not both None
Finland France Germany Great Britain Greece Hungary Ireland	None Specific tariff for multi-locations customers .This tariff considers a unique virtual site, summing all load of the concerned sites, and calculating an annual fee proportional of the necessary length of network to connect these sites. Specific tariff for a second connection used for emergency situations. - Monthly power price: For final customers with a temporary high power consumption and an obvious lower or no power consumption in the remaining time, a monthly price instead of a yearly price for the power component is offered. - Individual tariff: For final customers with a peak load occurring at a different time period than the maximal power in the grid, an individual tariff is offered. The same applies to energy intensive customers (typically heavy industry customers), if the energy consumption of a customer exceeds 7 500 hours per year and 10 GWh. The individual tariff must not be lower than 20 % of the published regular tariff. The agreement on an individual tariff requires the approval of the regulator. If such an approval has been given in 2008 the fulfilment of the preconditions outlined above does not have to be proven again. Small Generators' Discount (estimated from 2009 figures): €0.1002839/kW discount to generation tariff and €0.0126944/kWh discount to energy charge for generators below 100MW in Scotland (based on conversion of £1 : €1.123 at 31/1/2009) None None Autoproducers pay capacity based TUoS charges on the greater of either their contracted Maximum Import Capacity or contracted Maximum Export Capacity, not both



Luxembourg	Distribution companies don't have the binominal tariff but a tariff respecting their simultaneity factor related to the power peak of the grid
FYROM	Only one user pays a special tariff – company of public interest i.e. FYROMn Public
	Railway Company.
Netherlands	A reduced tariff is used for a spare connection with a utilization time of less than 600
	hours/year.
Northern Ireland	None
Norway	Interruptible load
	Special tariffs is offered for interrupt load according to agreements.
	The tariffs are from 5% to 75 % of the regular L-tariff level depending on the kind of
	agreement.
	Power intensive industry
	Load of 15 MW+ and utilization time of 7000+ hours receive a reduced load tariff. The
	reduction is about 50% compared to regular load. The special tariff is based on the so
	called k-factor model described in the Excel sheet.
	More information on: www.statnett.no/en/.
Poland	A final consumer is entitled to pay 10% of the quality charge if in the preceding year he
	fulfilled the following technical and economic conditions:
	- yearly consumption was not less than 500 GWh,
	utilization of the connection power was not less than 50%,
	₹ overall costs related to electric energy (purchase and transportation) constitute
	not less than 20% of the total production costs
	A final consumer is entitled to pay 28% of the transitory charge (covering stranded
	costs) if in the preceding year he fulfilled the following technical and economic conditions:
	- yearly consumption was not less than 500 GWh,
	tilization of the contractual capacity was not less than 60%,
	- overall costs related to electric energy (purchase and transportation) constitute
	not less than 15% of the total value of their production.
Portugal	None
Romania	None
Serbia	All network users are charged for active energy, reactive energy and active power
	except the following special categories of network users:
	- auxiliary power for power plants are charged only for active energy,
	- pump plants are charged only for active and reactive energy,
	- reversible pumped storage power plants are not charged.
Slovak Republic	None
Slovenia	None
Spain	None
Sweden	None
Switzerland	None



Appendix 8: Treatment Final Customers vs Distribution System Operators

There might be different tariffs, charges calculation procedures or settlement rules for final customers and distribution system operators. Different treatment might be a result of the size of a load of a given network user, number of connection points to the transmission grid (simultaneous off take), network configuration conditions and co-operation of distribution network with transmission network (often DSOs' network is plays a role of sub transmission grid) ...

Country	Different treatment between final customer and distributor	Difference with the total charge applied to the case base (%)
Austria	No	
Belgium	For DSOs: -No subscriptions for the power component, - Formula for annual power No complementary power (annual/monthly).	+1.6% higher charge then for final customers under condition of optimal subscriptions by these customers (in practice: difference is lower)
Bosnia and	No	
Herzegovina		
Bulgaria	No	
Croatia	TSO charges only transmission fees for eligible customers directly on TSO network. For customers that are not directly connected to TSO network transmission fee is charged by DSO.	
Czech Republic	No	
Denmark	The TSO does not charge the costumer directly. It is the DSO that charge the costumers.	N/A
Estonia	No	
Finland	No	
France	No	
Germany	No differentiation between final customers and distributors. Tariffs just for load, not for generation	
Great Britain	No	
Greece	Presently HTSO does not charge final customers but distributors and producers. It is the distributor who charges final customers connected to the transmission network. In the case that a final customer will be charged by HTSO, the current legislation doesn't provide for different treatment.	
Hungary	The transmission system operation tariff is regulated by the type of costumers. Distributors pay a higher tariff to MAVIR. The TSO's income of the additional part is repaid in another sum – which is calculated with a predetermined percentage by "price decree" - for the distributors. Thus: Transmission system operation charge for eligible costumer: 5,67 €/MWh Transmission system operation charge for distributor:	59,1 %



	9,02 €/MWh Income of the positive difference of Transmission system operation charge for distributors is paid back for the distributors in percentage. [(injection /kWh/ * 335,8 c €) * $(n_1+n_2+n_3+$ %)], where Σ n = 100 % Charge for ancillary services is the	
	same for every company.	
Ireland	Yes, final customers connected to the transmission system and customers connected to the distribution system ¹ are treated in a slightly different manner. The Demand Network Capacity Charge (DNCC) charged to transmission connected customers is greater than the DNCC charged to distribution connected customers	The DNCC charged to customers connected to the distribution system is approx 15% less than that charged to final customers connected to the transmission system. The actual difference in a TUoS bill would depend on the magnitude of other elements of the TUoS bill which are determined by energy consumption
	Yes, in Italy distributors invoice to	3, 22 22
Italy	the final consumers the transmission component TRAS, differentiated according to the voltage level of the grid to take into account losses, and pay back to Terna the TRAS related to the voltage level of the grid higher than 220 kV. This figure in fact is equal to the amount of L component of the transmission tariff (HV and EHV over 220kV) ²	
Latvia	No	
Lithuania	No	
Luxembourg	Distribution companies have a tariff respecting their simultaneity factor related to the power peak of the grid	
FYROM	No	
Netherlands	The distributor passes on the system services tariff for its final customers to the TSO. The distributor has a higher tariff than final customers connected at HV/EHV, because of a transitional	7%

¹ The Distribution System Operator is not charged TUoS, customers connected to the distribution system are charged TUoS via their supplier ² Italy- TRAS component:

	TRAS (year 2010)
Type of clients	c€/KWh
LV Public Lighting	0,426
LV ther than Public Lighting	0,426
MV Public Lighting	0,404
MV ther than Public Lighting	0,404
HV and VHV under 220kV	0,396
HV and VHV over 220kV	0.388



	T	I T
	provision.	
Northern Ireland	No	
Norway	No	
Poland	There is no differentiation between final consumers and distributors but between kinds of points of delivery (PoD) the users have. There are two different rates for access to the transmission network: one for so called "final" PoDs (to this group belong all PoDs of final consumers and some PoDs of DSOs) and the other so called "network" PoDs which are assigned to DSOs and are "connections" between transmission and meshed distribution network (110 kV).	Total charge (with stranded costs) for users connected in "network PoDs" is 26% higher than for users connected in "final PoDs".
Portugal	The TSO charges distribution by all the energy delivered and is the distributor who charge customers connected to the transmission network.	
Romania	No	
Serbia	There is no difference in treatment of distributors and final customers. The only difference is in the billing procedure. Eligible customers and distributors are charged directly by TSO, while tariff (captive) customers are charged by distributors as public retail suppliers.	
Slovak Republic	No	
Slovenia	No	
Spain	In Spain the TSO does not charge directly to the customers.	
Sweden	No	
Switzerland	No	



Appendix 9: Reactive Energy

In some countries, a tariff is applicable on the measured reactive energy (based on MVarh) or a penalty is applicable for the part exceeding predefined conditions (also based on MVarh).

These charges/penalties are not included in the tariff overview of this document.

Country	Reactive Tariff (Y/N)	Penalty (Y/N)		tions of application
Austria	N	N		
	N	Y	deliveries of reacting 19,329 per off tale term for suppleme energy, according of the Technical C	
			Voltage level (kV)	Penalty (€/MVarh)
			400- 380	2,5
			220-150	2,5
Belgium	Belgium	 132-50		
			Voltage level (kV)	Limit values capacitive reactive power (MVar)
			400- 380	9
	220-150	9		
			132-50	2,5
Bosnia and Herzegovina	Y	N	shall be paid by eligible the transmission network EUR/Mvarh. Excessive take-on of repositive difference between power and reactive power the power factor cos φ:	take-on of reactive power coustomers connected to ork. The tariff set on 5,11 eactive power shall be a veen the measured reactive wer which corresponds to =0, 95 inductivity, i.e. it is seeding 33% of active power
Bulgaria	N	Y	which is taken over. Penalty is imposed to users with connection capacity ≥ 100 kW The calculation of the quantity of reactive power for which the penalty is imposed is according to formula: Erp ●Erconsumed &0.49 Eaconsumed Where, Erp - Q-ty of reactive power for which penalty is imposed Erconsumed - Q-ty of consumed reactive power by the user 0.49 - coefficient, corresponding to cos	



	T		,
			Eaconsumed - Q-ty of consumed active
			power by the user
			The penalty for concurred resettive areas in 400/
			The penalty for consumed reactive energy is 10% of the market wholesale price of the active energy
			The penalty for injected reactive energy is 100%
			of the market wholesale price of the active energy
0			Reactive energy is paid monthly according to
Croatia	Y	N	metered consumption.
			There is a penalty charged to customers
Czech Republic	No for EHV	No for EHV	connected to DSO. The penalty is charged by
			DSO.
Denmark	N	N	n/a
Estonia	Υ	N	1,1 EUR/Mvarh for each Mvarh at 110kV only
	N	Υ	Agreed limits on use of reactive energy for each
			group of connection points. If the limits are
Finland			exceeded, the penalties are used ◆ 3000 €/Mvar for excess reactive power
			(monthly maximum)
			10 €/Mvarh for excess reactive energy
			If reactive energy/active energy >0.4 for each
			connection point from 01/11 to 31/03 (on
			working days and 6h-22h):
			*1.3 c€/kvarh is invoiced for 400-380 kV
France	N	Y	customers
			*1.39 c€/kvarh is invoiced for 220-150 kV
			customers
			* 1.55 c€/kvarh is invoiced for 132-50 kV
			customers
			In particular circumstances customers are
Germany	Y, partly	Y, partly	charged for reactive power usage.
Commany	ι, ραιτιγ	i, partiy	Power Plants are reimbursed for the
			provision of reactive power
Great Britain	N	N	
Greece	N	N	
Hungary	N	N	While not relevant to transmission, the Distribution
Ireland	N	N	While not relevant to transmission, the Distribution System Operator does charge non-domestic
lielaliu	IN IN	IN IN	customers a low power factor surcharge
			A charge in c€/Kvarh is applied to the
			distributors/Terna for reactive energy
			withdrawn from the transmission
			grid/distribution grid exceeding a certain
			threshold of active energy. The charges are:
			-Reactive energy between 50% and 75% of
			active energy: 0,86 c€/Kvarh.
			- Reactive energy over than 75% of active
Italy	N	Υ	energy: 1,1 c€/Kvarh.
1,			The difference paid/received by Terna
			increases/decreases the amount of the
			ancillary services.
			There is also a charge issued by the
			distributors and paid by the final consumer
			for reactive energy withdrawn from the
			distribution grid exceeding a certain threshold
			of active energy.
Latvia	ı Y	N	Reactive power tariffication between TSO and
			DSO is not applied in Latvia. Reactive power tariff
			exists only for consumers, in cases where phase
			factor tgφ is above 0,4: reactive power tariff for
			consuming is 4,27€/MVAr (if tgφ≥0,4). Reactive power generating to the transmission network not
			allowed.
	1	i	i ullowed.



		•	
Lithuania	Υ	N	Tariff is paid by consumers above ≥30kV except households. Tariff is 5.79 €/MVarh for consumed 1 MVarh and 11.58 €/MVarh for generated 1 MVarh.
Luxembourg	N	Y	A penalty of 11.16€/MVarh is applied in cases where the average cos phi per ½ hour is below 0.9
FYROM	N	Y	Reactive energy penalties are applied for every excessive consumption of reactive energy when it exceeded 33% of the active power. Penalties are not paid when the value of reactive power doesn't exceed 33% of Active power.
Netherlands	N	N	Cos fi has tot be between 0.8 and 1.0. Regulation doesn't apply to agreements between the TSO and customers/DSO about reactive energy. This subject is included in the connection contract.
Northern Ireland	N	N	Currently no direct charge for reactive energy
Norway	Y	N	Reactive tariffs are applied in areas where reactive load creates a problem on the system. Tariff rate is 25 NOK (=3,2 €) /kVAr (rounded off to the nearest 20 MVAr)
Poland	N	N	There are not any rates nor penalty fees for reactive energy in TSO's transmission tariff in Poland. Only DSOs in their tariffs apply additional fees (penalties) for energy taken off from medium and high voltage network, in cases where phase factor tgφ is above 0,4.
Portugal	N	Y	The reactive energy consumed outside the off- peak hours, which exceeds 40% of the active energy consumed in the same period, must be invoiced, which price is 0.0161€/kvarh.
Romania	Υ	N	The difference of the quantity between cosφ=0.92 and cosφ=0.65 An average tariff for the reactive energy is 0.0122 euro/kVArh. There are zonal differentation of tariffs.
Serbia	Υ	Y	Base tariff for reactive energy is 1.17 €/MVarh and it is paid according to the monthly metered consumption of reactive energy per site. Reactive energy penalties (equal to the double base tariff) are applied for every excessive consumption of reactive energy which corresponds to power factor below cosφ=0.95.
Slovak Republic	N	N	
Slovenia	N	Y	Cos fi < 0,95
Spain	N	Y	A charge in €/MVArh is applied to the reactive energy consumption exceeding the 33% of active energy consumption. The charges are the following: From 1 st January 2010 41, 554 €/MVArh 0.80 < cosφ<0,95 62.332 €/MVArh cosφ<0,80
Sweden	N	N	Limits set per point of connection
Switzerland	Υ	N	Reactive energy is only billed above a tolerance threshold in Mvarh. The tolerance threshold is symmetrical with regard to inductive and capacitive reactive energy, i.e. there is only one tolerance threshold. If this threshold is exceeded, the corresponding («excess» exchanged) reactive energy is billed. Within the tolerance range, nothing is billed or the tariff CHF 0/Mvarh applies.



Glossary of terms

Black-Start

The ability of a generating unit to go from a shutdown condition to an operating condition and start delivering power without assistance from the electric system.

CAPEX

Capital cost.

Cross-border congestion

Congestion produced in the transmission network between countries or TSO control areas.

Energy-related components

Components of charges that are allocated according to the energy consumed, offtaken or injected (consumption and offtaken energy can be different in case that generation is connected to the same transmission access point).

First Connection charges

Charge for the party (producer or consumer) that wants to be connected to the transmission network.

G component

Transmission tariff component applied to generation (producers).

Internal congestion

Congestion produced in transmission network within a country or TSO control area.

ITC

Inter TSO Compensation, costs or revenues for Transmission System Operators (TSOs) as a result of inducing or hosting cross-border flows of electricity.

L component

Transmission tariff component applied to load (consumers).

Locational signals

Economic signals for efficient location of generation and consumption.

Losses

In this document the term losses refers to transmission losses which are the energy losses that occur in the transmission system as a result of the system operating conditions (MW and MVAr flows, Voltage levels, system topology...). Measured losses can be different, higher or lower than the real losses due to measurement errors and even accounting mistakes.

OPEX

Operational costs.

Power-related components

Components of charges that are allocated according to contracted power and/or peak power which is consumed, offtaken or injected.

Primary Reserve

Power available in the generators which is reserved to respond to frequency changes and which have a very fast response time. Keeping these reserves creates costs that are charged to the users one way or another.

Public Service Obligation

Public Service Obligations (PSOs) are compulsory services the Regulators apply to companies in the public interest.

The transmission system operator and grid owners are subject to a number of PSOs. Examples include:



- supply security;
- o payment of subsidies for environmentally-friendly electricity; and
- research and development of environmentally-friendly production technology.

Stranded costs

Stranded costs have to do with the transition from a regulated to a more competitive market.

Seasonal/Time-of-day differentiation

Tariff rate differentiation related to season of year or time-of-day or type of day (working day/holiday).

Secondary reserve

Power available in the generators which is reserved to respond to frequency changes and which have a higher time of response than primary reserves. Keeping these reserves creates costs that are charged to the users one way or another.

System balancing

This system service which involves activating secondary and tertiary reserves, is used for correcting in real time, energy deviations from the values specified in contractual schedules of market participants.

System Services or Ancillary Services

Interconnected Operations Services identified as necessary to effect a transfer of electricity between purchasing and selling entities and which a provider of transmission services must include in an open access transmission tariff.

Tertiary reserve

Power available from generators which is reserved to respond to frequency changes which are manually activated. Keeping these reserves creates costs that are charged to the users one way or another.

Voltage Control and Reactive Power

The purpose of this system service is to maintain voltage in the power system within the allowed limits and to control flows of reactive power in the network. Voltage and reactive power control is carried out by producing reactive energy in power plants, by using compensation devices and by changing transformer transmission ratios.

Voltage levels

Voltage levels of the transmission networks vary across the Member States, in particular the lowest voltage level which is classified as transmission network varies largely. However, in all Member States the voltage levels of 220 kV and above are included as transmission network.

