

European Network of Transmission System Operators for Electricity

ENTSO-E EIC DATA EXCHANGE IMPLEMENTATION GUIDE

2021-10-21

APPROVED DOCUMENT VERSION 1.1



Copyright notice:

2 Copyright © ENTSO-E. All Rights Reserved.

- 3 This document and its whole translations may be copied and furnished to others, and derivative
- 4 works that comment on or otherwise explain it or assist in its implementation may be prepared,
- 5 copied, published and distributed, in whole or in part, without restriction of any kind, provided
- 6 that the above copyright notice and this paragraph are included on all such copies and
- 7 derivative works. However, this document itself may not be modified in any way, except for
- 8 literal and whole translation into languages other than English and under all circumstances, the
- 9 copyright notice or references to ENTSO-E may not be removed.
- 10 This document and the information contained herein is provided on an "as is" basis.
- 11 ENTSO-E DISCLAIMS ALL WARRANTIES, EXPRESS OR IMPLIED, INCLUDING BUT NOT
- 12 LIMITED TO ANY WARRANTY THAT THE USE OF THE INFORMATION HEREIN WILL NOT
- 13 INFRINGE ANY RIGHTS OR ANY IMPLIED WARRANTIES OF MERCHANTABILITY OR
- 14 FITNESS FOR A PARTICULAR PURPOSE.
- 15 This document is maintained by the ENTSO-E CIM EG. Comments or remarks are to be
- 16 provided at cim@entsoe.eu

17 NOTE CONCERNING WORDING USED IN THIS DOCUMENT

- 18 The force of the following words is modified by the requirement level of the document in which
- 19 they are used.

- SHALL: This word, or the terms "REQUIRED" or "MUST", means that the definition is an absolute requirement of the specification.
- SHALL NOT: This phrase, or the phrase "MUST NOT", means that the definition is an absolute prohibition of the specification.
- SHOULD: This word, or the adjective "RECOMMENDED", means that there may exist valid reasons in particular circumstances to ignore a particular item, but the full implications must be understood and carefully weighed before choosing a different course.
- SHOULD NOT: This phrase, or the phrase "NOT RECOMMENDED", means that there may exist valid reasons in particular circumstances when the particular behaviour is acceptable or even useful, but the full implications should be understood and the case carefully weighed before implementing any behaviour described with this label.
- MAY: This word, or the adjective "OPTIONAL", means that an item is truly optional.



32 Revision History

Version	Release	Date	Paragraph	Comments
0	0	2015-03-25		Draft release
0	1	2015-04-02		Initial release for comment of EIC group
0	2	2015-04-08		Initial release submitted to WG EDI
0	3	2015-05-06		Version updated taking into account the comments on the EIC reference manual.
1	0	2015-06-11		Updated version after the WG EDI meeting. Approved by Market Committee on 2015-06-30.
1	1	2021-09-15		Schema was moved to EIC document uml model and schema. Dependency tables were updated to state that both VAT numbers or identification codes can be used in eICCode_MarketParticipant.vATCode_Names.name. Approved by MC



33				CONTENTS	
34	Cop	oyright r	notice:		2
35	Rev	ision H	istory		3
36	СО	NTENT	S		4
37	1	Scope			6
38	2	Refere	ences		6
39		2.1	Normativ	ve references	6
40		2.2	Other re	ferences	6
41	3	Terms	and definit	tions	6
42	4	The E	IC Process		7
43		4.1	Overall b	ousiness context	7
44		4.2	Use cas	es	8
45		4.3	Workflow	v overview	9
46		4.4		nt exchange processes	
47			4.4.1	General overview	
48		4.5		nts overview	
49			4.5.1	General rules	
50 51			4.5.2 4.5.3	Rules for the request about an EIC code	
51 52		4.6		rketDocument	
53		4.0	4.6.1	EIC MarketDocument constraints	
54			4.6.2	Dependencies governing the EICCode_MarketDocument for	1 1
55				EIC code request or EIC code information	14
56 57			4.6.3	Dependencies governing the EICCode_MarketDocument for EIC code publication	17
58	5	Additio	onal inform	ation on the EIC coding scheme	20
59		5.1		ΓSO-E check character algorithm	
60		5.2		rgy identification code	
61		5.3		ion of the check character	
62				Step 1	
63			5.3.2	Step 2	
64			5.3.3	Step 3	
65 66			5.3.4 5.3.5	Step 4Step 5	
67			5.3.6	Step 6	
68			5.3.7	Strengths	
69		5.4		ne EIC parent	
70		5.5		he EIC responsible party	
71					
72	Lis	t of figu	ıres		
73	•			xchange use case diagram	
74	_			xchange workflow diagram	
75	_			xchange sequence diagram	
76	Fig	ure 4 - E	EIC parent	use	22
77	Fia	ure 5 - E	EIC respons	sible party use	23

- Page 4 of 23 -



79		
80	List of tables	
81	Table 1 - Role labels and descriptions	8
82	Table 2 - Constraints on the attributes	11
83	Table 3 - Dependency table for the attributes of the document	14
84	Table 4 - Dependency table for the attributes of the document	17
85		
86		



Scope 87 1

- 88 The objective of this implementation guide is to describe the way to exchange information
- related to the energy identification coding scheme (EIC), either between an EIC participant and 89
- a local issuing office (LIO), between LIO and the central issuing office (CIO) or for publication. 90
- 91 The implementation guide is one of the building blocks for using UML (Unified Modelling
- Language) based techniques in defining processes and documents for interchange between the 92
- involved actors. 93

94

95

96

2 References

2.1 **Normative references**

- 97 The following documents, in whole or in part, are normatively referenced in this document and
- 98 are indispensable for its application. For dated references, only the edition cited applies. For
- 99 undated references, the latest edition of the referenced document (including any amendments)
- 100 applies.
- 101 IEC 62325-301:2018, Framework for energy market communications - Part 301: Common information model (CIM) extensions for markets; 102
- 103 IEC 62325-351:2016, Framework for energy market communications - Part 351: CIM 104 European market model exchange profile;
- 105 IEC 62325-450:2013, Framework for energy market communications - Part 450: Profile and context modelling rules; 106
- 107 IEC 62325-451-1:2017, Framework for energy market communications - Part 451-1: Acknowledgement business process and contextual model for CIM European market; 108

2.2 Other references 109

- The Harmonised Electricity Market Role Model;
- 111 EIC document UML model and schema

112

113

110

Terms and definitions 3

- Central Issuing Office (CIO): The CIO is currently under the direct responsibility of ENTSO-E. 114
- 115 It ensures the management of the central registry and the acceptance of LIOs.
- 116 EIC participant: It means a physical or legal entity which is allocated one or several EIC code(s)
- 117 by an authorised LIO. The quality of "EIC Participant" applies as soon as an entity applies to
- be allocated an EIC code 118
- 119 Local Issuing Office (LIO): Each country, which directly or indirectly is a part of the European
- 120 energy network, can have one or more LIO for issuing EIC codes. In addition, an energy
- 121 association, (such as ENTSO-E, EFET, BDEW, DVGW, etc.) can also become a LIO. The LIO
- 122 shall manage the EIC codes it allocates and maintains a local registry.



4 The EIC Process

123

136

124 4.1 Overall business context

- 125 The energy identification code (EIC) is used to enable information interchange between parties
- 126 for the electricity or gas energy market in Europe. It ensures a unique identification for all
- objects related to the European markets for electricity and gas.
- 128 The EIC enables the identification of companies, areas, domains, metering points, accounting
- 129 points, as well as assets (interconnections, lines, transformers, substations, LNG plants,
- 130 generating units, etc.).
- 131 An EIC participant has to request the creation of an EIC code through a LIO.
- 132 The LIO manages its own registry containing all the EIC codes it has issued.
- 133 The CIO manages the central registry; this registry is a merge of all the international EIC codes
- 134 (see EIC reference manual).
- 135 This document deals with the information exchanged between all these parties for this process.



137 4.2 **Use cases**

138

139140

141

142

143

145

146

147

148

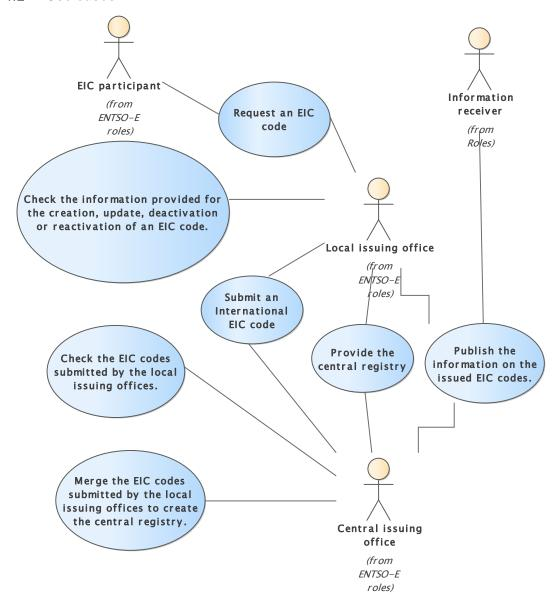


Figure 1 - EIC data exchange use case diagram

Table 1 gives a list of roles involved in the EIC business process.

Table 1 - Role labels and descriptions

i able i	Table 1 - Role labels and descriptions			
Role Label	Role Description			
EIC participant	A physical or legal entity that applies for the allocation of an EIC code;			
Local Issuing Office operator (LIO)	An entity managing the EIC codes that it has issued			
Central Issuing Office operator (CIO)	An entity managing the central registry of EIC codes			

- 144 The use case for the EIC business process implies the following steps:
 - The first step covers the submission by an EIC Participant to a LIO of a form to request one of the following actions:
 - o the creation of an EIC code;
 - o the update of information of an EIC code;

- Page 8 of 23 -



- 149 the deactivation of an EIC code; 150
 - the reactivation of an EIC code.
 - The second step concerns the checks carried out by the LIO to assess the EIC code request. If the request is considered as valid, the LIO will process the request and update the local registry accordingly.
 - The third step is related to the International EIC code (see EIC reference manual) process, in such a case the EIC code is submitted to the CIO.
 - The fourth step concerns the checks carried out by the CIO to assess the International EIC code.
 - The fifth step is the validation of the request. If the request is valid, the CIO will update the central registry accordingly.
 - The sixth step is the CIO delivering the updated central registry to all concerned parties (LIOs).
 - The seventh step is the publication of EIC code information on web sites (CIO and LIOs), either local registry information (LIO) or central registry information (CIO). This information is available to the EIC Participant and to any party interested in getting information about an EIC code.

4.3 Workflow overview

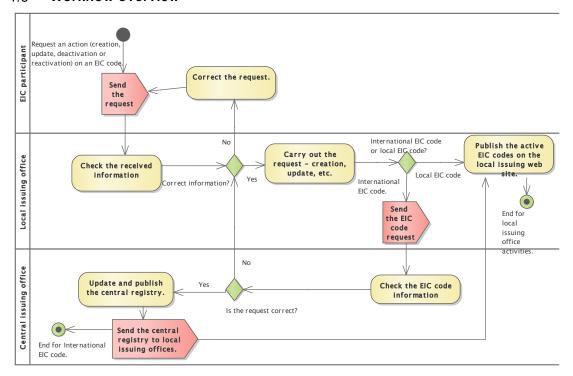


Figure 2 - EIC data exchange workflow diagram

168 169

151

152

153 154

155 156

157

158

159

160 161

162

163

164

4.4 Document exchange processes

172 4.4.1 General overview

173 Next figure shows a general sequence diagram of the EIC data exchange processes.

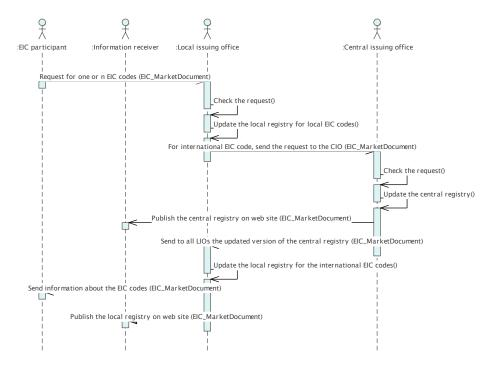


Figure 3 - EIC data exchange sequence diagram

175 176

177

178

179 180

181

182

183

184

185 186

187 188

189

190

191 192

193

194

195

196

197 198

174

4.5 **Documents overview**

The document exchange of the EIC business process described in the previous chapter require sending and receiving various ESMP documents. For information exchange the following EDI documents based on the given schema versions are used:

- Acknowledgement_MarketDocument v8.1 based on IEC 62325-451-1:2017 Ed2;
- EIC MarketDocument v1.1

4.5.1 General rules

For each electronic data interchange defined in this document, an acknowledgement document, as defined in IEC 62325-451-1, should be generated either accepting the whole received document or rejecting it completely; the only exception is for the information sent either to the role "information receiver" or "EIC participant" that is creating its EIC type X code, in such case no acknowledgement is expected.

4.5.2 Rules for the request about an EIC code

The following rules applied whatever is the type of EIC code:

- a) Creation request: all the mandatory attributes listed in the dependency table are to be provided. The EIC code is provided by the LIO; thus it is only in the creation request for an international EIC code issued by the LIO to the CIO that the EIC code is provided in the document.
- b) Update request: an update request replaces the existing EIC code information (specific checks are carried out as per the EIC reference manual which concerns the VAT number, identification code and/or the ACER code); the EIC code is to be provided as well as all of the mandatory information.

204

205

206

207

208

209

210

211212

213

214

217

219

220



- c) Deactivation request: a deactivation request shall contain all the information about the EIC code (in particular the information about the contact person) to assess the validity of the request. The CIO shall set a deactivation date to indicate when the deactivation will be carried out.
 - d) Reactivation request: a reactivation request shall contain all the information as per an update request.
 - e) As concerns the exchange of the central registry, all information available in the central registry is provided by the CIO to the LIOs.
 - f) As concerns the feedback to an EIC participant about its request, all the information available in the local registry related to the EIC code object of the request is to be provided.
 - g) As concerns, the publication process, i.e. from the CIO to the role "information receiver" or from the LIO to the role "information receiver", only a limited set of information is provided. These are detailed in the corresponding dependency table.

4.5.3 Rules for specific characters

215 It is recommended not to use the characters &, #, ", < and > in all attributes values, e.g. the full 216 name of an EIC code.

4.6 EIC_MarketDocument

218 Next table provides the constraints on the attributes of the EIC_MarketDocument.

4.6.1 EIC_MarketDocument constraints

Table 2 - Constraints on the attributes

Class	Attribute name	Constraint
EIC_	mRID	The unique identification of the document.
MarketDocument		Mandatory.
	revisionNumber	A number within the range of 1 to 99 without heading zero.
		Mandatory.
	type	B03: EIC code request
		B04: EIC code information (central registry exchange or information to an EIC participant)
		B05: EIC code publication (web site publication of a limited set of information)
		Mandatory
	sender_MarketParticipant.mRID	The identification of the sender of the document.
		Mandatory except when the document concerned the creation of the EIC participant type X EIC code.



Class	Attribute name	Constraint
	sender_MarketParticipant.marketRole.type	The identification of the role played by the sender of the document.
		Mandatory
		A42: EIC participant
		A40: LIO
		A41: CIO
	receiver_MarketParticipant.mRID	The identification of the recipient of the document.
		Mandatory except when the document concerned the creation of an EIC code for a party that does not have an EIC code.
	receiver_MarketParticipant.marketRole.type	The identification of the role played by a market player.
		Mandatory
		A42: EIC participant
		A40: LIO
		A41: CIO
		A33: Information receiver
	createdDateTime	The date and time of the creation of the document as per ISO 8601 in UTC time, i.e. YYYY-MM-DDTHH:MM:SSZ
		Mandatory.
EICCode_	mRID	16 characters
MarketDocument	status	A14: Creation of an EIC code.
		A15: Update of the information related to an EIC code.
		A16: Deactivation of an EIC code.
		A17: Reactivation of an EIC code.
		These codes are defined in the ActionStatus type list.
	docStatus	A05: active EIC code.
		A03: Inactive EIC code.
		These codes are defined in the ActionStatus type list



Class	Attribute name	Constraint
	attributeInstanceComponent.attribute	When not provided, the default value is "Local".
		Local: Local EIC code
		International: International EIC code
	long_Names.name	Maximum 70 characters
	display_Names.name	Maximum 16 characters
	lastRequest_DateAndOrTime.date	Date, i.e. YYYY-MM-DD
	deactivationRequested_DateAndOrTime.date	Date, i.e. YYYY-MM-DD
	eICContact_MarketParticipant.name	Maximum 70 characters
	eICContact_MarketParticipant.phone1	Maximum 15 characters
	elCContact_MarketParticipant.electronicAddress	Maximum 70 characters
	eICCode_MarketParticipant.streetAddress	StreetDetail.adressGeneral maximum 70 characters
		StreetDetail.adressGeneral2 maximum 70 characters
		StreetDetail.adressGeneral3 maximum 70 characters
		TownDetail name maximum 35 characters
		TownDetail country 2 characters ISO 3166-1 alpha-2
		postalCode maximum10 characters
	eICCode_MarketParticipant.aCERCode_Names.name	12 characters
	eICCode_MarketParticipant.vATCode_Names.name	VAT number or unique identification code
		Maximum 25 characters
	elCParent_MarketDocument.mRID	16 characters
	elCResponsible_MarketParticipant.mRID	16 characters
	description	Maximum 700 characters
	Function_Names.name	Maximum 70 characters

223224

225

226



4.6.2 Dependencies governing the EICCode_MarketDocument for EIC code request or EIC code information

Next table provides the dependency table for the different types of EIC code when used for EIC code request (document type B03) or EIC code information (document type B04).

Table 3 - Dependency table for the attributes of the document

	Table 3 - Dependency table for the attribute	s of the docume	nt
mult.	Attribute name	EIC type X EIC type Y	
			EIC type Z
			EIC type T
			EIC type W
			EIC type A
			EIC type V
[01]	mRID	The EIC code	
		Mandatory, except of is related to the code	
[01]	status	The action requeste e.g. creation of an deactivation, reacti	EIC code, update,
		Mandatory when the document is sent from the EIC participant to the LIO or from the LIO to the CIO.	
		Not used in the other cases.	
[01]	docStatus	The status of the EIC code, i.e. active or inactive.	
		Mandatory when the document is sent from the CIO to the LIOs (central registry) or from the LIO to the EIC participant (return on the result of the request).	
		Not used in the other	er cases.
[01]	attributeInstanceComponent.attribute	The type of EIC code, i.e. local EIC code or international EIC code.	
		By default, the EIC code is considered as "local".	
		The EIC participant shall provide the value of this attribute when requesting a creation or an update.	
[11]	long_Names.name	The full name associated to the EIC code.	
		Mandatory.	
[11]	display_Names.name	The display name or short name to be used on displays.	
		Mandatory.	



		F10.4 "	F10 / 1/
mult.	Attribute name	EIC type X	EIC type Y
			EIC type Z
			EIC type T
			EIC type W
			EIC type A
			EIC type V
[11]	lastRequest_DateAndOrTime.date	Date of the request	
		Mandatory.	
[01]	deactivationRequested_DateAndOrTime.date	Date when the de carried out.	eactivation will be
		Mandatory when the document is issued by the CIO after a request for deactivation of an international EIC code (the CIO set the deactivation date) or when the document is issued by the LIO for a local EIC code (the LIO set the deactivation date for its local EIC code).	
		Not used in the oth	er cases.
[01]	elCContact_MarketParticipant.name	The name of the contact person for the EIC code.	
		Mandatory for LIOs.	
		Not used for CIO.	
[01]	elCContact_MarketParticipant.phone1	Phone number.	
		The information about the contact person for the EIC code.	
		Mandatory for LIOs.	
		Not used for CIO.	
[01]	elCContact_MarketParticipant.electronicAddress	Electronic address.	
		The information a person for the EIC	
		Mandatory for LIOs.	
		Not used for CIO.	
	1	1	



mult.	Attribute name	EIC type X	EIC type Y
			EIC type Z
			EIC type T
			EIC type W
			EIC type A
			EIC type V
[01]	elCCode_MarketParticipant.streetAddress	Street address.	Optional.
		The elements streetDetail, postalCode and townDetail are to be provided in particular the country for publication Mandatory for LIOs.	
		Not used for CIO.	
[01]	elCCode_MarketParticipant.aCERCode_Names.name	The ACER code associated to the EIC code of the market participant.	Not used.
		Mandatory if the EIC participant is reporting in the framework of REMIT.	
		Not used in the other case.	
[01]	elCCode_MarketParticipant.vATCode_Names.name	The VAT number or unique identification code associated with the EIC code of the market participant.	Not used
		Mandatory if available.	
[01]	elCParent_MarketDocument.mRID	The EIC code of t participant, area, etc.) of the EIC cod	resource object,
		Optional.	

228

229230

231

232



mult.	Attribute name	EIC type X	EIC type Y
			EIC type Z
			EIC type T
			EIC type W
			EIC type A
			EIC type V
[01]	elCResponsible_MarketParticipant.mRID	Not used.	The party responsible of the object identified by the EIC code (mRID attribute). Mandatory for the EIC code of type V. Optional for the EIC Y, Z, T, W or A codes See chapter 5.5
[01]	description	The description of the land of	the EIC code.
[0*]	Function_Names.name	The function(s) of t	he FIC code
[0]	T ditation_Names.name		
		published on the E	SO-E function list IC web site.

4.6.3 Dependencies governing the EICCode_MarketDocument for EIC code publication

Next table provides the dependency table for the different types of EIC code when used for EIC code publication (document type B05) on a web site.

Table 4 - Dependency table for the attributes of the document

mult.	Attribute name	EIC type X	EIC type Y
			EIC type Z
			EIC type T
			EIC type W
			EIC type A
			EIC type V
[01]	mRID	The EIC code.	l
		Mandatory.	
[01]	status	Not used.	



	T	T	
mult.	Attribute name	EIC type X	EIC type Y
			EIC type Z
			EIC type T
			EIC type W
			EIC type A
			EIC type V
[01]	docStatus	The status of the E or inactive.	IC code, i.e. active
		Mandatory.	
[01]	attributeInstanceComponent.attribute	The type of EIC c	ode, i.e. local EIC al EIC code
[11]	long_Names.name	The full name ass code.	ociated to the EIC
		Mandatory	
[11]	display_Names.name	The display name of used on displays.	or short name to be
		Mandatory.	
[11]	lastRequest_DateAndOrTime.date	Date of the request	ì.
		Mandatory.	
[01]	deactivationRequested_DateAndOrTime.date	Date when the decarried out.	eactivation will be
		Optional.	
[01]	eICContact_MarketParticipant.name	Not used.	
[01]	elCContact_MarketParticipant.phone1	Not used.	
[01]	elCContact_MarketParticipant.electronicAddress	Not used.	
[01]	eICCode_MarketParticipant.streetAddress	At least the attribute "country" shall be published.	Optional, depending upon specific requirements.
[01]	eICCode_MarketParticipant.aCERCode_Names.name	The ACER code associated to the EIC code of the market participant.	Not used.
		Optional, to be used when the EIC participant is reporting in the framework of REMIT.	
		Not used in the other case.	



		F10.4 "	F10.4 "
mult.	Attribute name	EIC type X	EIC type Y
			EIC type Z
			EIC type T
			EIC type W
			EIC type A
			EIC type V
[01]	elCCode_MarketParticipant.vATCode_Names.name	The VAT code or unique identification code associated with the EIC code of the market participant. Mandatory if available.	Not used.
[01]	elCParent_MarketDocument.mRID		the parent (market esource object, etc.) se chapter 5.4).
[01]	eICResponsible_MarketParticipant.mRID	Not used.	The party responsible of the object identified by the EIC code (mRID attribute). Mandatory for the EIC code of type V. Optional for the EIC Y, Z, T, W or A codes See chapter 5.5
[01]	description	The description of	the EIC code.
[0*]	Function_Names.name	The function(s) of t	he EIC code.



234 5 Additional information on the EIC coding scheme

235 5.1 The ENTSO-E check character algorithm

- The ENTSO-E algorithm verifies the validity of the EIC code. The EIC code is encoded with a "check character".
- 238 A check character is a character added to the end of the code that validates the authenticity of
- 239 the code. A simple algorithm is applied to the other digits or letters of the code which yields the
- 240 check character. By running the algorithm and comparing the check character, one could assess
- with the check character encoded in the EIC code, if the EIC code is correct or erroneous.
- 242 The algorithm deriving from this document may only be used for the purpose of checking the
- validity of an allocated EIC code, unless used by an authorised LIO when allocating EIC codes.
- 244 Any other use of the ENTSO-E algorithm is expressly prohibited.

245 5.2 The energy identification code

- The EIC code is based on fixed length alphanumeric codes. The codes provide information
- about the LIO as well as information of what kind of object is identified.
- 248 EIC codes are based on a 16-character alphanumeric code. The last character of the coding
- scheme is the check character that is calculated from the other characters using the ENTSO-E
- 250 algorithm.
- An example of an area is 11Y123456789012T. The last character of each of this EIC code (i.e.
- 252 T) is the check character of the EIC code.

253 5.3 Calculation of the check character

254 **5.3.1 Step 1**

255 The first 15 characters of the code are individualised as follows

1	1	Χ	R	W	Е	N	Е	Т	1	2	3	4	5	-

257 **5.3.2** Step 2

256

258

259

260

Where alphabetic characters are present, they are replaced by a numeric value as extracted from the following table:

CODE	0	1	2	3	4	5	6	7	8	9
VALUE	0	1	2	3	4	5	6	7	8	9

CODE	Α	В	С	D	Е	F	G	Н	I	J	K	L	М	N	0	Р	Q
VALUE	10	11	12	13	14	15	16	17	18	19	20	21	22	23	24	25	26

CODE	R	S	Т	U	V	W	Х	Υ	Z	-
VALUE	27	28	29	30	31	32	33	34	35	36

262



as follows:

264

268

271

1	1	33	27	32	14	23	14	29	1	2	3	4	5	36	
ļ	l	ļ i	l		l i	ļ i		l i	ļ i	1	ļ i		1	ļ i	

265 5.3.3 Step 3

Then, the positions are again weighted, beginning with the greatest value to the left and ending with the lower at the far right.

1	1	33	27	32	14	23	14	29	1	2	3	4	5	36
16	15	14	13	12	11	10	9	8	7	6	5	4	3	2

269 5.3.4 Step 4

270 Each digit is multiplied by its position weight

16	15	462	351	384	154	230	126	232	7	12	15	16	15	72

272 5.3.5 Step 5

16 15 462 351 384 154 230 126 232 7 12 15 16 15		16	15	462	351	384	154	230	126	232	7	12	15	16	15	72	-
---	--	----	----	-----	-----	-----	-----	-----	-----	-----	---	----	----	----	----	----	---

273 The products are then summed to give a total value: 2107

274 5.3.6 Step 6

Apply a modulo 37 (which corresponds to the total number of characters available) to the value 276 2107 with the formula (36 – MOD ((2107-1), 37)).

The result is **2** that, since it is inferior to 10, the check character for the EIC code is the same.

278 Had it been superior to 9 it would have to be converted to a letter using the same mechanism

as in Step 2. Thus the EIC code is: 11XRWENET12345-2.

280 If the check character generated is the "-" character (result of the calculation equal to 36), one of the characters in the proposed EIC code shall be changed in order to obtain a result which does not give a value of 36.

283 **5.3.7 Strengths**

Like any consecutive weighting system, this scheme detects 100% of all single digit errors and all transposition errors. Thus the system would detect that the EIC code 10Z317973010277Q

286 was incorrect.

The proposed algorithm is very beneficial insofar as it enables the use of the alphabet that significantly expands the potential limit of numbers available for use.

289 5.4 Use of the EIC parent

The EIC parent allows an issuing office to define a hierarchy of parties, units or areas. Placing

the EIC code of the parent entity in the field "EIC parent" of the child entity is a necessary step

292 to create the parent-child relationship between the two EIC codes. Refer to Figure 4 for an

293 example of its use.

294 EIC Parents define a relationship between two EIC codes of the same type (e.g. a company

295 with its subsidiary, a production unit with its generating unit, an area with a subarea, etc.).





Figure 4 - EIC parent use

5.5 Use of the EIC responsible party

297

298299

300

301

302

303

304

305

306

307

In the case where domains, such as balance groups or balance areas, are defined it is useful to provide the identification of the party responsible for its management.

The EIC Responsible party defines a relationship between an object and an X code, e.g. a production unit and its owner, an area and its owner etc. The EIC responsible party is not to be used between two EIC codes of type X.

In order to identify the party responsible for a domain for example, it is sufficient to enter the EIC Party type X code in the EIC responsible party field. Figure below shows an example of its use.

309

310

311

312

313 314



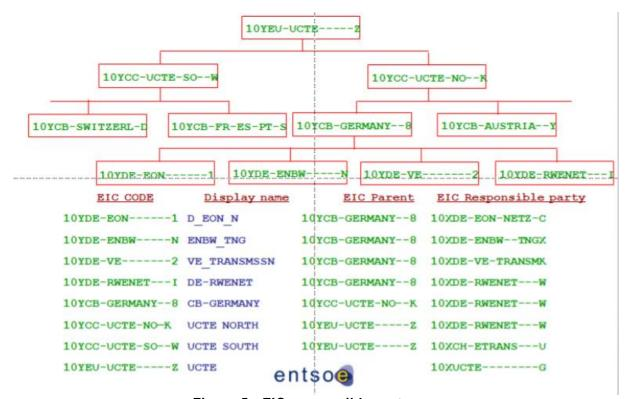


Figure 5 - EIC responsible party use

In the case of Location ("V") codes it is required to enter the identification of the organisation that is responsible for the location in the EIC responsible party field. Figure below shows an example of its use.



Figure 6 - EIC responsible party for locations